



The Objective

Photovoltaic Stormwater Management Research and Testing (PV-SMaRT)

Megan Day 303-275-3261 Megan.day@nrel.gov



"PV-SMaRT" seeks to reduce balance of system soft costs associated with stormwater infrastructure requirements and improve water quality by developing and disseminating research-based, solar-specific resources for estimating stormwater runoff and best practices for stormwater management and water quality at ground-mounted PV facilities.

What constitutes "pollinator-friendly" in the context of a solar array?

33



Pollinator-Friendly Solar

Incremental <> Meaningful

Solar site vegetation that helps bees and beneficial insects

35


Flexible Standard, Vetted by Expert Entomologists

- · Percent wildflowers
- · Percent native species
- Diversity of species
- # seasons flowering
- · Nearby assets
- Signage?
- Managemet plan?
- Insecticide risk

So	Form for Proje	or Habitat Assessment	/
		ments to meet pollinator/wildlife)
WSR	habitat cert		
, 11 J K			
	EGETATION COVER TO BE	6. SITE PLANNING AND MANAGEMENT	
DOMINATED BY WILDFLOWERS		Detailed establishment and	+15 points
31-45 %	+5 points	management plan developed	
46-60 %	+10 points	(see example plan) with fundings	
G1+ %	+15 points	contract to implement	
Total p	oirts	Signage legible at forty or more	+S points
ote: Projects may have "array" mix	er and diverse border mis	feet stating polinator friendly	
orb dominance should be overaged		solar habitat (at least 1 every 20)	51
omisance should be calculated from		rotal points	
reds vs. grass sends (from all seed)		7. SEED MIXES	
		Moss are composed of at least	+5 points
2. PLANNED % OF SITE DOMINATI	D BY NATIVE SPECIES	40 seeds per square foot	
2650%		All seed genetic origin within 17:	
☐ 51.75%.	+5 points	miles of site (pg.7-8 of Guidance	
	+10 points	At least 2% milkweed cover to	+10 points
76-100%	+15 points	be established from seed/plants	
Total p	oints	Total point	3
3. PLANNED COVER DIVERSITY (#			
numbers from upland and wetlan	d mixes can be combined		-40 points
10-19 species	+S points	use or pre-planting seed/plant	
20-25 species	+10 points	treatment (excluding buildings/	
26 or more species	+15 points	electrical boxes, etc.)	
Total p	oints.	Communication/registration	+10 points
Exclude invasives from species to	otob.	with local chemical applicators	
4. PLANNED SEASONS WITH AT LI	EAST 3 BLOOMING	about need to prevent drift from adjacent areas. Total points	
SPECIES PRESENT (check/add all I	that apply)	adjacent areas. Total points	
Spring (April-May)	+5 points	Grand Total	
Summer (June-August)	+5 points	Grand Total	
Fall (September-October)	+5 points		
		Provides Exceptional Habitat	>85
Total p		Meets Pollinator Standards	70-84
See BASA Publicator Toolbox about		Project Name:	
S. AVAILABLE HABITAT COMPONE		Vegetation Consultant:	
.25 MILES (check/add all that app		Project County:	
□ Native bunch grasses for ner		Project Size:	
Native trees/shrubs for nest		Projected Seeding Date: -	
Clean, perennial water soun		Send completed forms, project plans, se	
Created nesting feature/s	+2 points	any communication with pesticide uppl	cotors to
(bee blocks, etc.) Total p		dan.show@state.mn.us	
Vote: Measurements of percent "co	over" should be based on	"absolute cover" defined as the percent of	f the ground
surface that is covered by a writical	projection of foliage us vi	rewed from above. To measure cover diver	sity it is

Public Policy: State & County

- Pollinator-Friendly Solar standards MN, MD, VA, NC, SC, VT, NY, SC, IL, IN, MI, MO, OH
- Pollinator-friendly=conditional approval rather than blanket denial
- Michigan opened 3 million acres of agricultural reserve land only to pollinator-friendly solar projects
- Massachusetts SMART program adder (\$) for pollinator-friendly sites



37

pv magazine

Solar-powered pollinators for less than a penny a watt

Ernst Pollinator and Prairie Restorations offer the services, as required by various state scorecards for solar siting, to bring your solar site up to the "pollinator standard", while also saving money on operations and maintenance over the long term.

APRIL 5, 2019 JOHN WEAVER

SS MARKETS POLICY PRODUCTS UNITED STATES



Prairie Restorations - SoCore

Potential Benefit: slow PV loss/degradation in a warming world

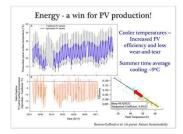
PV efficiency degrades by an average of 0.6% for every 1°C increase in temperature above 25°C (77 F).



Known:
Bare ground/gravel
-> Heat island



?? NREL is studying



Known: Tomatoes under panels -> 9°C cooling

39

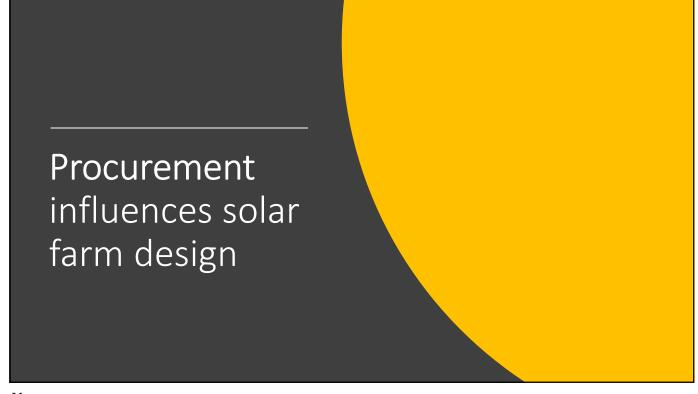
Benefits / Questions / Issues

Benefits

- Community support
- Soil benefits
- Permit approval
- Reduced mower/solar contact
- Reduced grading/stormwater
- Resilient landscaping
- Brand / enhanced reputation
- Reduced litigation risk
- Solar energy performance
- Reduced frost heave risk
- · Benefit adjacent crops

Questions

- Burn/fire risk
- OSHA (bee stings, etc)
- Endangered species act
- Seed supply
- Unfamiliarity / training



Benefit: <u>Corporations want</u> <u>pollinator-friendly solar</u>

Organic Valley launches community solar partnership to be 100 percent renewably powered by 2019

ORGANIC VALLEY.

Farmer-owned cooperative will become the largest food company in the world to source all its electricity from renewable resources within the decade.



Electric
utilities get
pollinatorfriendly solar
when they ask
for it.



BRIEF

In bid to help bees, Xcel to require vegetation disclosure in solar RFPs





(Credit: Engie Distributed Solar)

