## 9.15

# The Geochemistry of Pesticides

### J.E. Barbash

US Geological Survey, Tacoma, WA, USA

NOMENOLATURE	1
NOMENCLATURE	1
9.15.1 INTRODUCTION	2 2 2 3
9.15.1.1 Previous Reviews of Pesticide Geochemistry	2
9.15.1.2 Scope of This Review	2
9.15.1.3 Biological Effects of Pesticide Compounds	
9.15.1.4 Variations in Pesticide Use over Time and Space	4
9.15.1.5 Environmental Distributions in Relation to Use	4
9.15.1.6 Overview of Persistence in the Hydrologic System	5
9.15.2 PARTITIONING AMONG ENVIRONMENTAL MATRICES	7
9.15.2.1 Partitioning between Soils, Sediments, and Natural Waters	8
9.15.2.2 Partitioning between Aquatic Biota and Natural Waters	9
9.15.2.3 Partitioning between the Earth's Surface and the Atmosphere	10
9.15.2.3.1 Movement between air and natural waters	11
9.15.2.3.2 Movement between air, soil, and plant surfaces	12
9.15.3 TRANSFORMATIONS	12
9.15.3.1 Photochemical Transformations	13
9.15.3.2 Neutral Reactions	14
9.15.3.3 Electron-Transfer Reactions	17
9.15.3.4 Governing Factors	19
9.15.3.4.1 Reactant concentrations	19
9.15.3.4.2 Structure and properties of the pesticide substrate	20
9.15.3.4.3 Structure and properties of other reactants	23
9.15.3.4.4 Physical factors	25
9.15.3.4.5 Geochemical environment	27
9.15.3.5 Effects of Transformations on Environmental Transport and Fate	32
9.15.4 THE FUTURE	33
ACKNOWLEDGMENTS	33
REFERENCES	34

NOMEN	CLATURE	$E_{\rm a}$ $f_{ m oc}$	activation energy (energy mol <sup>-1</sup> ) mass fraction of organic carbon in
1/n	Freundlich exponent (dimension-	Joc	soil (m m <sup>-1</sup> )
	less)	H	Henry's law constant (various forms)
A	Arrhenius preexponential factor	k	rate constant for the rate-limiting
	(same units as $k$ )		step of a chemical reaction (units
$C_{ m aq}$	concentration of solute dissolved in		depend on reaction order)
_	water $(m v^{-1})$	$K_{ m f}$	Freundlich partition coefficient
$C_{ m oc}$	amount of solute sorbed to soil		$(v m^{-1})$
	organic carbon (m m <sup>-1</sup> )	$K_{\rm oc}$	soil organic carbon-water partition
$C_{\alpha}$	carbon atom representing the site of		coefficient (v m <sup>-1</sup> )
	a particular reaction on a molecule	$K_{\mathrm{ow}}$	octanol-water partition coefficient
	(the "alpha carbon")		(dimensionless)
$C_{eta}$	carbon atom (the "beta carbon")	$K_{p}$	soil-water partition coefficient
	immediately adjacent to $C_{\alpha}$		$(v m^{-1})$

 $K_{SA}$  soil—air partition coefficient (form depends upon units for H)

pK<sub>a</sub> the negative log of the equilibrium constant for the interconversion between a Brønsted acid and its conjugate base (dimensionless)

R universal gas constant (form depends on units for  $E_a$ )

S<sub>N</sub>2 bimolecular nucleophilic substitution reaction

T temperature

 $T_{\rm max}$  temperature above which substrate decomposition or enzyme inactivation occurs

 $T_{\min}$  temperature below which biological functions are inhibited

 $T_{\text{opt}}$  temperature of maximum biotransformation rate

 $\mu_{\text{max}}$  maximum rate of biotransformation  $(\text{m v}^{-1} \text{ t}^{-1})$ 

#### 9.15.1 INTRODUCTION

The mid-1970s marked a major turning point in human history, for it was at that moment that the ability of the Earth's ecosystems to absorb most of the biological impacts of human activities appears to have been exceeded by the magnitude of those impacts. This conclusion is based partly upon estimates of the rate of carbon dioxide emission during the combustion of fossil fuels, relative to the rate of its uptake by terrestrial ecosystems (Loh, 2002). A very different threshold, however, had already been crossed several decades earlier with the birth of the modern chemical industry, which produced novel substances for which no such natural assimilative capacity existed. Among these new chemical compounds, none has posed a greater challenge to the planet's ecosystems than synthetic pesticides, compounds that have been intentionally released into the hydrologic system in vast quantitiesseveral hundred million pounds of active ingredient (a.i.) per year in the United States alone (Donaldson et al., 2002)—for many decades. To gauge the extent to which we are currently able to assess the environmental implications of this new development in the Earth's history, this chapter presents an overview of current understanding regarding the sources, transport, fate, and biological effects of pesticides, their transformation products, and selected adjuvants in the hydrologic system. (Adjuvants are the so-called inert ingrediincluded in commercial pesticide formulations to enhance the effectiveness of the active ingredients.)

## 9.15.1.1 Previous Reviews of Pesticide Geochemistry

Pesticides have been in widespread use since the Second World War, and their environmental effects have been of concern for at least four decades (Carson, 1962). As a result, numerous reviews have been published summarizing the results from field and laboratory studies of their distribution, transport, fate, and biological effects in the hydrologic system. The principal features of many of these reviews have been summarized elsewhere for the atmosphere (Majewski and Capel, 1995), vadose zone and groundwater (Barbash and Resek, 1996), surface waters (Larson et al., 1997), stream sediments and aquatic biota (Nowell et al., 1999). Other compilations of existing information on these topics have focused either on particular pesticide classes (e.g., Erickson and Lee, 1989; Weber, 1990; Stamper and Tuovinen, 1998; Laskowski, 2002; Pehkonen and Zhang, 2002; Gunasekara, 2005), or on individual pesticides (e.g., Moye and Miles, 1988; Huber and Otto, 1994). Information on the biological effects of pesticides on both target and nontarget organisms has been extensively reviewed (e.g., Matsumura, 1985; Murphy, 1986; Smith, 1987; Stinson and Bromley, 1991; Howell et al., 1996; Kamrin, 1997; Kegley et al., 1999; Solomon et al., 2000). Valuable overviews of environmental organic chemistry are also available (e.g., Capel, 1993; Schwarzenbach et al., 1993).

#### 9.15.1.2 Scope of This Review

This chapter focuses on the sources, transport, fate, and biological effects of synthetic organic pesticides, their transformation products, and volatile pesticide adjuvantscollectively referred to herein as "pesticide compounds"—in the hydrologic system. Although there are thousands of substances that are currently registered for use as pesticide adjuvants in the United States (USEPA, 2002), discussion of these chemicals will be limited to those that are volatile organic compounds because they are the adjuvant group whose geochemical behavior has been most thoroughly documented. (Volatile organic compounds are commonly used as solvents in commercial pesticide formulations (e.g., Wang et al., 1995).) Most of the pesticide compounds examined in this chapter are registered for use in the United States. Similarly, discussion of the use of these compounds focuses primarily on their applications within the United States. For space considerations, pesticides that are wholly inorganic (e.g., chlorine, sulfur, chromated copper Introduction 3

arsenate, and copper oxychloride), or contain metals (e.g., tributyltin) or metalloids (e.g., arsenicals) are not discussed in detail. Topics for which comprehensive, up-to-date reviews have already been published will receive less attention than those for which fewer reviews are available. Consequently, greater emphasis will be placed on the factors that influence the rates and mechanisms of transformation of pesticide compounds than on the biological effects of these substances, their patterns of use and occurrence, or their partitioning among environmental media.

## 9.15.1.3 Biological Effects of Pesticide Compounds

All pesticides are designed to kill or otherwise control specific animals or plants, so a great deal is known about the acute biological effects of these chemicals on their target organisms. Insecticides (including most fumigants) act as either physical poisons, protoplasmic poisons, stomach poisons, metabolic inhibitors, neurotoxins, or hormone mimics (Matsumura, 1985). Herbicides control or kill plants through a variety of mechanisms, including the inhibition of biological processes such as photosynthesis, mitosis, cell division, enzyme function, root growth, or leaf formation; interference with the synthesis of pigments, proteins or DNA; destruction of cell membranes; or the promotion of uncontrolled growth (William et al., 1995). Fungicides act as metabolic inhibitors (Matheron, 2001). Most rodenticides are either anticoagulants, stomach poisons, or neurotoxins (Meister, 2000). Because most pesticides are poisons, considerable knowledge has also developed regarding the acute effects of these compounds on humans (e.g., Murphy, 1986).

Far more elusive, however, are the myriad sublethal effects on nontarget organisms (including humans) of chronic exposure to pesticide compounds. Of considerable concern in this regard is endocrine disruption, a phenomenon whose effects were first discovered five decades ago, but whose widespread impacts across a broad range of organisms and ecosystems have become known only since the 1990s (Colborn *et al.*, 1993, 1996; Sumpter and Johnson, 2005), and may be inheritable (Anway et al., 2005). Other effects of chronic pesticide exposure in wildlife—some of which may themselves be related to endocrine disruption include impaired homing abilities in fish (Scholz et al., 2000), hearing impairment in mammals (Song et al., 2005), eggshell thinning in birds, reduced immune function, liver and kidney damage, teratogenicity, neurotoxicity,

delayed metamorphosis, smaller body size, reduced activity, and reduced tolerance to cold or predatory stress (Murphy, 1986; Smith, 1987; Colborn et al., 1993; Relyea, 2005a; Teplitsky et al., 2005). Ecological effects of pesticide exposure include decreased biodiversity and productivity (Relyea, 2005b) and shifts in predator-to-prey ratios (Relyea et al., 2005; Rohr and Crumrine, 2005). Recent evidence also suggests that many of the malformations and population declines that have been observed in amphibians over the past several decades may have been facilitated by exposure to pesticides at concentrations commonly encountered in hydrologic system (e.g., **Sparling** et al., 2001; Hayes et al., 2002; Hayes, 2004; Relyea, 2005c; Hayes et al., 2006). Documented or suspected effects in humans include cancer (Patlak, 1996; Hardell and Eriksson, 1999; Schreinemachers, 2000; Alavanja et al., 2004; Sanborn et al., 2004), immune system suppression (Repetto and Baliga, 1996), impaired neurological development (Colborn, Eskenazi et al., 2006), learning disorders (Guillette et al., 1998), attention deficit/hyperactivity disorder (ADHD), Gulf War syndrome (Winrow et al., 2003), Parkinson's disease (Brown et al., 2006), fetal death (Bell et al., 2001), earlier onset of puberty (Guillette et al., 2006), birth defects, and shifts in sex ratios (Garry et al., 2002).

Recent biomonitoring studies have provided information on the concentrations of pesticide compounds in the human body, their relations to diet, and their rates of elimination. As part of their third national assessment of exposures to a variety of anthropogenic chemicals and metals in the environment, the Centers for Disease Control and Prevention (2005) reported detection of 29 pesticide compounds in the blood or urine of the US population. For infants and children, most exposures to pesticides appear to come from diet (National Research Council, 1993; Lu et al., 2005). Significantly lower concentrations of organophosphorus (OP) pesticide metabolites, for example, have been measured in the urine of children consuming "organic" fruits, vegetables, and juices (i.e., those produced without the use of synthetic pesticides), relative to those fed the same food items produced conventionally (Curl et al., 2003). Other work has shown that a dietary shift from conventionally grown foods to organic foods results in a statistically significant, rapid decrease (within 1–2 days) in urinary metabolite concentrations for two OP insecticides in children (malathion and chlorpyrifos), with a similarly rapid return to previous levels upon restoration of a conventional diet (Lu et al., 2005).

When, as is often the case, individual pesticides are present in the hydrologic system in combination with other pesticides (e.g., Larson et al., 1999; Kolpin et al., 2000; Squillace et al., 2002; Gilliom et al., 2006), the combined toxicity of the different chemicals may be either antagonistic, additive, or synergistic relative to the effects and toxicities of the individual pesticides alone, depending upon the compounds, organisms, and conditions (e.g., Thompson, 1996; Pape-Lindstrom and Lydy, 1997; Carder and Hoagland, 1998; Howe et al., 1998; Anderson and Lydy, 2002; Belden and Lydy, 2000; Hayes et al., 2006). In addition, pesticide adjuvants may be responsible for substantial increases in the toxicity of commercial formulations, relative to that of the a.i. alone (e.g., Bolognesi et al., 1997; Oakes and Pollak, 1999; Lin and Garry, 2000; Howe et al., 2005; Relyea, 2005c; Renner, 2005). Water-quality criteria that have been established for the protection of aquatic life or human health in relation to individual pesticides, however, do not currently account for the potential effects of transformation products, adjuvants, or other pesticides that may also be present.

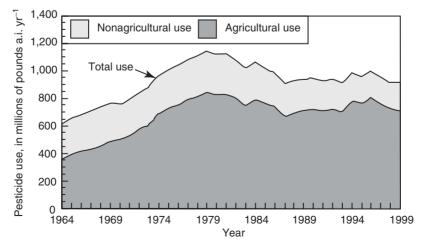
## 9.15.1.4 Variations in Pesticide Use over Time and Space

In 1964, an estimated 617 million pounds of pesticide active ingredients were sold for either agricultural or nonagricultural use in the United States (Figure 1). This amount reached a maximum of 1.14 billion pounds a.i. in 1979 and decreased to 906 million pounds a.i. by 1987 (Donaldson *et al.*, 2002). However, despite overall decreases in total cropland area over the past decade, as well as extensive efforts to reduce pesticide use through the introduction of

integrated pest management practices and genetically engineered crops (US General Accounting Office, 2001), Figure 1 indicates that the total mass of pesticides applied in the United States in 1999 (912 million pounds a.i.) was essentially the same as it was in 1987. Worldwide use in 1999 totalled 5.7 billion pounds of a.i. (Donaldson et al., 2002). Relatively detailed estimates of agricultural pesticide use during the 1990s are available for individual counties across the United States (US Geological Survey, 1998; Thelin and Gianessi, 2000). Estimates of pesticide use in nonagricultural settings, however, are available only on a national scale, despite the fact that such use represented  $\sim 23\%$  of the total mass of a.i. sold in the United States in 1999 (Donaldson et al., 2002). Summaries of the agricultural use of specific pesticides in individual countries around the world are available from the Database on Pesticides Consumption, maintained by the United Nations Food and Agriculture Organization (2003).

### 9.15.1.5 Environmental Distributions in Relation to Use

Figure 2 illustrates the variety of routes by which pesticides are dispersed within the hydrologic system after they are released, either intentionally through application or unintentionally through spills or other accidents. As might be expected, spatial patterns of pesticide detection in air (Majewski *et al.*, 1998), surface waters (Capel *et al.*, 2001), groundwaters (Barbash *et al.*, 1999), bed sediments, and aquatic biota (Wong *et al.*, 2001) have generally been found to correspond with their patterns of application.



**Figure 1** Estimated amounts of pesticides used in the United States for agricultural and nonagricultural purposes from 1964 to 1999. The data were taken from Donaldson *et al.* (2002).

*Introduction* 5

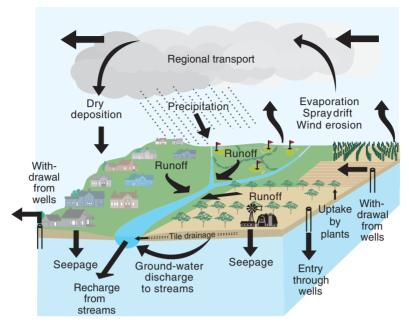


Figure 2 Pesticide movement in the hydrologic system (Barbash and Resek, 1996).

One of the best measures of our ability to predict the spatial distributions of any anthropogenic contaminant in the hydrologic system, however, is the degree to which its total mass can be accounted for after its release into the environment. Mass-balance studies of applied pesticides since the mid-1970s have had only limited success in this regard, even under highly controlled conditions. Of the initial amounts applied during numerous investigations—nearly all of which were conducted in agricultural settings—the proportions of applied a.i. detected in the hydrologic system have typically been 3% or less in surface waters (Wauchope, 1978; Clark and Goolsby, 2000; Capel et al., 2001), 5% or less in vadose zone waters or tile drainage (Flury, 1996), and 5% or less in groundwater (Barbash and Resek, 1996). Estimates of the proportions of applied pesticides that move offsite in spray drift range from 1% to 75% (with considerable variation among different compounds, depending upon their volatility), while the amounts lost to the atmosphere through volatilization from the soil following application have been estimated to be between 0.2% and 90%. Offsite losses through both spray drift and volatilization from soil depend upon a variety of factors such as pesticide properties, application method, formulation, and weather conditions (Majewski and Capel, 1995; Unsworth et al., 1999). High proportions—and often the majority—of the applied mass of pesticide active ingredients have been measured in association with plant tissues and surface soils within the first few hours to days

after application, but the percentages of applied mass detected in these media typically drop below 30% within a few months (Barbash and Resek, 1996). Much of the pesticide mass that has remained unaccounted for during these studies—but did not move offsite in the air, groundwater, or surface waters—may have formed covalent bonds with plant tissues or soil organic matter to form "bound residues" (e.g., Harris, 1967; Nicollier and Donzel, 1994; Xu et al., 2003) or undergone transformation to CO<sub>2</sub> or products for which chemical analyses are rarely conducted (Barbash and Resek, 1996). The fate of applied adjuvants—which usually constitute the majority of the mass of commercial pesticide formulations (Tominack, 2000)—is almost entirely unknown.

## 9.15.1.6 Overview of Persistence in the Hydrologic System

Given their broad diversity of chemical structures, it is not surprising that pesticide compounds exhibit a wide range of persistence in the hydrologic system. Such variability may be observed among different compounds within a given "environmental medium" (i.e., the atmosphere, water, soil, aquatic sediment, or biological tissues) or for the same compound in different environmental media. Since there are many thousands of compounds that are, or have been used as pesticides, space considerations preclude a characterization of the environmental reactivity of all of them in this

chapter. However, Table 1 provides a brief overview of the persistence of several common herbicides, insecticides, fumigants, and fungicides (representing some of the principal chemical classes of each) in the atmosphere, surface water, soil, and aqueous sediments. These data were taken from Mackay et al. (1997), who drew on an extensive body of published data to determine a "half-life class" for 42 pesticide compounds in each of these four environmental media. As will be seen from the discussion in this chapter, the persistence of a given compound in a specific environmental setting is influenced by many different physical, chemical, and biological factors. Each estimate of the half-life class in Table 1 thus represents a generalized mean value selected from what was often a wide range available from previous

studies. Consequently, the reader is referred to Mackay *et al.* (1997) for a summary of the methods by which these data were generated.

The data in Table 1 indicate that the persistence of pesticide compounds generally increases among the four environmental media in the following order: atmosphere < surface waters < soils < aquatic sediments. According to Mackay et al. (1997), this pattern is a reflection of several circumstances, including the following: (1) chemical reaction rates in water are generally slower than those in air; (2) pesticides in aquatic sediments and soils are exposed to less sunlight than those in the atmosphere or surface waters, and are therefore less subject to photochemical reactions; and (3) pesticides sorbed to aquatic sediments and soils are often less accessible for biotransformation

**Table 1** Persistence of some commonly used pesticides in the atmosphere, surface water, soil, and aquatic sediments.

Use class	Chemical class	Example(s)	Suggested half-life class in				
			Atmosphere	Surface water	Soil	Aquatic sediment	
Herbicides	Acetanilides	Metolachlor	4	6	6	7	
	Amino acid derivatives	Glyphos <del>ph</del> ate	4	6	6	7	
	Chlorophenoxy	2,4-D	2	3	5	6	
	acids	2,4,5-T	2	5	5	6	
	Dinitroanilines	Isopropalin	2	5	6	7	
		Trifluralin	4	6	6	7	
	Triazines	Atrazine	1	8	6	6	
		Simazine	3	5	6	7	
	Ureas	Diuron	2	5	6	7	
		Linuron	2	5	6	7	
Insecticides	Carbamates	Aldicarb	1	5	6	8	
		Carbaryl	3	4	5	6	
		Carbofuran	1	4	5	6	
	Organochlorines	Chlordane	3	8	8	9	
		p,p0-DDT	4	7	8	9	
		Lindane	4	8	8	9	
	Organophosphates	Chlorpyrifos	2	4	4	6	
		Diazinon	5	6	6	7	
		Malathion	2	3	3	5	
Fumigants	Organochlorines	Chloropicrin	4	3	3	4	
Fungicides	Imides	Captan	2	2	5	5	
	Organochlorines	Chlorothalonil	4	4	5	6	
Half-life class definitions							
Class	Mean half-life	Range (h)					
1	5 h	<10					
2	~ 1 day	10-30					
3	$\sim 2 \mathrm{days}$	30-100					
4	$\sim 1$ week	100-300					
5	$\sim 3$ weeks	300-1,000					
6	$\sim$ 2 months	1,000-3,000					
7	$\sim$ 8 months	3,000-10,000					
8	$\sim$ 2 years	10,000-30,000					
9	$\sim$ 6 years	> 30,000					

Source: Mackay et al. (1997).

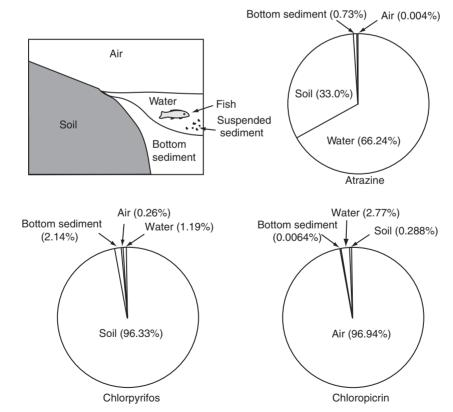
than those in the aqueous phase. The data in Table 1 also suggest that pesticide compounds within the same chemical class may show similar patterns of persistence in a given environmental setting. However, variations in structure among compounds within the same chemical class may also result in substantial variations in reactivity in the same medium (cf. diazinon versus malathion).

#### 9.15.2 PARTITIONING AMONG ENVIRONMENTAL MATRICES

The large-scale movement of persistent pesticide compounds within the hydrologic system is controlled primarily by their rates of advection in water and air masses, as well as by the movement of biota in which they might bioaccumulate. However, the partitioning of these compounds among different environmental media occurs in response to differences in their chemical potential, or "fugacity," among these media (Mackay, 1979). Given the broad diversity of chemical structures that pesticide compounds encompass, it is not surprising that their affinities for different environmental media also span a wide range. For example, if they are

sufficiently persistent, hydrophobic compounds such as DDT, dieldrin, chlordane, and other organochlorine insecticides (OCs) will, over time, preferentially accumulate in organic soils, lipidrich biological tissues, and other media with high levels of organic carbon. Similarly, the extent to which pesticide compounds are taken up in the roots of plants generally increases in relation to the affinity of the compounds for lipids (Briggs et al., 1982). By contrast, more volatile compounds, such as chlorofluorocarbons (several of which are, or have been used as adjuvants (Marquardt et al., 1998; USEPA, 2002)) and fumigants, will tend to reside primarily in soil gases and the atmosphere until they degrade. The effects of transformation on the partitioning of pesticide compounds will be discussed in a later section.

Mackay et al. (1997) provide detailed examples of fugacity calculations to illustrate how variations in the physical and chemical properties of pesticides affect their partitioning among environmental media. Figure 3 displays the results from some of these calculations for three of the pesticides listed in Table 1. Consistent with the expectations described above, these computations predict that following their release into the hydrologic system,



**Figure 3** Distributions of atrazine, chlorpyrifos, and chloropicrin among air, surface water, soils, and aqueous sediments, based on fugacity calculations. Percentages sum to <100%, because partitioning into fish and suspended sediment was not accounted for (Mackay *et al.*, 1997).

the relatively water-soluble herbicide atrazine will come to reside mostly in the aqueous phase, the more hydrophobic insecticide chlorpyrifos will tend to concentrate in soil, and the volatile fumigant chloropicrin will be present primarily in the vapor phase. Results from such calculations for a given compound help to focus attention on the media where it is likely to be present in the highest concentrations, and thus where a detailed understanding of its persistence and biological effects may be most critical.

#### 9.15.2.1 Partitioning between Soils, Sediments, and Natural Waters

The movement of pesticide compounds between the solid and aqueous phases exerts considerable influence over the transport, persistence, and bioavailability of these compounds in natural waters. (The "bioavailability" of a compound is the extent to which it is accessible for uptake by living organisms. The term "natural waters" is used herein to refer to water occurring anywhere within the hydrologic system—including precipitation, surface waters, vadose-zone water, and groundwater-regardless of whether or not it has been affected by human activities.) The principal phases among which this partitioning takes place are the aqueous solution itself, natural organic matter (NOM), mineral surfaces, and biological tissues. Because water in the vadose and saturated zones is in such intimate contact with natural solids, such partitioning is presumed to exert a more substantial influence over the movement and persistence of pesticide compounds below the land surface than in surface waters or the atmosphere.

Sorptive interactions with NOM are particularly important for neutral pesticide compounds, including those that are "Brønsted acids" (i.e., chemical species that can donate a hydrogen atom to another species, known as a "Brønsted base" (Stumm and Morgan, 1981)). This is especially true in soils with mass fractions of organic carbon ( $f_{oc}$ ) of 0.001 or more (Schwarzenbach and Westall, 1981). This threshold, however, is likely to vary inversely with the octanol-water partition coefficient  $(K_{ow})$  among different compounds (McCarty et al., 1981). The discovery that soil-water partition coefficients  $(K_p)$  for neutral organic compounds often vary among different soils in direct relation to  $f_{oc}$  led to the development of the organic carbon-water partition coefficient, or  $K_{oc}$  ( $K_{oc} = K_p/f_{oc}$ ; Hamaker and Thompson, 1972). The association of these compounds with NOM is commonly viewed as being analogous to their dissolution in an organic

solvent, especially since  $K_{\rm oc}$  values are known to be inversely related to water solubility, directly related to  $K_{\rm ow}$ , and largely independent of competitive effects among solutes (Chiou, 1998, 2002).

Despite their normalization to  $f_{oc}$ ,  $K_{oc}$  values for individual pesticide compounds still vary among different soils and sediments, though to a much lesser extent than  $K_p$  values (Curtis *et al.*, 1986). These variations in  $K_{oc}$ , which typically span a factor of 10 or less for individual pesticide compounds (e.g., Mackay *et al.*, 1997), are presumed to arise from variations in the sorption properties of the biogenic materials of which NOM is comprised (Shin *et al.*, 1970), changes in the chemical properties of NOM caused by weathering (Chiou, 1998, 2002) or, for ionic compounds or Brønsted acids, variations in solution properties such as pH and salinity (Schwarzenbach *et al.*, 1993).

The exchange of pesticide compounds between aqueous solution and the sorbed phase in soils is not instantaneous. Indeed, the more hydrophobic the compound, the longer the time required to reach the sorption equilibrium. This phenomenon has been attributed to the effect of hydrophobicity on the rate at which an organic molecule diffuses through the polymeric structure of NOM within soil particles or aggregates (Curtis et al., 1986; Brusseau and Rao, 1989). Support for this explanation is provided by the fact that the amount of time required for pesticides to reach sorption equilibrium has been observed to be longer for soils containing higher amounts of NOM (e.g., Moreau and Mouvet, 1997).

A  $K_p$  value (and its corresponding  $K_{oc}$ ) is most commonly determined for a given solute in a specific soil–water system by computing the slope of a "sorption isotherm" (i.e., a graph of sorbed concentration versus dissolved concentration at equilibrium over a range of solute loadings). The widespread use of  $K_{oc}$  values assumes that the sorption isotherm is linear, that is, that the quantitative relation between the amount of solute sorbed to the soil organic carbon ( $C_{oc}$ ) and the dissolved concentration ( $C_{aq}$ ) is of the following form (Hamaker and Thompson, 1972):

$$C_{\rm oc} = K_{\rm oc} C_{\rm aq}$$

However, the sorption of a number of pesticide compounds to some soils has been found to be more accurately described by the nonlinear Freundlich isotherm (e.g., Hamaker and Thompson, 1972; Widmer and Spalding, 1996), that is,

$$C_{\rm oc} = K_{\rm f} C_{\rm aq}^{1/n}$$

Published values of Freundlich parameters ( $K_f$  and 1/n) are relatively sparse, but are currently

available for at least 60 pesticide compounds (Barbash, unpublished compilation).

Sorption to mineral surfaces (as opposed to NOM) is generally viewed as more of a displacement than a dissolution phenomenon. Because mineral surfaces tend to be more polar than NOM, sorption to the former is more substantial for polar and ionic compounds than for those that are more hydrophobic (Curtis et al., 1986; Chiou, 1998, 2002). Furthermore, since most NOM and mineral surfaces exhibit either a neutral or negative charge, sorption to soils and sediments is considerably stronger for pesticide compounds that are positively charged in solution—such as paraquat or diquat—than for neutral species, and weaker still for anions. As a consequence, measured  $K_{\rm p}$ values in soils exhibit little dependence upon pH for pesticide compounds that are not Brønsted acids or bases (Macalady and Wolfe, 1985; Haderlein and Schwarzenbach, 1993). However, for those that are Brønsted acids or bases,  $K_p$  values increase dramatically as the pH is reduced below the  $pK_a$  value(s) for the compound (Haderlein and Schwarzenbach, 1993; Broholm et al., 2001). (The p $K_a$  of a Brønsted acid/base pair is the negative logarithm of the equilibrium constant for their interconversion through the gain or loss of a proton. As such, the p $K_a$  also represents the pH value below which the concentration of the acid exceeds that of the base, and above which the base dominates.) Schellenberg et al. (1984) introduced equations that may be used to quantify the effects of pH variations on  $K_p$  for Brønsted acids and bases.

Increases in temperature lead to a decrease in  $K_{\rm p}$  values for most pesticide compounds (e.g., Katz, 1993), but some display the reverse trend (Hamaker and Thompson, 1972; Padilla et al., 1988: Haderlein and Schwarzenbach, 1993; Chiou, 1998). In most environmental settings, however, the effect of temperature on sorption is expected to be relatively minor—and, in any event, is nearly always neglected. Precipitation from solution may be significant for some pesticides, as is the case for glyphosate, which has been shown to form relatively insoluble metal complexes with FeIII, CuII, CaII, and MgII at circumneutral pH (Subramaniam and Hoggard, 1988). (Roman numerals are used as superscripts in this chapter to denote the oxidation state of chemical species that may be present either as dissolved ions or as part of the solid phase.)

While much of the preceding discussion has focused on the effect of water-solid partitioning on the movement of pesticide compounds below the land surface, such partitioning may also influence the transport of these chemicals

in surface waters (Figure 4). Compounds exhibiting a pronounced affinity for natural sediments—either because of hydrophobicity, low water solubility, or other chemical characteristics—are transported primarily with suspended sediments in surface waters, rather than in the aqueous phase (Wauchope, 1978). The deposition of sediments to which persistent pesticide compounds are sorbed leads to substantial increases in the residence time of these compounds in aquatic ecosystems. For this reason, detailed analyses of sediment cores obtained from lakes and reservoirs around the country have proved to be useful for observing long-term trends in the concentrations of OCs in aquatic environments over several decades (Van Metre et al., 1998; Van Metre and Mahler, 2005).

In addition to sorption and precipitation, the diffusive exchange of pesticide compounds between "mobile" and "immobile waters" also influences the rates at which these solutes move through the hydrologic system—or, more specifically, through the vadose and saturated zones. (The term "mobile water" refers to subsurface water that moves by comparatively rapid, advective flow along preferred flow paths within soils and other geologic media. By contrast, "immobile water" resides within the interior pores of soil particles and aggregates, and therefore migrates much more slowly, if at all.) This exchange is associated with the macroscopic phenomenon known as "preferential transport," and can affect solute transport in ways that are similar to the effects of sorption, including the tailing of solute breakthrough curves, long-term uptake and release of solutes over time, and much of what is often erroneously attributed to the formation of bound residues (Barbash and Resek, 1996). The diffusion of pesticide compounds from mobile waters into zones of immobile water is also believed to exert substantial effects on bioavailability, since pesticide molecules may diffuse into the interior pore spaces of soil particles or aggregates and become inaccessible to organisms that might otherwise be able to degrade them (Zhang et al., 1998).

### 9.15.2.2 Partitioning between Aquatic Biota and Natural Waters

The movement and persistence of pesticide compounds in the hydrologic system are also affected by partitioning and transformation in the tissues of aquatic biota. Pesticide compounds accumulate in aquatic biota as a result of either passive partitioning from the water column or the ingestion of sediment or other

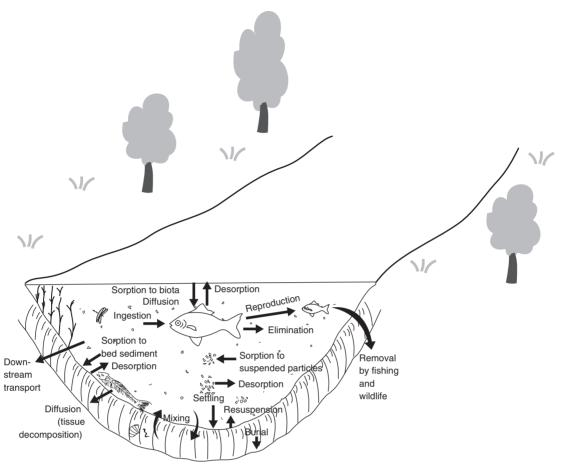


Figure 4 Pesticide movement to, from, and within sediment and aquatic biota in surface waters. Reproduced by permission of Routleage/Taylor & Francis Group, LLC from Nowell *et al.* (1999).

organisms already containing the chemicals. The distribution of pesticides and other organic compounds between water and biological tissues has been most commonly described using a "bioconcentration factor" (BCF). (Compilations of BCF values for pesticides include those assembled by Kenaga (1980) and Mackay et al. (1997).) Since both the biota and sediments in aquatic ecosystems are in nearly constant contact with the water itself, the concentrations of pesticide compounds in aquatic sediments have been used as indicators of the anticipated levels of these substances in aquatic biota. This approach, most commonly implemented through the use of a "biota-sediment accumulation factor" (BSAF), has been shown to produce remarkably consistent results for a wide range of aquatic environments and organisms across the United States (Wong et al., 2001). Partitioning-based approaches for predicting pesticide concentrations in biota, however, do not account for the metabolism of these compounds in vivo. Nowell et al. (1999) provide a detailed examination of the history,

theoretical basis, assumptions, and limitations of the BSAF model, as well as a comprehensive summary of existing data on the occurrence of pesticide compounds in aquatic fauna and flora across the United States.

## 9.15.2.3 Partitioning between the Earth's Surface and the Atmosphere

Several types of observations suggest that atmospheric transport is principally responsible for the fact that pesticide residues are now likely to be detected in every terrestrial and marine ecosystem on the surface of our planet (e.g., Iwata et al., 1993; Majewski and Capel, 1995). First, as noted earlier, a large proportion of applied pesticide compounds may be transported in the air away from the original application sites as a result of either spray drift, wind erosion of soil, or volatilization from the plant, soil, and water surfaces to which the chemicals were applied (Majewski and Capel, 1995). (Large-scale movement of migrating

biota may also represent an important—and, in some instances, the most important—mechanism for the global dispersal of pesticide compounds (Ewald et al., 1998; Blais et al., 2005).) Second, while terrestrial and aquatic ecosystems are spatially discontinuous, the atmosphere is a single, comparatively well-mixed medium that is in direct contact with the entire surface of the Earth. Finally, the atmosphere exhibits mixing times that, by comparison with the transformation rates of most of the compounds of interest (e.g., Table 1), are comparatively rapid—on the order of weeks to months for mixing within each of the Northern and Southern Hemispheres, and 1-2 years for exchange between the hemispheres (Majewski and Capel, 1995). However, an understanding of the processes and factors that control the dissemination of pesticide compounds across the globe depends upon a knowledge not only of large-scale spatial patterns of pesticide use (e.g., US Geological Survey, 1998) and atmospheric transport (Majewski and Capel, 1995; Bidleman, 1999; Unsworth et al., 1999), but also of the mechanisms and rates of partitioning of these compounds between air and the materials at the Earth's surface.

### 9.15.2.3.1 Movement between air and natural waters

The parameter used most often to quantify partitioning between air and water, the Henry's law constant (H), takes several forms, but is frequently calculated as the ratio between the vapor pressure and the aqueous solubility of the subcooled liquid. Suntio et al. (1988) listed the assumptions upon which the use of H to describe this partitioning is based, described methods for converting between the different forms in which H is expressed, and assembled a compilation of H values for 96 pesticides. The rate of transfer of a pesticide compound between air and water is a function of the contrast between its fugacities in the two phases (Bidleman, 1999). This exchange rate is also controlled by the rates of diffusion of the compound through the thin, adjacent films of air and water that comprise the interface between the two phases, as well as by wind speed, current velocity, turbulence, and the other factors that influence the thickness of these films (Thomas, 1990a).

While it is obvious that pesticide compounds will migrate away from their application sites immediately following their release, the directions of large-scale movement of persistent compounds over longer timescales may be more difficult to anticipate. Fugacity calculations and "enantiomer ratios," however, have

proved to be valuable tools for revealing the large-scale patterns of atmospheric transport of persistent pesticides. (Enantiomers are pairs of compounds that have the same chemical composition, but spatial arrangements of atoms that differ in such a way that the two molecules are mirror images of one another.) The first of these two methods involves estimating the fugacities of a given pesticide compound in pairs of environmental media that are in intimate physical contact (e.g., air/water or water/ soil) to predict its future movement. If the fugacities of the compound in the two media are not equal, their ratio provides an indication of the likely direction of future exchange of the compound between the media of interest.

Enantiomer-based methods exploit the fact that some pesticide compounds are applied in known ratios of enantiomers, most commonly as "racemic" mixtures, that is, 1:1 ratios (Buser et al., 2000; Monkiedje et al., 2003). Although most abiotic transformation and partitioning processes are not affected by the structural differences between enantiomers (Bidleman, 1999), the biotransformation of some pesticide compounds has been found to be an "enantioselective" process, that is, one that exhibits a preference for one enantiomer over the other (e.g., Harner et al., 1999; Monkiedje et al., 2003). Consequently, for a pesticide compound that is applied as a racemic mixture but may undergo enantioselective biotransformation in the environment, an indication of whether or not the compound has undergone biotransformation since it was applied—and thus a rough indication of its residence time in the hydrologic system—may be discerned through the measurement of enantiomer concentration ratios (Bidleman, 1999) or, preferably, enantiomer fractions (Harner et al., 2000).

The use of both fugacity calculations and enantiomer ratios in the Great Lakes, for example, has revealed alternating, seasonal cycles of net deposition and net volatilization of OCs to and from the lake surfaces. However, these methods have also indicated that the concentrations of OCs in the lakes are in approximate long-term equilibrium with the overlying air. Thus, significant reductions in the levels of OCs in the lakes are unlikely to occur until their concentrations in the atmosphere decline. Similar observations have been made in other parts of the world, including Lake Baikal and Chesapeake Bay. Other investigations have indicated that global-scale patterns of deposition for some OCs may be more strongly controlled by temperature than by spatial patterns of application, with net volatilization occurring in more temperate regions and net deposition to soil and other solid surfaces—including snow and ice—in polar regions (Bidleman, 1999). This pattern of movement, sometimes referred to as "global distillation," may help explain why such high levels of OCs are commonly detected in polar ecosystems (e.g., Nowell *et al.*, 1999; Wania, 2003; Hermanson *et al.*, 2005).

## 9.15.2.3.2 Movement between air, soil, and plant surfaces

The volatilization of a pesticide compound from soil is controlled by three general processes (Thomas, 1990b): (1) upward advection in the soil from capillary action caused by water evaporating at the surface (the "wick effect"), (2) partitioning between the solid, liquid, and gas phases within the soil, and (3) transport away from the soil surface into the atmosphere. If a compound is less volatile than water, the wick effect may cause it to concentrate at the soil surface, resulting in its precipitation from solution, an increase in its volatilization rate, and/or a suppression of the water evaporation rate. Thomas (1990b) summarizes a variety of methods that have been devised for estimating the rates of pesticide volatilization from soil following either surfaceor depth-incorporated applications. Woodrow et al. (1997) found the rates of pesticide volatilization from recently treated soil, water bodies, and "noninteractive" surfaces (including freshly treated plants, glass, and plastic) to be highly correlated with simple combinations of the vapor pressure, water solubility,  $K_{oc}$ , and application rates of the compounds of interest.

Pesticides in the vapor phase show considerable affinity for dry mineral surfaces, especially those of clays. However, since mineral surfaces generally exhibit a greater affinity for water than for neutral organic compounds, the vaporphase sorption of pesticides to dry, low- $f_{oc}$ materials diminishes markedly with increasing relative humidity (RH) as the pesticide molecules are displaced from the mineral surfaces by the adsorbed water (Chiou, 1998, 2002). One important consequence of this phenomenon is that the wetting of dry soils to which a pesticide has previously been applied (and thus sorbed) may lead to a sudden increase in the concentration of the compound in the overlying air (e.g., Majewski et al., 1993). At or above the RH required to cover all of the mineral surfaces with adsorbed water (a water content that some studies suggest is commonly at or below the wilting point), the sorption of pesticide vapor becomes controlled by interactions with the soil organic matter—rather than by competition with water—and the amount of pesticide taken up by the soil depends upon the soil  $f_{oc}$ . Organic matter has a much lower affinity for

water than that exhibited by mineral surfaces. As a result, in organic rich soils,  $f_{oc}$  exerts considerably more influence over pesticide uptake than does RH, even under dry conditions (Chiou, 1998, 2002). Soil–air partition coefficients ( $K_{SA}$ ) have typically been computed as the ratio between soil/water and air/water partition coefficients for the compounds of interest (e.g.,  $K_{SA} = K_p/H$ ), although methods for the direct measurement of  $K_{SA}$  have also been devised (Hippelein and McLachlan, 1998; Meijer *et al.*, 2003).

Consistent with the observations for soil/air partitioning, plant/air partition coefficients for pesticides have been found to be correlated with  $K_{\text{ow}}/H$  (Bacci et al., 1990). ( $K_{\text{ow}}$  is commonly used as a measure of partitioning between biological tissues and water.) A direct correlation observed by Woodrow et al. (1997) between vapor pressure and the rates of volatilization from the surfaces of recently treated plants suggests that chemical interactions with plant surfaces exert only a minor influence on pesticide volatilization from plants during the first few hours following application. For persistent OCs that were banned in previous decades but are still widely detected in the environment, enantiomer ratios and other methods have been employed to distinguish between inputs from "old" sources—that is, the ongoing atmospheric exchange of these compounds with soils, plants, and surface waters many years after their application—and fresh inputs of the compounds in countries where their use continues, either legally or illegally (Bidleman, 1999).

#### 9.15.3 TRANSFORMATIONS

All transformations of pesticide compounds in the hydrologic system are initiated by either "photochemical" or "thermal" processes, depending upon whether or not the reactions are driven by solar energy. Following its introduction into the environment, the persistence of a pesticide molecule is determined by its chemical structure, as well as by the physical, chemical, and biological characteristics of the medium in which it is located. If it is exposed to sunlight of sufficient intensity within the appropriate wavelength range, the molecule may either be promoted to a higher-energy state and react via "direct photolysis," or undergo "indirect photolysis" by reacting with another species that has itself been promoted (either directly or indirectly) to a higher-energy level by sunlight.

At the same time, however, the pesticide molecule may also be susceptible to thermal reactions. At a given temperature, the distribution of kinetic

energy among all molecules of a particular chemical species exhibits a specific statistical form known as the "Boltzmann distribution." For any given reaction, only those molecules possessing a kinetic energy exceeding a specific threshold, the "activation energy," are likely to undergo that transformation (Atkins, 1982). Thermal reactions are those that occur as a result of collisions between molecules exceeding this energy barrier, either with or without biochemical assistance. Thus, if a pesticide molecule does not react by photolysis (either directly or indirectly), its persistence will be determined by the distribution of kinetic energy among the other chemical species with which it may undergo thermal reactions within the medium of interest.

Because pesticide compounds exhibit such a broad range of chemical structures, the variety of pathways by which they are transformed in the hydrologic system is also extensive, but all may be classified according to the manner in which the overall oxidation state of the molecule is altered, if at all. "Neutral" reactions leave the oxidation state of the original, or "parent" compound unchanged, while "electron-transfer" reactions (also referred to as "oxidation-reduction" or "redox" reactions) involve either an

increase ("oxidation") or a decrease ("reduction") in oxidation state. Both neutral and electron-transfer mechanisms have been identified for thermal and photochemical transformations of pesticides. Most of the known transformation pathways involve reactions with other chemical species, but some are unimolecular processes most commonly those that occur through direct photolysis. In many cases, pesticides may react via combinations of different types of reactions occurring simultaneously, sequentially, or both (e.g., Figure 5). Several previous reviews have provided comprehensive summaries of the pathways that have been observed for the transformation of pesticide compounds in natural systems by either photochemical (e.g., Mill and Mabey, 1985; Harris, 1990b; Atkinson et al., 1999) or thermal mechanisms (e.g., Kearney and Kaufman, 1972; Castro, 1977; Alexander, 1981; Bollag, 1982; Vogel et al., 1987; Kuhn and Suflita, 1989; Scow, 1990; Coats, 1991; Barbash and Resek, 1996).

Pesticide compounds may be transformed with or without the assistance of living organisms, depending upon compound structure and the biogeochemical environment. Distinguishing between biological and abiotic mechanisms

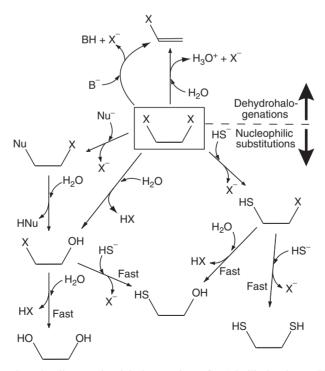


Figure 5 Chemical reactions leading to the dehalogenation of a 1,2-dihaloethane (X = Br for 1,2-dibromoethane (EDB), X = Cl for 1,2-dichloroethane) in an aqueous solution containing the bisulfide anion (HS¯) and one or more additional nucleophiles (Nu¯) that react with the compound via nucleophilic substitution (e.g., nitrate, hydroxide, or a buffer conjugate base), or bases (B¯) that react via dehydrohalogenation (e.g., hydroxide or a buffer conjugate base). After Barbash (1993).

of transformation, however, is not always straightforward. For several pesticide compounds, both abiotic and microbially mediated transformations may occur simultaneously or sequentially (e.g., Skipper et al., 1967; Graetz et al., 1970; Lightfoot et al., 1987; Vogel and McCarty, 1987; Oremland et al., 1994; Gan et al., 1999; Bondarenko et al., 2004). Some transformations may occur either with or without biological assistance (e.g., Wolfe et al., 1986; Jafvert and Wolfe, 1987; Mandelbaum et al., 1993; Loch et al., 2002). Other reactions appear to be primarily, if not exclusively abiotic (Konrad et al., 1967; Haag and Mill, 1988a; Bondarenko et al., 2004). Under the conditions of most natural waters, the "mineralization" of pesticides containing carbon-carbon bondsthat is, their complete conversion into simple products such as CO<sub>2</sub>, H<sub>2</sub>O, and halide ionsdoes not take place abiotically (Alexander, 1981), although the abiotic conversion of CCl<sub>4</sub> into a variety of single-carbon products in the presence of dissolved sulfide and clay surfaces has been documented (Kriegman-King and Reinhard, 1992). The cleavage of aromatic rings also does not appear to occur readily through abiotic means in natural waters. With the exception of direct photolysis, however, one or more organisms have been found to be capable of facilitating all of the major types of pesticide transformation reactions listed above (e.g., Kearney and Kaufman, 1972; Castro, 1977; Alexander, 1981; Zepp and Wolfe, 1987; Kuhn and Suflita, 1989; Scow, 1990; Coats, 1991; Barbash and Resek, 1996).

As noted earlier, transformation reactions of pesticide compounds are typically faster in air than in water (Mackay et al., 1997). However, general trends among the rates of different reactions per se are elusive, since chemical structure and the physical, chemical, and biological characteristics of the reaction medium may be as important in determining reaction rate as the nature of the reaction in question. The following discussion describes the circumstances under which pesticide compounds undergo each major type of reaction, and examines the various ways in which the rates of these transformations are controlled by chemical structure and the biogeochemical environment.

#### 9.15.3.1 Photochemical Transformations

Pesticide compounds that may undergo direct photolysis in the hydrologic system are those for which the wavelengths required for bond breakage fall within the range of the solar spectrum (e.g., Zepp *et al.*, 1975). Because of this constraint, relatively few pesticide compounds

undergo direct photolysis; those that have been observed to do so include several chlorophenoxy acids (and their esters), nitroaromatics, triazines, OPs, OCs, carbamates, polychlorophenols, ureas, and fumigants (e.g., Crosby and Leitis, 1973; Dilling et al., 1984; Zepp et al., 1984; Mill and Mabey, 1985; Harris, 1990b; Chu and Jafvert, 1994; Mansour and Feicht, 1994; Lam et al., 2003), as well as fipronil (Walse et al., 2004) and metolachlor (Kochany and Maguire, 1994). Most phototransformations of pesticide compounds occur through indirect photolysis, as a result of reaction with another species, known as a "sensitizer," or a sensitizer-produced "oxidant." The most common sensitizers for the phototransformation of pesticide compounds in natural waters include nitrate (Haag and Hoigné, 1985) and the humic and fulvic acids derived from NOM (e.g., Mansour and Feicht, 1994). Sensitizer-produced oxidants include hydrogen peroxide, singlet oxygen, hydroxyl, peroxy, and nitrate radicals, and photoexcited triplet diradicals (Cooper and Zika, 1983; Mill and Mabey, 1985; Mackay et al., 1997). The photoproduction of hydrogen peroxide has also been shown to be catalyzed by algae (Zepp, 1988). In contrast with its tendency to increase the rates of indirect photolysis by acting as a sensitizer, NOM may also inhibit the rates of direct photolysis through light attenuation and, in some cases, the quenching of reactive intermediates (Mill and Mabey, 1985; Walse et al., 2004).

For some pesticide compounds, such as dinitroaniline herbicides (Weber, 1990), phototransformation occurs primarily in the vapor phase, rather than in the dissolved or sorbed phases. Perhaps the most environmentally significant pesticide phototransformation in the atmosphere, however, is the photolysis of the fumigant methyl bromide, since the bromine radicals created by this reaction are 50 times more efficient than chlorine radicals in destroying stratospheric ozone (Jeffers and Wolfe, 1996). Detailed summaries of the rates and pathways of phototransformation of pesticides and other organic compounds in natural systems, and discussions of the physical and chemical factors that influence these reactions, have been presented elsewhere (e.g., Zepp et al., 1984; Mill and Mabey, 1985; Harris, 1990b; Atkinson et al., 1999).

#### 9.15.3.2 Neutral Reactions

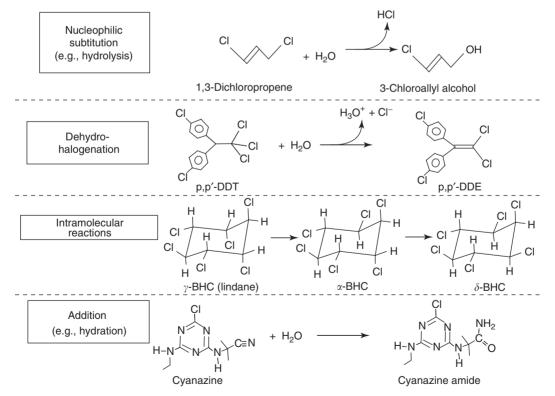
The neutral reactions responsible for transforming pesticide compounds in the hydrologic system—listed in roughly decreasing order of the number of compounds known to be

affected—include nucleophilic substitution, dehydrohalogenation, rearrangement, and addition. Figure 6 displays some examples of these reactions for pesticides. Nucleophilic substitution involves the replacement of a substituent on the molecule (the "leaving group") by an attacking species (the "nucleophile"). (A leaving group is any part of a molecule that is removed during a chemical reaction (March, 1985).) Electrophilic substitution reactions are also well known in organic chemistry (March, 1985). However, since nucleophiles are substantially more abundant than electrophiles in most natural waters, reactions with electrophiles are of relatively minor importance in the hydrologic system, and confined primarily to photolytic and biologically mediated transformations (Schwarzenbach et al., 1993).

Not surprisingly, the nucleophilic substitution reactions that have been studied most extensively for pesticide compounds in natural waters (e.g., Mabey and Mill, 1978; Washington, 1995) are those involving the three solutes that are present in all aqueous systems, that is,  $H_2O$ , its conjugate base  $(OH^-)$ , and its conjugate acid  $(H_3O^+)$ . These reactions are referred to as "neutral," "base-catalyzed," and "acid-catalyzed hydrolyses," respectively.

The first two of these reactions involve the direct displacement of the leaving group by the nucleophile (H<sub>2</sub>O or OH<sup>-</sup>), while in the third case, protonation near the alpha carbon ( $C_{\alpha}$ , i.e., the one from which the leaving group is displaced) decreases the electron density on  $C_{\alpha}$ , rendering it more susceptible to nucleophilic attack by H<sub>2</sub>O (March, 1985). Some plants employ catalysts to hydrolyze pesticides in their tissues as a detoxification mechanism (Beynon et al., 1972). Extracellular biochemicals that may catalyze the hydrolysis of pesticide compounds include protease, esterase, and phosphatase enzymes (Huang and Stone, 2000). Other microbial enzymes that facilitate pesticide hydrolysis have been summarized by Bollag (1982). As discussed later, metals may also catalyze hydrolysis reactions.

Among the other nucleophiles whose reactions with pesticide compounds may be significant in the hydrologic system, perhaps the most important are reduced sulfur anions (Barbash and Reinhard, 1989a), particularly bisulfide, polysulfides (e.g., Barbash and Reinhard, 1989b; Roberts *et al.*, 1992; Stamper *et al.*, 1997; Miah and Jans, 2001; Lippa and Roberts, 2002; Loch *et al.*, 2002), and thiosulfate (e.g., Ehrenberg *et al.*, 1974; Wang *et al.*,

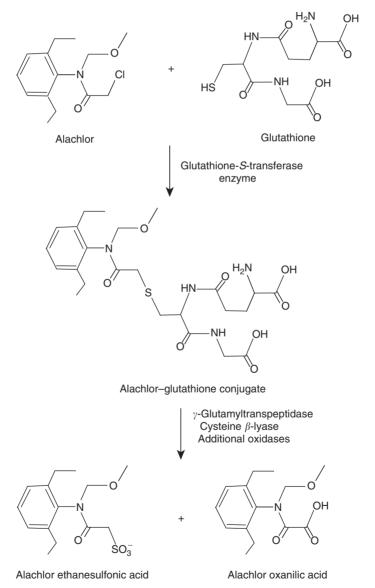


**Figure 6** Some examples of neutral reactions of pesticide compounds: nucleophilic substitution (e.g., hydrolysis; Roberts and Stoydin, 1976); dehydrohalogenation (Kuhn and Suflita, 1989); intramolecular reactions (e.g., rearrangement; Newland *et al.*, 1969); and addition (e.g., hydration; Sirons *et al.*, 1973).

2000). Reactions with these nucleophiles are often an indirect mechanism of biotransformation, as these and other reduced sulfur anions are derived primarily from biological activity. However, living organisms also actively employ a variety of nucleophilic enzymes to detoxify halogenated compounds by displacing halide. In addition to the enzyme-catalyzed hydrolyses mentioned earlier, another environmentally important example of these reactions is the displacement of chloride from chloroacetanilide herbicides by glutathione and glutathione-S-transferase (Figure 7) to form the corresponding ethanesulfonic and oxanilic acids (Field and

Thurman, 1996). (The initial step in this example is an illustration of a "synthetic reaction," or "conjugation," in which a part of the original molecule is replaced with a substantially larger moiety (Bollag, 1982; Coats, 1991).) Work by Loch *et al.* (2002), however, suggests that the ethanesulfonic acid products might also be generated through abiotic reactions of chloroacetanilide herbicides with reduced sulfur species.

Other nucleophiles of potential importance include pH buffer anions (Figure 5) since, as noted later, buffers are commonly used to stabilize pH during laboratory studies of pesticide transformations. Although it is only a weak



**Figure 7** Formation of ethanesulfonic acid and oxanilic acid metabolites from the reaction of a chloroacetanilide herbicide (alachlor) with glutathione and other enzymes. Reproduced by permission of the American Chemical Society from Field and Thurman (1996).

nucleophile, the nitrate anion has also been found (Barbash and Reinhard, 1992b; Barbash, 1993) to displace bromide from the fumigant 1,2-dibromoethane (ethylene dibromide, or EDB) in aqueous solution (Figure 5), an observation worth noting because nitrate is probably the most widespread groundwater contaminant in the world.

Another neutral mechanism by which some pesticide compounds may be transformed is dehydrohalogenation, which involves the removal of a proton and a halide ion (HX) from a pair of adjacent carbon atoms (e.g., Figures 5 and 6). Under the comparatively mild conditions of most natural waters, only singly bonded carbons are likely to undergo this reaction, leading to the formation of the corresponding alkene. Pesticide compounds that have been observed to undergo dehydrohalogenation under environmentally relevant conditions include a number of fumigants, insecticides, and volatile adjuvants (Burlinson et al., 1982; Vogel and Reinhard, 1986; Vogel and McCarty, 1987; Haag and Mill, 1988a; Cline and Delfino, 1989; Jeffers et al., 1989; Kuhn and Suflita, 1989; Deeley et al., 1991; Barbash and Reinhard, 1992a, b; Ngabe et al., 1993).

Two other neutral mechanisms of pesticide transformation are intramolecular reactions and additions (Figure 6). Intramolecular reactions of pesticide compounds may either leave the overall chemical composition of the parent unchanged (rearrangements (Russell et al., 1968; Newland et al., 1969)), slightly altered (Coats, 1991), or substantially modified (Wei et al., 2000; Wang and Arnold, 2003). Addition reactions involve the coupling of a compound containing a double or triple bond with another molecule; examples involving pesticide compounds include the hydration of cyanazine to form cyanazine amide (Sirons et al., 1973), the hydration of acrolein to form 3-hydroxypropanal (Bowmer and Higgins, 1976), and the hypothesized addition of H<sub>2</sub>S to polychloroethenes to form the corresponding polychloroethanethiols (Barbash and Reinhard, 1992a; Barbash, 1993).

#### 9.15.3.3 Electron-Transfer Reactions

Thermodynamic considerations dictate that the likelihood with which a pesticide compound in a particular geochemical setting will undergo oxidation or reduction is governed in large part by the tendency of the other chemical species present to accept or donate electrons, respectively (McCarty, 1972). In addition to the more transient oxidants

mentioned earlier in relation to photochemical reactions, those that are most commonly present in natural waters—listed in roughly decreasing order of their tendency to accept electrons—include O<sub>2</sub>, NO<sub>3</sub>, Mn<sup>IV</sup>, Fe<sup>III</sup>, SO<sub>4</sub><sup>2-</sup>, and CO<sub>2</sub>. Conversely, the most common reductants in natural waters include CH<sub>4</sub> and other forms of reduced organic carbon, S<sup>II</sup>, Fe<sup>II</sup>, Mn<sup>II</sup>, NH<sub>4</sub><sup>+</sup>, and H<sub>2</sub>O (Christensen *et al.*, 2000). Extensive discussion of the chemistry of these and other naturally occurring oxidants and reductants in the hydrologic system has been provided elsewhere in this volume (see Chapters 9.12 and 9.16).

Many redox transformations of pesticide compounds that may take place in the hydrologic system have been observed to occur abiotically (e.g., Kray and Castro, 1964; Castro and 1966; Wade Kray, and Castro, Mochida et al., 1977; Klecka and Gonsior, 1984; Jafvert and Wolfe, 1987; Tratnyek and Macalady, 1989; Baxter, 1990; Kriegman-King and Reinhard, 1992; Curtis and Reinhard, 1994; Stone, Strathmann and 2001; et al., 2002; Wang and Arnold, 2003). Among the most common are reactions with both organic and inorganic forms of reduced iron, as well as reactions with reduced forms of nonferrous metals, such as CrII, CuI, CuII, and Sn<sup>II</sup>. Reactions with these other metals may be important in natural waters affected by the use copper-based fungicides or for agriculture, aquaculture, wood preservation, or aquatic weed control; the discharge of mine drainage or tanning wastes; or the use of paints containing organotin fungicides on boats.

While many redox transformations of pesticide compounds can occur abiotically, virtually all such reactions in natural systems are facilitated, either directly or indirectly, by biological processes (Wolfe and Macalady, 1992). Some pesticide compounds may be taken up by living organisms and directly oxidized or reduced through the involvement of a variety of redox-active biomolecules (Bollag, 1982). Enzymes that have been found to be responsible for the biological oxidation of pesticide compounds include methane monooxygenase (Little et al., 1988) and mixed-function oxidases (Ahmed et al., 1980); those involved in reduction reactions consist primarily of transitionmetal complexes centered on iron, cobalt, or nickel (e.g., Gantzer and Wackett, 1991; Chiu and Reinhard, 1995). In addition to their ability to oxidize or reduce pesticide compounds directly, living organisms also exert indirect control over these reactions by regulating the predominant terminal electron-accepting processes (TEAPs) in natural waters (Lovley et al., 1994).

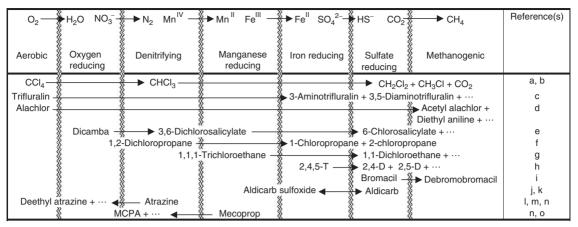
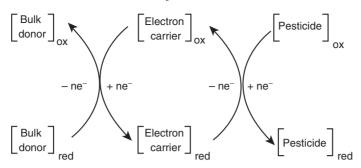


Figure 8 Some examples of electron-transfer reactions of pesticide compounds in relation to dominant terminal electron accepting processes (TEAPs) in natural waters. TEAP sequence based on Christensen *et al.* (2000). Manganese, iron, sulfur, or carbon may be present in either the dissolved or solid phase. Location of each compound indicates the condition(s) under which it has been found to be relatively stable in natural waters. Incomplete lists of transformation products denoted by ellipsis (...); compounds shown are those inferred to have been derived directly from the parent compound. One-way arrows denote essentially irreversible reactions and two-way arrow denotes a reversible reaction. The various references cited are—a: Egli *et al.* (1988); b: Picardal *et al.* (1995); c: Wang and Arnold (2003); d: Novak *et al.* (1997); e: Milligan and Häggblom (1999); f: Tesoriero *et al.* (2001); g: Klecka *et al.* (1990); h: Gibson and Suflita (1986); i: Adrian and Suflita (1990); j: Miles and Delfino (1985); k: Lightfoot *et al.* (1987); l: Nair and Schnoor (1992); m: Papiernik and Spalding (1998); n: Rügge *et al.* (1999); o: Agertved *et al.* (1992).

Although a large number of studies have been conducted to examine the persistence of pesticide compounds under the geochemical conditions encountered in soils and natural waters (Barbash and Resek, 1996), relatively few have reported these observations in terms of the dominant TEAPs under which these transformations are likely to occur. Figure 8 summarizes the results from some of the studies from which such information may be extracted. In the figure, the location of each compound indicates the condition(s) under which it has been found to be relatively stable in natural waters. Most of the examples shown involve reductive dehalogenation, reflecting the fact that, as noted by Wolfe and Macalady (1992), most investigations of redox reactions involving pesticides have focused on this type of transformation. For each reaction shown, the shorter the arrow, the more precisely the results from the cited studies could be used to determine the boundary separating the regions of redox stability for parent and product(s). Thus, for example, the specific TEAP under which bromacil undergoes reductive debromination appears to have been more precisely determined than that under which trichloromethane (chloroform) undergoes dechlorination. (Data from other studies not used for the construction of Figure 8, however, may have helped to define these boundaries more precisely.) The figure also shows that the same type of reaction

may require different TEAPs in order for the transformation of different compounds to take place. For example, while the dechlorination of tetrachloromethane to trichloromethane can occur under denitrifying conditions, the dechlorination of 2,4,5-T to 2,4-D and 2,5-D requires sulfate-reducing conditions. Figure 8 also shows that transformations of the same parent compound may yield different products under the influence of different TEAPs (tetrachloromethane, dicamba).

Evidence for the importance of redox conditions in controlling the occurrence redox-active pesticide compounds in groundwater was provided by a series of statistically significant correlations ( $P \le 0.05$ ) observed between the concentrations of dissolved oxygen (DO) and those of several volatile organic compounds (VOCs) in shallow groundwater beneath urban areas across the United States. Squillace et al. (2004) found that the concentrations of VOCs in which the carbon is oxidized—that is, relatively chloroform, bromodichloromethane (two compounds produced from the use of chlorine for water disinfection, e.g., Ivahnenko and Barbash, 2004) 1,1,1-trichloroethane (an adjuvant) exhibited significant positive relations with DO concentrations. By contrast, toluene (also an adjuvant)—in which the carbon is more reduced-showed an inverse relation with DO concentrations. Of particular relevance to



**Figure 9** Hypothesized mechanism for the reductive transformation of a pesticide compound through the transfer of electrons from a bulk electron donor (e.g., FeS; Kenneke and Weber, 2003) to a pesticide molecule (e.g., methyl parathion; Tratnyek and Macalady, 1989) by an electron carrier (e.g., hydroquinone; Schwarzenbach *et al.*, 1990). Reproduced by permission of the American Chemical Society from Schwarzenbach *et al.* (1990).

Figure 8 were the observations by Squillace *et al.* (2004) that the concentrations of 1,1-dichloroethane were positively correlated with those of 1,1,1-trichloroethane but inversely correlated with those of DO—suggesting that the presence of 1,1-dichloroethane may have been largely attributable to the reductive dechlorination of 1,1,1-trichloroethane under anoxic conditions.

For neutral reactions, the nature of the attacking species can often be inferred from the composition and structure of the reaction products. By contrast, the specific oxidants or reductants with which pesticide compounds undergo electron-transfer reactions in the hydrologic system are usually unclear (Wolfe and Macalady, 1992). This uncertainty arises both from the variety of different species that can serve as electron donors or acceptors in natural systems (many of which were listed earlier), and from the potential involvement of electron-transfer agents that may act as intermediaries in these reactions (Figure 9). The most common electron-transfer agents (or "electron carriers") in natural waters appear to be redox-active moieties associated with NOM, since the rates of reduction of pesticides have been found to vary directly with the NOM content of soils (Glass, 1972) and sediments (Wolfe and Macalady, 1992). The specific components of NOM that are responsible for promoting the reduction of pesticide compounds in natural systems are elusive, but laboratory studies have demonstrated that these reactions may be facilitated by several different redox-active moieties likely to be present in NOM (Klecka and Gonsior, 1984; Tratnyek and Macalady, 1989; Schwarzenbach et al., 1990; Gantzer and Wackett, 1991; Curtis and Reinhard, 1994; Chiu and Reinhard, 1995; Garrison et al., 2000; Wang and Arnold, 2003). These moieties are commonly thought to serve primarily as electron carriers in such reactions by cycling back and forth between electron

acceptance from a "bulk" electron donor (e.g., solid-phase iron sulfides (Kenneke and Weber, 2003)) and electron donation to the pesticide compound (Figure 9). However, Glass (1972) proposed an alternate system in which iron serves as the electron carrier, and NOM as the bulk electron donor.

#### 9.15.3.4 Governing Factors

The rates and mechanisms of transformation of a pesticide compound in the hydrologic system are determined by the concentration and structure of the compound of interest ("substrate"), as well as the physical, chemical, and biological circumstances under which each reaction takes place—including the concentrations and structures of other chemical species with which the substrate may react. As might be expected, these factors often show complex patterns of interdependence, such as the simultaneous influence of temperature and soil moisture on reaction rates, or the fact that pH can exert both direct and indirect effects on pesticide persistence. These influences, as well as their interactions, are discussed below.

#### 9.15.3.4.1 Reactant concentrations

Except for intramolecular reactions and direct photolysis, most transformations of pesticide compounds in the hydrologic system are "bimolecular," that is, their rate-limiting step involves a reaction between the substrate and another chemical species. In natural waters, these other species—which may be of biological or abiotic origin, or associated with the surfaces of natural materials—consist primarily of Brønsted acids and bases, nucleophiles, oxidants, reductants, and catalysts. Although there are some exceptions (e.g., Hemmamda et al., 1994; Huang and Stone, 2000), the rates

of abiotic bimolecular transformation of pesticide compounds in "homogeneous" aqueous solution (i.e., in the absence of a solid phase) have been found to be first-order with respect to the aqueous concentrations of both the substrate and the other reactant—and thus second-order overall-for a wide range of reactions (e.g., Walraevens et al., 1974; Burlinson et al., 1982; Klecka and Gonsior, 1984; Mill and Mabey, 1985; Jafvert and Wolfe, 1987; Haag and Mill, 1988b; Tratnyek and Macalady, 1989; Schwarzenbach et al., 1990; Deeley et al., 1991; Roberts et al., 1992; Curtis and Reinhard, 1994; Wan et al., 1994; Wei et al., 2000; Strathmann and Stone, 2001; Wang and Arnold, 2003). The widespread use of transformation half-lives for quantifying the persistence of pesticide compounds in the hydrologic system, however (e.g., Mackay et al., 1997), is based on the assumption of "pseudo-first-order kinetics" with respect to the substrate, that is, that the concentrations of the other reactants are sufficiently high to remain effectively constant during the transformation of the subst-(Moore and Pearson, 1981). heterogeneous reactions—which may involve the participation of soil, mineral, or biological surfaces—reaction rates may exhibit a different quantitative relation to the concentrations of the substrate (Zepp and Wolfe, 1987) or the other reactants (Kriegman-King and Reinhard, 1994).

Because the rates of biotransformation are influenced by a variety of factors related to the size, growth, and substrate utilization rate of the microbial populations involved, they often exhibit a more complex dependence upon substrate concentration than do the rates of abiotic homogeneous solution transformation in (D'Adamo et al., 1984). Under many circumstances, however, these more complex relations often simplify to being pseudo first-order with respect to substrate concentration, particularly when the latter is substantially lower than that required to support half the maximum rate of growth of the organisms of interest. At concentrations well above this level, transformation rates may be independent of substrate concentration (Paris et al., 1981).

## 9.15.3.4.2 Structure and properties of the pesticide substrate

The development of synthetic pesticides has always depended upon an understanding of the effects of chemical structure on the toxicity to the target organism(s). (These effects are discussed in a later section.) However, as the deleterious effects of pesticide compounds on nontarget organisms became more widely

known (e.g., Carson, 1962), it also became increasingly important to learn how the structures of these chemicals control their persistence in the hydrologic system. Indeed, the properties responsible for biological activity are often those that most affect environmental persistence as well (e.g., Scarponi et al., 1991; Smolen and Stone, 1997; Liu et al., 2005). In addition to their direct effects on reactivity (discussed below), variations in chemical structure will also influence persistence indirectly if they shift the partitioning among different phases in which reaction rates are substantially different. Because the ways in which the structure of a pesticide compound controls its reactivity depend, in turn, upon reaction mechanism, these effects will be examined separately for each of the major types of reactions.

Neutral reactions. As noted previously, more studies have been conducted on neutral reactions (especially hydrolysis and dehydrohalogenation) than on other types of reactions involving pesticide compounds in aqueous solution. Thus, it is not surprising that these reactions have also yielded some of the most extensive understanding of the effects of structure on the reactivity of pesticide compounds in the hydrologic system. Investigations of this topic for hydrolysis and dehydrohalogenation have also provided some of the most statistically "quantitative structure-reactivity significant relations" (QSRRs) observed for pesticide compounds (e.g., Wolfe et al., 1978; Roberts et al., 1993; Schwarzenbach et al., 1993).

Several QSRR studies suggest that among the structural features with the greatest influence over hydrolysis rates are those that affect the p $K_a$  of the leaving group. For example, the initial step in OP hydrolysis, which usually occurs at one of the three phosphate ester linkages, involves the displacement of the leaving group with the lowest  $pK_a$  (Smolen and Stone, 1997). As a result, for each of five organothiophosphate ester insecticides investigated by Smolen and Stone (1997), the initial product of hydrolysis was always a phenolate anion (Figure 10). This also explains why dimethyl ester OPs, such as methyl parathion and methyl azinphos, hydrolyze more rapidly than their diethyl ester counterparts (Lartiges and Garrigues, 1995). Similarly, for each of the four groups of carbamates (N-methyl, N-phenyl, N,N-dimethyl, and N-methyl-N-phenyl), the second-order reaction rate constants for basepromoted hydrolysis have been found to be inversely correlated with the  $pK_a$  values of the displaced leaving groups (Wolfe et al., 1978). Several of the correlation equations devised for predicting pesticide hydrolysis rates from  $pK_a$ values have been compiled by Harris (1990a).

CI  

$$CI$$
  
 $P$   
 $O_{2}N$   
 $O_{3}N$   
 $O_{4}N$   
 $O_{2}N$   
 $O_{4}N$   
 $O_{2}N$   
 $O_{2}N$   
 $O_{3}N$   
 $O_{4}N$   
 $O_{4}N$   
 $O_{2}N$   
 $O_{4}N$   
 $O_{4}N$   
 $O_{2}N$   
 $O_{4}N$   
 $O_{4}N$   

Figure 10  $pK_a$  values for different leaving groups for a series of organothiophosphate insecticides. Leaving group with the lowest  $pK_a$  value in each compound is the one first displaced by hydrolysis. Reproduced by permission of the American Chemical Society from Smolen and Stone (1997).

Many other structural effects on the rates of nucleophilic substitution reactions of pesticide compounds have been noted. For example, carbamates with two substituents (other than hydrogen) bound to nitrogen undergo basepromoted hydrolysis more slowly than those with only one (Wolfe et al., 1978), perhaps as a result of "steric hindrance" (i.e., the enhanced restriction of access to the reaction site by the presence of larger substituents near  $C_{\alpha}$ ). Steric hindrance is also believed to be responsible for some of the effects of structure on the rates of acid- and base-catalyzed hydrolysis of chloroacetamide herbicides, particularly the size of the ether or alkyl substituent bound to the amide nitrogen (Carlson and Roberts, 2002; Carlson, 2003). Data presented by Scarponi et al. (1991) suggest that similar factors may affect the rates of nucleophilic substitution reactions between chloroacetamides glutathione, as well. Zepp et al. (1975) observed that the rates of hydrolysis of 2,4-D esters  $q(2,4-C_6H_3Cl_2-O-CH_2COOR)$ are if R contains an ether linkage near the ester carboxyl group than if R is a hydrocarbon moiety.

The bimolecular nucleophilic ( $S_N2$ ) displacement of halide from haloalkane adjuvants and fumigants is slowed by the presence of alkyl groups or additional halogen atoms bound to the carbon at  $(C_{\alpha})$ , or immediately adjacent to  $(C_{\beta})$  the site of attack. Although bromide is a better leaving group than chloride (i.e., it is displaced more rapidly than chloride), trends in the relative rates of displacement of different halogens may also depend upon the nature of the attacking species, as well as other substituents bound to  $C_{\alpha}$  and  $C_{\beta}$ . These and other effects of structure on the rates of S<sub>N</sub>2 displacement of halide from halogenated pesticide compounds have been examined extensively (e.g., Barbash and Reinhard, 1989a; Barbash, 1993; Roberts et al., 1993; Schwarzenbach et al., 1993; Stamper et al., 1997).

Since bimolecular dehydrohalogenation reactions are initiated by the abstraction of a hydrogen atom (from  $C_{\alpha}$ ) by a Brønsted base, they are promoted by structural factors that increase the ease with which this hydrogen atom can be removed from the molecule, such as the presence of halogens or other "electronwithdrawing" substituents bound to  $C_{\alpha}$ . (These

are moieties that withdraw electron density from the rest of the molecule, the effect being less pronounced with increasing distance from  $C_{\alpha}$  the substituent.) Because this transformation also involves the departure of halide from the adjacent carbon ( $C_{\beta}$ ), rates of reaction are higher for the loss of HBr than for the loss of HCl (e.g., Burlinson *et al.*, 1982; Barbash and Reinhard, 1992a; Barbash, 1993). Roberts *et al.* (1993) provided a comprehensive discussion of these and other effects of structure on the rates of dehydrohalogenation reactions.

Electron-transfer reactions. Although many types of redox reactions involving pesticide compounds have been investigated (Barbash and Resek, 1996), most of what has been learned about the effects of substrate structure and properties on the rates of these reactions in the hydrologic system has come from studies of reductive dehalogenation (e.g., Peijnenburg et al., 1992a) and nitro group reduction (e.g., Schwarzenbach et al., 1993; Wang and Arnold, 2003). Other factors remaining constant, the rates of reductive dehalogenation increase with decreasing strength of the carbon–halogen bond being broken. As a result, the rates of these reactions generally: (1) increase with increasing numbers of halogens on the molecule (e.g., Jafvert and Wolfe, 1987; Gantzer and Wackett, 1991), especially at  $C_{\alpha}$  (Mochida et al., 1977; Klecka and Gonsior, 1984; Butler and Hayes, 2000); (2) decrease among halogens in the order I > Br > Cl(e.g., Kochi and Powers, 1970; Wade and Castro, 1973; Jafvert and Wolfe, 1987; Schwarzenbach et al., 1993); (3) are higher for the removal of halogen from "polyhaloalkanes" (polyhalogenated hydrocarbons lacking multiple carbon-carbon bonds) than from the corresponding "polyhaloalkenes" (polyhalogenated, nonaromatic hydrocarbons with one or more carbon-carbon double bonds) (Gantzer and Wackett, 1991; Butler and Hayes, 2000); and (4) are positively correlated with one-electron reduction potentials (e.g., Gantzer and Wackett, 1991; Curtis and Reinhard, 1994; Butler and Hayes, 2000). A positive correlation of reaction rates with reduction potentials has also been reported for the reduction of nitroaromatic compounds (e.g., Schwarzenbach et al., 1990; Wang and Arnold, 2003). Systematic relations between the rates of reductive dechlorination of polyhaloethanes and electron densities on carbon have also been observed (Salmon et al., 1981).

Rates of reduction may also be influenced by the manner in which different substituents affect the distribution of electrons in the substrate molecule ("electronic" effects), or hinder access to reaction sites (steric effects). Because

the initial, rate-limiting step in most of these reactions involves the addition of an electron to the substrate to form a carbon radical, reaction rates are generally increased by electron-withdrawing groups (e.g., halogens, acetyl, nitro), and decreased by "electron-donating" groups, that is, substituents such as alkyl groups that donate electron density to the rest of the molecule (e.g., Peijnenburg et al., 1992a; Wang and Arnold, 2003). The opposite pattern is expected for rates of oxidation (e.g., Dragun and Helling, 1985). For reactions involving aromatic compounds, electronic effects are substantially more pronounced for substituents located in positions that are either ortho or para to the substituent being replaced or altered (i.e., either one or three carbons away on the hexagonal aromatic ring) than for those in the meta position (i.e., located two carbons away). By contrast, steric effects are most important for substituents in the *ortho* position (Peijnenburg et al., 1992a; Schwarzenbach et al., 1993). These electronic and steric effects on the rates of electron-transfer reactions of pesticide compounds are in agreement with general reactivity theory (March, 1985).

Photochemical reactions. As noted earlier, phototransformations in the hydrologic system occur only for those substrates that either absorb a sufficient amount of light energy within the solar spectrum, or react with photoexcited sensitizers or other photoproduced oxidants. In general, structures that promote light absorption include extensively conjugated hydrocarbon systems (i.e., those possessing alternating double and single bonds), substituents containing unsaturated heteroatoms (e.g., nitro, azo, or carbonyl) and, for substituted aromatics, halo, phenyl, and alkoxyl groups (Mill and Mabey, 1985; Harris, 1990b). As with reductive dehalogenation, the rates at which halogenated aromatics undergo photolysis are correlated with the strength of the carbonhalogen bond being broken, as well as with the tendency of other substituents to withdraw electrons or cause steric hindrance (Peijnenburg et al., 1992b). Photolysis rates have also been found (Katagi, 1992) to be correlated with changes in electron density caused by photoinduced excitation (i.e., the promotion of one or more electrons to higher-energy states following the absorption of light energy). A comprehensive summary of the effects of chemical structure on photoreactivity for a broad range of pesticides was provided by Mill and Mabey (1985).

Biotransformations. Some of the structural features that are associated with lower rates of biotransformation include increased branching and decreased length of hydrocarbon chains,

decreased degree of unsaturation, larger numbers of rings in polynuclear aromatic hydrocarbons, the presence of methyl, nitro, amino, or halogen substituents on aromatic rings and, under oxic conditions, increasing numbers of halogens on the molecule (Scow, 1990). As might be expected, many of the ways in which variations in the structure of pesticide compounds affect their rates and mechanisms of biotransformation result from fundamental constraints of structure over chemical reactivity. For example, biotransformation rates among a variety of different pesticides have been found to be linearly correlated with their respective rates of base-catalyzed hydrolysis (Wolfe et al., 1980). Other effects of chemical structure on biodegradability are related more to biological factors than to purely chemical ones. Examples include features that increase the toxicity of the molecule (e.g., additional halogens) or affect the ease with which the appropriate enzyme(s) can access the reaction site (Bollag, 1982). One illustration of the latter effect is the observation, noted earlier, that biochemical reactions are often enantioselective, leading to variations in biotransformation rates among different "isomers" of the same pesticide compound (e.g., Sakata et al., 1986; Peijnenburg et al., 1992a; Falconer et al., 1995; Wong et al., 2002; Monkiedje et al., 2003; Liu et al., 2005). (Isomers are compounds that have the same chemical composition, but slightly different spatial arrangements of atoms. Enantiomers, for example, are isomers that, as noted earlier, are mirror images of one another.) The structural specificity of some biotransformation reactions is also demonstrated by the fact that unequal mixtures of isomers are sometimes produced from the transformation of a single compound (e.g., Parsons et al., 1984).

## 9.15.3.4.3 Structure and properties of other reactants

The rates and mechanisms of most pesticide transformations in the hydrologic system are, as noted earlier, influenced by the nature of the chemical species reacting with the pesticide compound during the rate-limiting step. These other species participate in the reactions either as Brønsted acids or bases, Lewis acids or bases (electrophiles or nucleophiles, respectively), oxidants, reductants, or catalysts. They may be present in either the aqueous, solid, or gaseous phases, and may be of either abiotic or biological origin. In some cases, individual chemical species may react by different mechanisms simultaneously with the same pesticide compound. For example, Kriegman-King and

Reinhard (1992) observed that in aqueous solution, hydrogen sulfide can react with tetra-chloromethane as both a nucleophile (to form carbon disulfide and carbon dioxide) and a reductant (to form trichloromethane, di-chloromethane, carbon monoxide, and other products).

Some reactants may play different roles in their interactions with pesticide compounds, depending on the geochemical conditions. Metals and their complexes, for example, may react with pesticide compounds as hydrolysis catalysts (e.g., Mortland and Raman, 1967; Schowanek and Verstraete, 1991; Wan et al., 1994; Smolen and Stone, 1997; Huang and Stone, 2000), direct reductants (e.g., Castro and Kray, 1963, 1966; Mochida et al., 1977; Strathmann and Stone, 2001, 2002a, b), or bulk electron donors through electron-transfer agents such as hydroquinones (e.g., Tratnyek and Macalady, 1989; Curtis and Reinhard, 1994; Wang and Arnold, 2003). Most of what little information is available on how different metals and their complexes vary in their ability to promote transformations of pesticide compounds, however, focuses on their roles as direct reductants or hydrolysis catalysts (see references cited above); reduced iron appears to be the only metal that has been examined as a potential bulk electron donor in natural systems (Glass, 1972; Wang and Arnold, 2003).

A valuable framework for understanding the effects of chemical structure on reactivity is provided by the hard and soft acids and bases (HSAB) model, which classifies Lewis acids and bases as either "hard" or "soft." Hard acids (e.g., H<sub>3</sub>O<sup>+</sup>, Na<sup>+</sup>, Fe<sup>3+</sup>) and bases (e.g., OH<sup>-</sup>, CO<sub>3</sub><sup>2-</sup>, Cl<sup>-</sup>) are relatively small, exhibit low polarizability (and generally high electronegativity), and are more likely to form ionic bonds than covalent ones. Soft acids (e.g.,  $Cd^{2+}$ ,  $Hg^{2+}$ ,  $Br_2$ ) and bases (e.g.,  $HS^-$ ,  $S_2O_3^{2-}$ , I<sup>-</sup>, CN<sup>-</sup>) have the opposite characteristics (Fleming, 1976). Stated simply, the HSAB model posits that hard acids react most readily with hard bases, while soft acids react most readily with soft bases (Pearson, 1972). Thus, the soft base HS<sup>-</sup> reacts with the fumigant 1,2-dichloroethane (Figure 11) almost exclusively through nucleophilic substitution at the (soft) carbon bonded to halogen (Barbash and Reinhard, 1989b), while the harder OH<sup>-</sup> attacks the same compound primarily at one of the (hard) hydrogens, leading to dehydrochlorination (Walraevens et al., 1974). Similarly, for nucleophilic substitution reactions involving the thionate OPs (see Figure 10 for compound structures), reaction occurs primarily at one of the (soft) carbon atoms bonded to oxygen in the ester linkages when the attacking

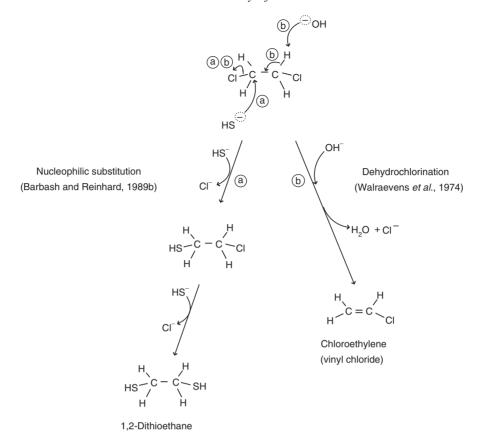


Figure 11 Principal reactions of the fumigant 1,2-dichloroethane with (a) bisulfide (Barbash and Reinhard, 1989b) and (b) hydroxide (Walraevens *et al.*, 1974) in aqueous solution.

species is HS<sup>-</sup> (Miah and Jans, 2001), but at the (hard) phosphorus atom when the attacking species is OH<sup>-</sup> (Smolen and Stone, 1997). Replacement of (soft) sulfur in thionate OPs with (hard) oxygen in the corresponding oxonate OPs further reduces the electron density on phosphorus, leading to higher rates of hydrolysis (Smolen and Stone, 1997).

Although the HSAB model has been criticized for being insufficiently quantitative (e.g., March, 1985), its predictions have been shown to be consistent with results from frontier molecular orbital calculations for a wide variety of reactions (Klopman, 1968; Fleming, 1976). Such calculations have, in turn, been shown to be useful for elucidating the effects of pesticide structure on reactivity (e.g., Katagi, 1992; Lippa and Roberts, 2002).

In addition to the nature of the "donor atom" (e.g., sulfur in bisulfide versus oxygen in hydroxide), other features that govern the hardness of a nucleophile—and thus the rates and mechanisms of its reaction with pesticide compounds—include the oxidation state of the donor atom and the hardness, size, and structure of the remainder of the molecule. These patterns have been shown to be evident in

reactivity trends observed, for example, among a variety of buffer anions and naturally occurring nucleophiles in their reactions with several haloaliphatic pesticide compounds (Barbash and Reinhard, 1989a; Roberts *et al.*, 1992; Barbash, 1993).

While most applications of the HSAB model have focused on neutral reactions, the model also applies to electron-transfer reactions. The abilities of different transition elements (or other reductants) to reduce a given pesticide compound are generally presumed to increase with their softness—that is, with their ability to donate electrons, a characteristic that is commonly quantified using one-electron reduction potentials (e.g., Schwarzenbach et al., 1993). Reactivity trends reported among different reduced metal cations, however (e.g., Strathmann and Stone, 2001; Mochida et al., 1977), do not precisely track the order of their reduction potentials (Dean, 1985). The relative propensities of different metals to reduce pesticide compounds are therefore influenced by other factors. Related work suggests that such factors include pH and the nature of the coordinating ligand (Strathmann and Stone, 2001, 2002a, b; Mochida et al., 1977).

Comparisons among different metals with regard to their ability to catalyze the hydrolysis of pesticide compounds appear to be limited (e.g., Mortland and Raman, 1967; Smolen and Stone, 1997; Huang and Stone, 2000). Dramatic decreases in reactivity that have been observed upon precipitation at higher pH suggest, however, that metals catalyze hydrolysis much more effectively as ions in solution than as solid-phase (hydr)oxide surfaces (Huang and Stone, 2000).

Ligands have long been known to exert substantial effects upon the solubility, adsorption, and reactivity of transition elements in the hydrologic system. (Indeed, biochemical evolution has taken great advantage of the latter phenomenon, as shown by the critical roles played by metalloenzymes in many metabolic activities.) Several studies have demonstrated the effects of ligand structure on the rates of reductive transformation of pesticide compounds by transition metals, either as dissolved species (e.g., Singleton and Kochi, 1967; Kochi and Powers, 1970; Mochida et al., 1977; Gantzer and Wackett, 1991; Strathmann and Stone, 2001, 2002a, b) or as part of the solid phase (e.g., Torrents and Stone, 1991). One of the studies of greatest relevance to understanding the effect of ligands on the reactivity of pesticide compounds under natural conditions involved an examination by Klecka and Gonsior (1984) of the reductive dehalogenation of polychloroalkanes by ferrous iron in solution. This work indicated that the rates of these reactions are either wholly dependent upon (chloroform, 1,1,1-trichloroethane), or greatly accelerated by (tetrachloromethane) the coordination of the iron with a porphyrin ring (hematin), relative to the rate when iron is coordinated only to water (Fe<sup>2+</sup>). Huang and Stone (2000) found that the three transition metal cations known to catalyze the hydrolysis of the carbamate insecticide dimetilan (Cu<sup>II</sup>, Ni<sup>II</sup>, and Zn<sup>II</sup>) exhibit strong affinities for nitrogen- and oxygen-donor ligands. Pb<sup>II</sup>, which did not catalyze this reaction, showed only a weak affinity for these ligands. As might have been expected, different ligands were found to cause varying degrees of catalytic activity for a given metal.

#### 9.15.3.4.4 Physical factors

Temperature. Because both the kinetic energy of molecules and the frequencies of their collisions increase with temperature, so do the rates of thermal reactions, including those that are biologically mediated. By contrast, the rate of photochemical conversion of a molecule from its ground state to an excited state is

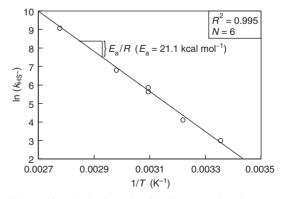
not dependent upon temperature. Overall rates of photochemical reaction may, however, exhibit either a positive or a negative dependence on temperature, as the net result of competition among activation, quenching, and reaction steps (Mill and Mabey, 1985). Nevertheless, the detection in Arctic regions of pesticides that exhibit gas-phase lifetimes of only a few days in the more temperate climates where they were likely to have been applied (Bidleman, 1999) demonstrates the importance of accounting for temperature variations, as well as the rapidity of long-range atmospheric transport (mentioned earlier), in predicting the persistence of these compounds in the atmosphere.

The dependence of thermal reaction rates on temperature is most commonly found to be in accordance with the Arrhenius equation

$$\ln(k) = \ln(A) - \frac{E_{a}}{RT}$$

where k is the rate constant for the rate-limiting step of the reaction of interest, A the Arrhenius preexponential factor,  $E_a$  the activation energy, R the universal gas constant, and T the temperature of reaction (K). As is evident from the form of this equation, the quantities  $E_a/R$  and ln(A) may be estimated from the slope and intercept, respectively, of an Arrhenius plot, that is, a linear regression of ln(k) versus 1/T (e.g., Figure 12). Arrhenius plots exhibiting a significant departure from linearity are usually interpreted to imply the simultaneous operation of more than one transformation mechanism, with different mechanisms dominating over different temperature ranges. Pesticides for which this phenomenon has been observed include 1,2-dibromo-3-chloropropane (Deeley et al., 1991) triasulfuron, and primisulfuron (Dinelli et al., 1998).

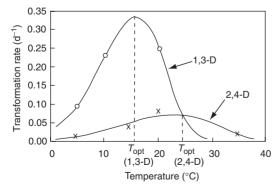
The Arrhenius relation will not be observed above the temperature at which the



**Figure 12** Arrhenius plot for the second-order rate constant (*k*<sub>HS</sub>-) for the nucleophilic displacement of bromide from 1,2-dibromoethane (EDB) by bisulfide ion (HS<sup>-</sup>). After Barbash (1993).

decomposition or, as may occur for enzymes, inactivation of one or more of the reactants occurs  $(T_{\text{max}})$ . Indeed, adherence to this relation at temperatures well above  $T_{\text{max}}$  for most microorganisms has been used as evidence for an abiotic, rather than a biologically mediated mechanism of transformation (Wolfe and Macalady, 1992). For biotransformations, the Arrhenius equation also fails to describe the temperature dependence of reaction rates below the temperature at which biological functions are inhibited  $(T_{\min})$ , and above the temperature of maximum transformation rate  $(T_{\text{opt}})$ . An empirical equation introduced by O'Neill (1968) may be used to estimate the rates of biotransformation as a function of ambient temperature,  $T_{\min}$ ,  $T_{\text{opt}}$ ,  $T_{\max}$  (in this case, the lethal temperature),  $\vec{E_a}$ , and the maximum biotransformation rate  $(\mu_{\text{max}})$ . Because of the complexity of biochemical systems and the myriad of different structures encompassed by pesticide compounds,  $T_{\min}$ ,  $T_{\text{opt}}$ ,  $T_{\max}$ ,  $E_{\text{a}}$ , and  $\mu_{\rm max}$  are all likely to vary among different compounds, microbial species, and geochemical settings (e.g., Gan et al., 1999, 2000). However, Vink et al. (1994) demonstrated the successful application of the O'Neill function to describe the temperature dependence of biotransformation for 1,3-dichloropropene and 2,4-D in soils (Figure 13).

Although the dependence of reaction rates on temperature has been well known for over a century (Moore and Pearson, 1981), the temperatures at which transformation half-lives are measured are often not reported, either by the original publications or in data compilations (e.g., Nash, 1988; USDA/ARS, 1995; Pehkonen and Zhang, 2002). Similarly, as noted by Barbash and Resek (1996), the effects of temperature variations on transformation rates are rarely incorporated into simulations of



**Figure 13** Variations in the rates of biotransformation of 1,3-dichloropropene (1,3-D, circles) and 2,4-D (crosses) with temperature in soils, fitted to the O'Neill function. Reproduced by permission of Wiley on behalf of the SCI from Vink *et al.* (1994).

pesticide fate in the hydrologic system. Several studies, however, have demonstrated the importance of adjusting transformation rates for seasonal and depth-related variations in temperature when predicting pesticide persistence (Watson, 1977; Padilla et al., 1988; Wu and Nofziger, 1999; Beulke et al., 2000). As is evident from the Arrhenius equation, the adjustment of pesticide transformation rates for variations in temperature requires the availability of data on  $E_a$  for the compound and setting of interest. Compilations of  $E_a$  values appear to be rare in the literature, but a few summaries are available for the transformations of a variety of herbicides (Nash, 1988; Smith and Aubin, 1993), adjuvants, and fumigants (Barbash, 1993), as well as for the activity of soil enzymes known to effect pesticide transformations (Wu and Nofziger, 1999). E<sub>a</sub> values—or data from which they may be computed—are currently available for at least 83 pesticide compounds in the published literature (Barbash, unpublished compilation).

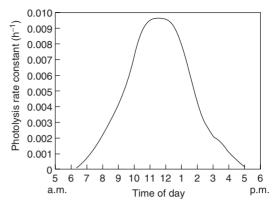
Soil moisture content. Rates of pesticide transformation in soils have usually been found to increase with moisture content up to the "field capacity" of the soil (e.g., Burnside and Lavy, 1966; Roeth et al., 1969; Walker, 1974; Anderson and Dulka, 1985; Walker, 1987; Cink and Coats, 1993). (Field capacity is the amount of water remaining in a soil after the rate of gravity drainage becomes negligible.) This dependence has been described through the use of an empirical equation, introduced by Walker (1974), that expresses transformation half-life as an inverse exponential function of soil moisture content (up to field capacity). The Walker equation has been used to quantify the effects of soil moisture on the rates of transformation of atrazine (Rocha and Walker, 1995), propyzamide, napropamide (Walker, 1974), and at least 25 other pesticide compounds (Gottesbüren, 1991). Similarly, Parker and Doxtader (1983) found that the rate of transformation of 2,4-D in a sandy loam increased with decreasing soil moisture tension, but observed an exponential relation between the two variables that was different from that implied by the Walker equation.

The dependence of pesticide transformation rates on soil moisture is commonly assumed to reflect the influence of water content on biotransformation. For example, Parker and Doxtader (1983) attributed the moisture dependence of 2,4-D transformation rates to two different effects of reduced soil moisture on biological processes, that is, (1) reduced activity of microbial populations and (2) higher pesticide concentrations, which have been shown by other investigators (e.g., Cink and Coats, 1993)

to inhibit microbial degradation. For soil moisture contents above field capacity, however, this relation might not be observed, especially for aerobic transformations that may be inhibited in saturated soils following the consumption of dissolved oxygen. Abiotic factors may also be involved, since a direct relation between pesticide transformation rates and soil moisture has been observed in sterile soils, as well (Anderson and Dulka, 1985). Furthermore, some nonbiological processes may exhibit the opposite effect; both the Lewis and Brønsted acidity of mineral surfaces—and thus their tendency to promote the oxidation or acidcatalyzed reactions of pesticide compounds, respectively—are enhanced with decreasing soil moisture (Voudrias and Reinhard, 1986).

Interactions among temperature, moisture, and soil texture. The effects of variations in temperature and moisture content on the rates of pesticide transformation in soil show a complex interdependence, the nature of which may vary among different compounds for the same soil, as well as among different soils for the same compound (Walker, 1974; Nash, 1988; Baer and Calvet, 1999). Equations used to describe the simultaneous effects of temperature and soil moisture on pesticide transformation rates have been reported by Parker and Doxtader (1983) and Dinelli et al. (1998, 2000). In a comprehensive review of 178 studies that compared observed pesticide concentrations in soils with those predicted using a pesticide persistence model, Beulke et al. (2000) demonstrated the importance of accounting for spatial and temporal variations in temperature and moisture in estimating the rates of pesticide transformation. Interactions between abiotic and biological factors are likely to be responsible for the observation that the nature of the relation between soil moisture and the rates of pesticide transformation may, in turn, depend upon soil texture (e.g., Rocha and Walker, 1995; Gan et al., 1999). Rocha and Walker (1995) also observed that the effect of temperature on atrazine transformation could be a function of soil texture, as well.

Solar energy input. For pesticide compounds that undergo phototransformation in natural waters, the rate of reaction is controlled by a number of factors that affect the amount of light energy reaching the reactant(s) of interest. These include the "irradiance," or the rate of energy input from the Sun (which, in turn, is controlled in part by latitude, season, and time of day) at the wavelengths of maximum light absorption for each reactant, as well as turbidity, color, and depth within the water body of interest. While the presence of suspended solids is generally presumed to reduce photolysis rates



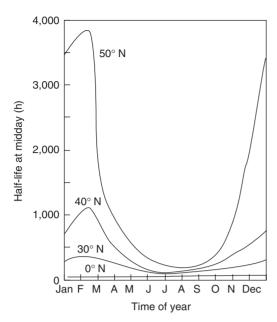
**Figure 14** Dependence of the rate constant for the photolysis of 2,4-D butoxyethyl ester (in water at 28 °C) on the time of day in the southern United States. Reproduced by permission of the American Chemical Society from Zepp *et al.* (1975).

in surface water through light attenuation, in some instances the presence of suspended sediments has been observed to increase the rates of these reactions. This phenomenon has been attributed to forward scattering of the incident light by the suspended particles, which can result in an increase in the light path length (Miller and Zepp, 1979; Mill and Mabey, 1985). The effects of various physical and chemical factors on the rates of photochemical transformation of pesticide compounds have been summarized by Mill and Mabey (1985) and Harris (1990b). Zepp et al. (1975) presented graphical illustrations of how the rate of 2,4-D butoxyethyl ester photolysis varies with time of day (in Athens, GA; Figure 14), season, and latitude in the Northern Hemisphere (Figure 15).

#### 9.15.3.4.5 Geochemical environment

As is the case for its physical properties, the geochemical characteristics of the reaction medium can also influence the rates and mechanisms of pesticide compound transformation in the hydrologic system, as well as the health and activity of the organisms capable of transforming these compounds. Such characteristics include redox conditions (discussed earlier), pH, ionic strength, the structure and concentrations of any surface-active substances (SAS), solvents or ligands that may be present, and the chemical properties of any interfaces with which the reactants may come in contact.

pH. Changes in pH can affect the rates of pesticide compound transformation in both direct and indirect ways. Direct effects arise from the fact that shifts in pH reflect changes in the concentrations of two potentially important reactants that are present in all aqueous



**Figure 15** Dependence of the half-life for the photolysis of 2,4-D butoxyethyl ester (in water at 28 °C) on season and northern latitude. Reproduced by permission of the American Chemical Society from Zepp *et al.* (1975).

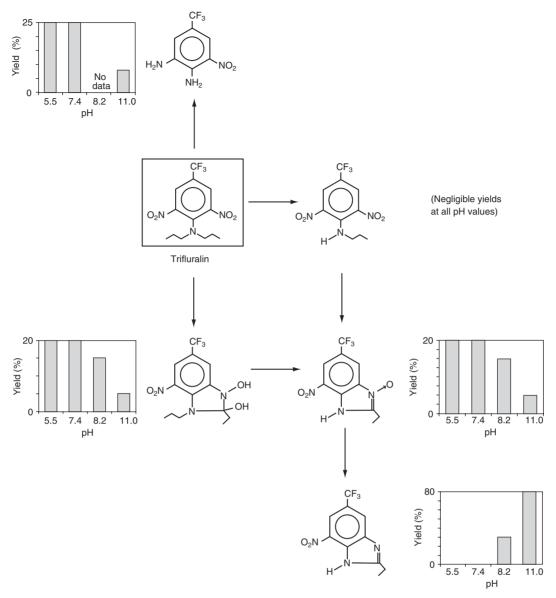
solutions, that is, H<sub>3</sub>O<sup>+</sup> and OH<sup>-</sup>. However, pH changes may also exert substantial indirect effects on pesticide transformations, through their influence on biological activity (e.g., Mallat and Barceló, 1998), the surface properties of reactive natural solids such as manganese oxides (Baldwin et al., 2001) and clays (Voudrias and Reinhard, 1986), and the concentrations of other reactants. For pesticide compounds that are Brønsted acids or bases, such as the sulfonylurea herbicides (Smith and Aubin, 1993), variations in pH may influence transformation rates in solution if the reactivities of the conjugate acid and base are substantially different from one another.

Even if the aqueous concentration of a pesticide compound is independent of pH, however (as is the case for most parent compounds), its transformation rate may still vary with changes in pH if the attacking species is a Brønsted acid or base. In such instances, the pH dependence of the reaction rate will parallel that of the attacking species concentration. For pesticide compounds, this effect has been reported for nucleophilic substitution reactions involving H<sub>3</sub>O<sup>+</sup>, OH<sup>-</sup> (e.g., Mabey and Mill, 1978), and HS<sup>-</sup> (Haag and Mill, 1988b; Roberts et al., 1992; Lippa and Roberts, 2002), for reduction (Strathmann and Stone, 2002a, b; Wang and Arnold, 2003) or hydrolytic catalysis by divalent metal cations (Huang

and Stone, 2000), and for reduction by model compounds employed to mimic the electrontransfer capabilities of hydroquinone moieties found in NOM (Tratnyek and Macalady, 1989; Curtis and Reinhard, 1994). Indeed, the latter observation may explain why the reduction of methyl parathion in anoxic sediments was reported by Wolfe et al. (1986) to occur more rapidly under alkaline conditions (8 < pH < 10) than under acidic conditions (2 < pH < 6). The relative rates among competing photochemical transformations for individual pesticide compounds may also shift with pH. Crosby and Leitis (1973), for example, observed pH-related shifts in the yields of different products from the aqueous photolysis of trifluralin, both in the presence and the absence of soil (Figure 16).

The overall rate at which a pesticide compound undergoes hydrolysis in water represents the sum of the rates of the acid-catalyzed, neutral, and base-catalyzed processes (Mabey and Mill, 1978). For those pesticide compounds that react only with H<sub>2</sub>O, the rate of hydrolysis is independent of pH (e.g., McCall, 1987; Hong et al., 2001). Some pesticide compounds, however, react with more than one of the three species of interest (H<sub>3</sub>O<sup>+</sup>, H<sub>2</sub>O, and/or OH<sup>-</sup>), resulting in a pattern of pH dependence that may display an abrupt shift above or below a particular threshold pH value (Mabey and Mill, 1978; Schwarzenbach et al., 1993). Few compilations of these threshold parameters appear to be available for pesticide compounds (Mabey and Mill, 1978; Mabey et al., 1983; Roberts et al., 1993; Schwarzenbach et al., 1993), but individual values may sometimes be inferred from published data (e.g., Zepp et al., 1975; Burlinson et al., 1982; Bank and Tyrrell, 1984; Weintraub et al., 1986; Lightfoot et al., 1987; Cline and Delfino, 1989; Jeffers et al., 1989; Lee et al., 1990; Ngabe et al., 1993). Other results suggest that these threshold parameter values may vary with temperature (Lightfoot et al., 1987).

The dependence of transformation rate on pH is not always consistent among pesticides within the same chemical class. For example, while the hydrolysis reactions of most OP (Konrad and Chesters, 1969; Konrad et al., 1969; Mabey and Mill, 1978) and carbamate insecticides (Wolfe et al., 1978) are primarily basecatalyzed, both diazinon (Konrad et al., 1967) and carbosulfan (Wei et al., 2000) are also subject to the acid-catalyzed reaction. Summaries of the pH dependence of hydrolysis rates for a variety of pesticides have been provided by Mabey and Mill (1978), Bollag (1982), Schwarzenbach et al. (1993), and Barbash and Resek (1996).



**Figure 16** Effects of pH on the yields of different products during the photolysis of trifluralin in summer sunlight (Davis, CA) in water, either with or without soil present. For purposes of display, vertical axis for each product is normalized to the maximum yield for that compound, rather than to 100%. Yields among products at each pH value sum to <100% because data for minor products are not shown. After Crosby and Leitis (1973).

Several authors have combined the Arrhenius equation with kinetic equations reflecting the pH dependence of reaction rates to quantify the simultaneous dependence of pesticide transformation rates on temperature and pH (e.g., Lightfoot *et al.*, 1987; Liqiang *et al.*, 1994; Dinelli *et al.*, 1997). Other work has demonstrated the extent to which  $E_a$  values for pesticide hydrolysis vary, if at all, with pH (Lee *et al.*, 1990; Smith and Aubin, 1993; Dinelli *et al.*, 1997, 1998).

Most of what is known about the effects of pH on the rates of pesticide transformation in

aqueous solution has been learned from laboratory studies employing buffers to stabilize pH. However, since they are Brønsted acids and bases, pH buffers may also accelerate these reactions—or cause shifts in the relative rates of different transformation mechanisms—compared with what occurs in unbuffered solution (Li and Felbeck, 1972; Burlinson *et al.*, 1982; Barbash and Reinhard, 1989a, 1992b; Deeley *et al.*, 1991; Smolen and Stone, 1997). Such effects, though, are not observed for all pesticide compounds (Hemmamda *et al.*, 1994; Kochany and Maguire, 1994; Smolen and Stone, 1997;

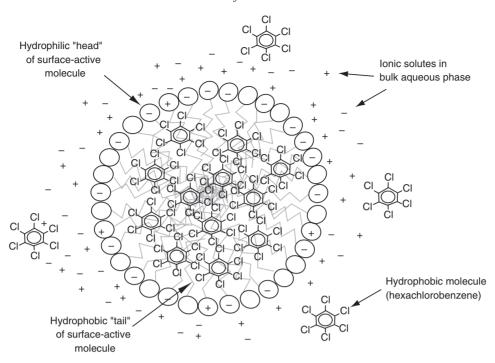
Hong et al., 2001). Indeed, the absence of buffer effects has been used as evidence for unimolecular reaction mechanisms (Bank and Tyrrell, 1984). The varying tendencies of different buffers to accelerate hydrolysis and dehydrohalogenation consistent are reactivity trends predicted by the HSAB model (Barbash, 1993) and, for hydrolysis, may be predicted quantitatively using a method introduced by Perdue and Wolfe (1983). Relatively few laboratory studies have accounted for buffer effects (e.g., Li and Felbeck, 1972; Burlinson et al., 1982; Miles and Delfino, 1985; Barbash and Reinhard, 1989a, 1992b; Smolen and Stone, 1997), but failing to make such corrections may lead to overestimates in the rates at which these reactions are likely to occur in natural waters.

Ionic strength. Ionic strength is known to influence some chemical reactions, with both the magnitude of the effect and its direction (i.e., acceleration versus inhibition) depending upon the nature of the reaction in question. The effects of ionic strength on pesticide transformations are of particular interest in saline environments such as coastal waters where pesticides are applied for aquaculture, or estuaries into which significant loads of pesticides are discharged by rivers that drain extensive agricultural (Pereira et al., 1990; Larson et al., 1995; Hainly and Kahn, 1996; Clark and Goolsby, 2000; Lippa and Roberts, 2002; Hladik et al., 2005) and nonagricultural areas (Bondarenko et al., 2004). Transition-state theory predicts that the effects of ionic strength on reaction rates will be smallest for neutral reactants, and become more pronounced with increasing ionic charge on the reactants (Lasaga, 1981). This is consistent with observations regarding the effects of ionic strength on the rates of hydrolysis of pesticide compounds over the range of salinities encountered in most natural waters. As predicted by transition-state theory, these effects have been found to be minor over the pH range (if any) within which a given pesticide compound is subject only (or primarily) to reaction with H<sub>2</sub>O (Barbash and Reinhard, 1992b; Liqiang et al., 1994; Bondarenko et al., 2004), but substantial both at higher pH for those compounds that are subject to base catalysis (Miles and Delfino, 1985; Bondarenko et al., 2004) and at lower pH for those subject to acid catalysis (Wei et al., 2000). Also consistent with transition-state theory is the observation by Miles and Delfino (1985) that the effect of salt concentration on the rate of aldicarb sulfone hydrolysis is more pronounced (on a molar basis) for the divalent Ca<sup>2+</sup> than for the monovalent Na<sup>+</sup>. The effects of ionic strength on photochemical

reactions do not appear to be extensively documented (e.g., Mill and Mabey, 1985), but Walse et al. (2004) observed a significant increase in the rate of photolysis of the insecticide fipronil upon the addition of 3% NaCl, suggesting that the rate of this reaction is likely to be higher in marine waters (which typically have salinities of  $\sim 3.5\%$ ) than in freshwater environments. Ionic strength may also affect pesticide persistence through its influence on the activity of the organisms responsible for biotransformations (Bondarenko et al., 2004).

Concentrations and structure of SAS. SAS that may be present in the hydrologic system either dissolved in the aqueous phase or as part of the soil—may influence the rates and mechanisms of pesticide transformation. These compounds include fatty acids, polysaccharides, humic substances, and other forms of NOM (Thurman, 1985), as well as the surface-active agents (or "surfactants") commonly used in detergents or as adjuvants in commercial pesticide formulations. All SAS share the common property of "amphiphilicity," that is, the ability to associate simultaneously with both polar and nonpolar chemical species in aqueous solution. This property arises from the dual nature of their chemical structure, one portion of the molecule being relatively hydrophilic (and often ionic) and another portion being more hydrophobic. In aqueous solution, these compounds exhibit a tendency to self-associate into assemblages known as "submicellar aggregates" at low concentrations, and "micelles" (Figure 17) above a chemical-specific level (the "critical micelle concentration"). Micelles consist of an inner core comprised of the more hydrophobic portions of the SAS molecules, surrounded by an outer layer comprised of their more hydrophilic portions (Fendler and Fendler, 1975).

When SAS are present in solution, pesticide compounds partition between the bulk aqueous solution and the (sub)micellar phase (Figure 17). This partitioning may affect the overall rates and products of transformation of these compounds if their rates of reaction in the (sub)micellar phase are significantly different from those in the aqueous phase (Barbash, 1987; Macalady and Wolfe, 1987; Barbash and Resek, 1996). In some cases, relatively minor variations in SAS structure can have substantial impacts on pesticide transformation rates (Kamiya et al., 1994). Even if reaction rates are not substantially different in the (sub)micellar phase, however, the presence of SAS may modify reaction rates in solution for sparingly soluble pesticide compounds by simply increasing their dissolved concentrations, as may occur in the presence of polar solvents (e.g., Barbash and Reinhard, 1989a; Schwarzenbach et al.,



**Figure 17** Cross-sectional view of the self-association of surface-active molecules into an idealized micelle. Hydrophobic portion of each surface-active molecule shown as a jagged line and hydrophilic portion shown as a circle. Hydrophobic pesticide molecules, represented by the fungicide hexachlorobenzene, will tend to accumulate within the hydrophobic core of the micelle at a higher concentration than in the bulk aqueous phase. Ionic species (e.g., hydroxide ion) will show the opposite distribution. After Fendler and Fendler (1975).

1993; Wei et al., 2000). Rates of biotransformation may be either increased or decreased by partitioning into a (sub)micellar phase, depending upon the effect of the particular SAS on bioavailability, and the nature of the microorganisms involved (Guha and Jaffé, 1996).

The influences of NOM—either in aqueous solution or in the soil phase—on the rates of transformation of pesticide compounds in water are consistent with general principles regarding the effects of SAS on chemical reactions. Because the polar regions of most NOM are either neutral or possess a negative charge, previous research suggests that the presence of NOM in natural waters is likely to accelerate the reactions of pesticide compounds with cations, have a negligible effect on their rates of reaction with neutral species, and inhibit their rates of attack by anions—and that these effects will increase with increasing NOM concentration (Barbash, 1987; Macalady and Wolfe, 1987). These trends are precisely what has been observed for the transformations of pesticide compounds by acid-catalyzed (Li and Felbeck, 1972; Khan, 1978), neutral (Macalady and Wolfe, 1985), and base-catalyzed hydrolysis (Perdue and Wolfe, 1982; Macalady and Wolfe, 1985; Noblet et al., 1996) in the presence of either dissolved or solid-phase NOM. The

anticipated effects of SAS on the rates of other reactions that may transform pesticide compounds in natural waters (i.e., substitution reactions with other nucleophiles, dehydrohalogenation, reductive dehalogenation, and free-radical transformations) were reviewed by Barbash (1987).

Interfacial effects. The rates and mechanisms of pesticide compound transformation (both biotic and abiotic) at interfaces in the hydrologic system (air/water, water/solid, and solid/ air) are often markedly different from those in the adjacent bulk phases (e.g., Barbash and Resek, 1996). The influence of the air/water interface on these reactions is likely to be most important within the surface microlayer of surface waters, where the more hydrophobic pesticide compounds are likely to concentrate (Zepp et al., 1975)—as alcohols, hydrocarbons, carotenoid pigments, chlorophylls, fatty acids, fatty acid esters, and other naturally derived SAS are known to do (Parsons and Takahashi, 1973). The gas/solid interface is likely to exert the greatest influence on reactivity at the surfaces of dry soils and plants, or in the atmosphere, where surface-catalyzed reactions of volatile halogenated compounds, including the fumigant methyl bromide, can deplete atmospheric ozone. Among the three principal

types of interfaces in the hydrologic system, however, the solid/liquid interface appears to have received the most attention regarding this topic, and is therefore the main focus of the following discussion.

The presence of natural solids can significantly modify the rates of transformation in aqueous systems—relative to the rates observed in homogeneous solution—for many pesticide compounds, but may have little effect on others (Barbash and Resek, 1996). Factors that can influence the rates and mechanisms of transformation of pesticide compounds at the water/solid interface include the structure of the compound of interest (e.g., Torrents and Stone, 1991; Baldwin et al., 2001), the composition and surface structure of the mineral phase (e.g., Kriegman-King and Reinhard, 1992; Wei et al., 2001; Carlson et al., 2002), the solid-phase organic-carbon content (e.g., Wolfe and Macalady, 1992), and the characteristics, health, and size of the resident microbial community.

Most of the ways in which natural water/solid interfaces influence the rates of transformation of pesticide compounds, however, are consistent with the various effects of related chemical species on these reactions in homogeneous solution, discussed in preceding sections. Russell et al. (1968), for example, observed that the hydrolysis of atrazine at low pH was greatly accelerated in suspensions of montmorillonite clay, relative to the rate of reaction in homogeneous solution at the same pH. The authors attributed this effect to the acid catalysis of the reaction by the clay surface, which exhibited a pH that was considerably lower (by as much as 3–4 pH units) than that of the bulk solution. As noted previously, the sorption of pesticide compounds to soil organic matter has been observed to influence the rates of their hydrolysis in the same manner as might be expected from the association of these compounds with SAS in solution, leading to an acceleration of the acid-catalyzed process (Li and Felbeck, 1972), a negligible effect on the neutral process, and an inhibition of the basecatalyzed process (Macalady and Wolfe, 1985).

In addition, several naturally occurring metal oxides exhibit semiconducting properties that may catalyze the photochemical production of hydroxyl and hydroperoxyl radicals in aqueous solution—species that, as noted earlier, can react with pesticide compounds (Zepp and Wolfe, 1987). Chemical structures located at the surfaces of natural solids may also participate in pesticide transformation reactions as Brønsted bases, oxidants (e.g.,

Voudrias and Reinhard, 1986), reductants (e.g., Wolfe *et al.*, 1986), hydrolysis catalysts (Wei *et al.*, 2001), complexing agents (e.g., Torrents and Stone, 1991), or sources of protons for hydrogen bonding (e.g., Armstrong and Chesters, 1968).

Rates of pesticide transformation may be either directly or inversely related to the amount of NOM in the solid phase, depending upon the reaction in question. The common observation of higher transformation rates in more organic-rich soils may result from either enhanced microbial activity in the presence of more abundant NOM (e.g., Veeh et al., 1996) or, in the case of reductive transformations in sterile soils, higher concentrations of biogenic reductants associated with the NOM (Wolfe and Macalady, 1992). By contrast, the inverse relations that have been reported between NOM and pesticide transformation rates are believed to be caused by substantial decreases in the rates of some reactions in the sorbed phase, relative to the dissolved phase (e.g., Graetz et al., 1970; Ogram et al., 1985; Zepp and Wolfe, 1987; Lartiges and Garrigues, 1995; Walse et al., 2002). Indeed, with regard to biotransformations, it is generally assumed that sorption reduces the bioavailability of pesticide compounds (e.g., Zhang et al., 1998). Phototransformations have also been found to occur either faster or more slowly in the sorbed phase, depending upon the substrate structure and the nature of the solid phase (Mill and Mabey, 1985).

## 9.15.3.5 Effects of Transformations on Environmental Transport and Fate

As might be expected, the transformation of a pesticide can generate products with partitioning characteristics that are substantially different from those of the parent compound. For example, the hydrolysis of 1,3-dichloropropene (Figure 6) and EDB (Weintraub et al., 1986; Syracuse Research Corporation, 1988; USDA/ ARS, 1995), as well as the hydration of acrolein (Bowmer and Higgins, 1976), all generate reaction products that are much less volatile—and more water-soluble—than their parent compounds. Similarly, the herbicide chlorthal-dimethyl (dacthal, or DCPA), a relatively hydrophobic dimethyl ester, undergoes transformation in soil to yield progressively more mobile products as it hydrolyzes first to a "halfacid" ester intermediate, and thence to the diacid, tetrachloroterephthalic acid (Ando, 1992; USEPA, 1992; USDA/ARS, 1995). Indeed, one of the principal strategies employed by living

The Future 33

organisms for detoxifying xenobiotic compounds is to convert them—typically through either oxidation or hydrolysis—into products that are more water-soluble, and thus more readily excreted (Coats, 1991).

Neutral reactions do not always lead to an increase in the mobility of pesticide compounds in the hydrologic system, however. For example, for each of several chloroacetamide herbicides, the nucleophilic displacement of chloride by bisulfide has been observed to generate a product that in each case is less water-soluble than the parent compound, with the solubilities of the products decreasing in the same order as those of their parent compounds (Stamper et al., 1997). Atrazine hydrolyzes to form hydroxyatrazine, which is less water-soluble than its parent compound (Erickson and Lee, 1989; Bayless, 2001), and exhibits a nearly 20-fold greater affinity for soil organic matter (based on  $K_{oc}$ ) than atrazine (Moreau and Mouvet, 1997). An early explanation for the latter phenomenon (Armstrong et al., 1967) suggested that because the replacement of the chlorine atom on atrazine with a hydroxyl group raises the p $K_a$  of the substituted amino groups on the molecule, this also increases its tendency to form hydrogen bonds with soil surfaces.

The oxidation of pesticide compounds usually generates products with aqueous mobilities that are either similar to or greater than that of the parent compound. The oxidation of aldicarb, for example, produces aldicarb sulfoxide and aldicarb sulfone, both of which have lower  $K_{\rm oc}$  values than aldicarb (Moye and Miles, 1988). Similarly, because most phototransformations involve either the hydrolysis or oxidation of the parent compound, they yield products that are generally more polar (Mill and Mabey, 1985), and thus more water-soluble than the parent compound. Reduction reactions, by contrast, may result in products that are less water-soluble than their parent compound. Examples include the reduction of aldicarb sulfoxide to aldicarb (Miles and Delfino, 1985; Lightfoot et al., 1987) and the reduction of phorate sulfoxide to phorate (Coats, 1991). The reactivity of transformation products may be either higher or lower than that of their parent compounds. However, those in the former category (i.e., reactive intermediates) are, of course, much less likely to be detected in the hydrologic system than more stable products.

#### **9.15.4** THE FUTURE

Future progress in understanding the geochemistry and biological effects of pesticide

compounds will be fundamentally dependent upon the availability of more detailed information on the temporal and spatial patterns of application and occurrence of these compounds, especially in nonagricultural settings. However, while the spatial and temporal distributions of their sources differ considerably from those of other contaminants, most of the uncertainties that beset our current knowledge of the geochemistry and biological effects of pesticide compounds are essentially identical to those that pertain to industrial solvents, petroleum hydrocarbons, fire-fighting chemicals, personal care products, pharmaceuticals, mining wastes, and the other chemical effluvia of modern life. As with these and other anthropogenic contaminants, predictions regarding the transport, effects, and fate of pesticide compounds in natural waters must take more explicit account of a variety of complex phenomena that have received comparatively limited attention in such assessments to date. These include spray drift, large-scale atmospheric transport, preferential transport in the vadose and saturated zones, nonlinear sorption, time-dependent uptake by soils, endocrine disruption, toxicological interactions among pesticides and other contaminants present in mixtures, the effects of temperature and moisture content on transformation rates, and the transport, fate, and biological effects of transformation products and adjuvants. Until significant progress is achieved in understanding these phenomena and accounting for the magnitude, timing, and spatial distributions of pesticide and adjuvant use and occurrence, the full implications of the ongoing release of these compounds into the Earth's ecosystems will remain unknown.

#### **ACKNOWLEDGMENTS**

Although this chapter officially lists only one author, the assistance of several valued colleagues was indispensable to its production. The author would therefore like to thank both the editor for this volume, Professor Barbara Sherwood-Lollar, and the series editor, Mabel Peterson, for their incredible patience in awaiting completion of the original version. In addition, the author owes an enormous debt of gratitude to two USGS colleagues, Drs. Paul Capel and Mark Sandstrom, for having provided extremely thorough, insightful, and helpful reviews of both the original and current version of this chapter. The author also thanks the staff at the USGS library in Menlo Park, CA, for having provided copies of so many papers in such a timely manner, and many other colleagues-including Yvonne Roque and Drs. Lynn Roberts, Lisa Nowell, Bill Ball, Markus Flury, Peter Jeffers, Werner Haag, Jim Tesoriero, Farla Kaufman, and Alex Lu—for providing valuable assistance.

#### REFERENCES

- Adrian N. R. and Suflita J. M. (1990) Reductive dehalogenation of a nitrogen heterocyclic herbicide in anoxic aquifer slurries. *Appl. Environ. Microb.* **56**(1), 292–294.
- Agertved J., Rügge K., and Barker J. F. (1992) Transformation of the herbicides MCPP and atrazine under natural aquifer conditions. *Ground Water* 30(4), 500–506.
- Ahmed A. E., Kubic V. L., Stevens J. L., and Anders M. W. (1980) Halogenated methanes: metabolism and toxicity. Fed. Proc. 39(13), 3150–3155.
- Alavanja M. C. R., Dosemeci M., Samanic C., Luvin J., Lynch C. F., Knott C., Barker J., Hoppin J. A., Sandler D. P., Cobie J., Thomas K., and Blair A. (2004) Pesticides and lung cancer risk in the agricultural health study cohort. Am. J. Epidemiol. 160(9), 876–885.
- Alexander M. (1981) Biodegradation of chemicals of environmental concern. Science 211(4478), 132–138.
- Anderson J. J. and Dulka J. J. (1985) Environmental fate of sulfometuron methyl in aerobic soils. J. Agric. Food Chem. 33(4), 596–602.
- Anderson T. D. and Lydy M. J. (2002) Increased toxicity to invertebrates associated with a mixture of atrazine and organophosphate insecticides. *Environ. Toxicol. Chem.* 21(7), 1507–1514.
- Ando C. M. (1992) Survey for Chlorthal-Dimethyl Residues in Well Water of Seven California Counties. State of California Environmental Protection Agency, EH-92-01, Sacramento, CA.
- Anway M. D., Cupp A. S., Uzumcu J., and Skinner M. K. (2005) Epigenetic transgenerational actions of endocrine disruptors and male fertility. *Science* 308(5727), 1466– 1469.
- Armstrong D. E. and Chesters G. (1968) Adsorption catalyzed chemical hydrolysis of atrazine. *Environ. Sci. Technol.* **2**(9), 683–689.
- Armstrong D. E., Chesters G., and Harris R. F. (1967) Atrazine hydrolysis in soil. *Soil Sci. Soc. Am. Proc.* **31**, 61–66.
- Atkins P. W. (1982) *Physical Chemistry*, 2nd edn. W.H. Freeman, San Francisco, CA.
- Atkinson R., Guicherit R., Hites R. A., Palm W., Seiber J. N., and de Voogt P. (1999) Transformations of pesticides in the atmosphere: a state of the art. *Water Air Soil Pollut.* **115**, 219–243.
- Bacci E., Calamari D., Gaggi C., and Vighi M. (1990) Bioconcentration of organic chemical vapors in plant leaves: experimental measurements and correlation. *Environ. Sci. Technol.* 24(6), 885–889.
- Baer U. and Calvet R. (1999) Fate of soil applied herbicides: experimental data and prediction of dissipation kinetics. *J. Environ. Qual.* **28**, 1765–1777.
- Baldwin D. S., Beattie J. K., Coleman L. M., and Jones D. R. (2001) Hydrolysis of an organophosphate ester by manganese dioxide. *Environ. Sci. Technol.* **35**(4), 713–716.
- Bank S. and Tyrrell R. J. (1984) Kinetics and mechanism of alkaline and acidic hydrolysis of aldicarb. *J. Agric. Food Chem.* **32**(6), 1223–1232.
- Barbash J. E. (1987) The effect of surface-active compounds on chemical reactions of environmental interest in natural waters. *Prep. Ext. Abstr. Am. Chem. Soc. Div. Environ. Chem.* 27(2), 58–61.
- Barbash J. E. (1993) Abiotic reactions of halogenated ethanes and ethylenes with sulfide, nitrate and pH-buffer anions in aqueous solution. PhD Dissertation,

- Department of Environmental Science and Engineering, Stanford University, Stanford, CA.
- Barbash J. E. and Reinhard M. (1989a) Reactivity of sulfur nucleophiles toward halogenated organic compounds in natural waters. In *Biogenic Sulfur in the Environment* (eds. E. S. Saltzman and W. J. Cooper), ACS Symp. Ser. American Chemical Society, Washington, DC, vol. 393, pp. 101–138.
- Barbash J. E. and Reinhard M. (1989b) Abiotic dehalogenation of 1,2-dichloroethane and 1,2-dibromoethane in aqueous solution containing hydrogen sulfide. *Environ. Sci. Technol.* 23(11), 1349–1358.
- Barbash J. E. and Reinhard M. (1992a) Abiotic reactions of halogenated ethanes and ethylenes in buffered aqueous solutions containing hydrogen sulfide. *Prep. Ext. Abstr. Am. Chem. Soc. Div. Environ. Chem.* **32**(1), 670–673.
- Barbash J. E. and Reinhard M. (1992b) The influence of pH buffers and nitrate concentration on the rate and pathways of abiotic transformation of 1,2-dibromoethane (EDB) in aqueous solution. *Prep. Ext. Abstr. Am. Chem. Soc. Div. Environ. Chem.* 32(1), 674–677.
- Barbash J. E. and Resek E. A. (1996) *Pesticides in Ground Water—Distribution, Trends, and Governing Factors*. CRC Press, Boca Raton, FL, 588pp.
- Barbash J. E., Thelin G. P., Kolpin D. W., and Gilliom R. J. (1999) Distribution of Major Herbicides in Ground Water of the United States. US Geol. Surv. Water-Resour. Inv. Report 98–4245, 57pp. (http://ca.water.usgs.gov/pnsp/rep/wrir984245/).
- Baxter R. M. (1990) Reductive dechlorination of certain chlorinated organic compounds by reduced hematin compared with their behaviour in the environment. *Chemosphere* **21**(4–5), 451–458.
- Bayless E. R. (2001) Atrazine retention and degradation in the vadose zone at a till plain site in central Indiana. *Ground Water* **39**(2), 169–180.
- Belden J. B. and Lydy M. J. (2000) Impact of atrazine on organophosphate insecticide toxicity. *Environ. Toxicol. Chem.* **19**(9), 2266–2274.
- Bell E. M., Hertz-Picciotto I., and Beaumont J. J. (2001) A case-control study of pesticides and fetal death due to congenital anomalies. *Epidemiology* 12, 148–156.
- Beulke S., Dubus I. G., Brown C. D., and Gottesbüren B. (2000) Simulation of pesticide persistence in the field on the basis of laboratory data—a review. *J. Environ. Qual.* **29** 1371–1379
- Beynon K. I., Stoydin G., and Wright A. N. (1972) A comparison of the breakdown of the triazine herbicides cyanazine, atrazine and simazine in soils and in maize. *Pest. Biochem. Physiol.* **2**, 153–161.
- Bidleman T. F. (1999) Atmospheric transport and air-surface exchange of pesticides. *Water Air Soil Pollut.* 115, 115–166.
- Blais J. M., Kimpe L. E., McMahon D., Keatley B. E., Mallory M. L., Douglas M. S. V., and Smol J. P. (2005) Arctic seabirds transport marine-derived contaminants. *Science* 309(5733), 445.
- Bollag J.-M. (1982) Microbial metabolism of pesticides. In Microbial Transformations of Bioactive Compounds (ed. J. P. Rosazza). CRC Press, Boca Raton, FL, vol. 2, pp. 126–168.
- Bolognesi C., Bonatti S., Degan P., Gallerani E., Peluso M., Rabboni R., Roggieri P., and Abbondanolo A. (1997) Genotoxic activity of glyphosate and its technical formulation Roundup. *J. Agric. Food Chem.* 45, 1957–1962.
- Bondarenko S., Gan J., Haver D. L., and Kabashima J. N. (2004) Persistence of selected organophosphate and carbamate insecticides in waters from a coastal watershed. *Environ. Toxicol. Chem.* **23**(11), 2649–2654.
- Bowmer K. H. and Higgins M. L. (1976) Some aspects of the persistence and fate of acrolein herbicide in water. *Arch. Environ. Contam. Toxicol.* 5, 87–96.

- Briggs G. G., Bromilow R. H., and Evans A. A. (1982) Relationships between lipophilicity and root uptake and translocation of non-ionised chemicals by barley. *Pest. Sci.* **13**, 495–504.
- Broholm M. M., Tuxen N., Rügge K., and Bjerg P. L. (2001) Sorption and degradation of the herbicide 2-methyl-4,6-dinitrophenol under aerobic conditions in a sandy aquifer in Vejen, Denmark. *Environ. Sci. Technol.* **35**(24), 4789–4797.
- Brown T. P., Rumsby P. C., Capleton A. C., Rushton L., and Levy L. S. (2006) Pesticides and Parkinson's disease—is there a link? *Environ. Health Perspect.* **114**(2), 156–164.
- Brusseau M. L. and Rao P. S. C. (1989) The influence of sorbate-organic matter interactions on sorption nonequilibrium. *Chemosphere* **18**(9/10), 1691–1706.
- Burlinson N. E., Lee L. A., and Rosenblatt D. H. (1982) Kinetics and products of hydrolysis of 1,2-dibromo-3chloropropane. *Environ. Sci. Technol.* 16(9), 627–632.
- Burnside O. C. and Lavy T. L. (1966) Dissipation of dicamba. Weeds 14(3), 211-214.
- Buser H.-R., Poiger T., and Müller M. D. (2000) Changed enantiomer composition of metolachlor in surface water following the introduction of the enantiomerically enriched product to the market. *Environ. Sci. Technol.* 34(13), 2690–2696.
- Butler E. C. and Hayes K. F. (2000) Kinetics of the transformation of halogenated aliphatic compounds by iron sulfide. *Environ. Sci. Technol.* 34(3), 422–429.
- Capel P. D. (1993) Organic chemical concepts. In *Regional Ground-Water Quality* (ed. W. M. Alley). Van Nostrand Reinhold, New York, pp. 155–179.
- Capel P. D., Larson S. J., and Winterstein T. A. (2001) The behaviour of 39 pesticides in surface waters as a function of scale. *Hydrol. Process.* 15, 1251–1269.
- Carder J. P. and Hoagland K. D. (1998) Combined effects of alachlor and atrazine in benthic algal communities in artificial streams. *Environ. Contam. Toxicol.* 17(7), 1415– 1420
- Carlson D. L. (2003) Environmental transformations of chloroacetamide herbicides: hydrolysis and reaction with iron pyrite. PhD Dissertation, Johns Hopkins University, Baltimore, MD.
- Carlson D. L., McGuire M. M., Fairbrother D. H., and Roberts A. L. (2002) Dechlorination of the Herbicide Alachlor on Pyrite (100) Surfaces. Amer. Chem. Soc., Div. Environ. Chem., Nat. Meeting, Symposium on "Chemistry of EPA Contaminant Candidate List Compounds." Presented on August 2002, Boston, MA.
- Carlson D. L. and Roberts A. L. (2002) Acid- and Base-Catalyzed Hydrolysis of Chloroacetamide Herbicides. Amer. Chem. Soc., Div. Environ. Chem., Nat. Meeting, Symposium on "Chemistry of EPA Contaminant Candidate List Compounds." Presented on August 2002, Boston, MA.
- Carson R. L. (1962) Silent Spring. Houghton-Mifflin, Boston, MA, 368pp.
- Castro C. E. (1977) Biodehalogenation. Environ. Health Perspect. 21, 279–283.
- Castro C. E. and Kray W. C., Jr. (1963) The cleavage of bonds by low-valent transition metal ions: the homogeneous reduction of alkyl halides by chromous sulfate. J. Am. Chem. Soc. 85, 2768–2773.
- Castro C. E. and Kray W. C., Jr. (1966) Carbenoid intermediates from polyhalomethanes and chromium(II). The homogeneous reduction of geminal halides by chromous sulfate. *J. Am. Chem. Soc.* **88**, 4447–4455.
- Centers for Disease Control and Prevention (2005) *Third National Report on Human Exposure to Environmental Chemicals*. Centers for Disease Control and Prevention, National Center for Environmental Health publication number 05-0570, 467pp. (Available online at http://www.cdc.gov/exposurereport/.)

Chiou C. T. (1998) Soil sorption of organic pollutants and pesticides. In *Encyclopedia of Environmental Analysis and Remediation* (ed. R. A. Meyers). Wiley, New York, pp. 4517–4554.

- Chiou C. T. (2002) Partition and Adsorption of Organic Contaminants in Environmental Systems. Wiley-Interscience, Hoboken, NJ, 257pp.
- Chiu P.-C. and Reinhard M. (1995) Metallocoenzyme-mediated reductive transformation of carbon tetrachloride in titanium(III) citrate aqueous solution. *Environ. Sci. Technol.* **29**(3), 595–603.
- Christensen T. H., Bjerg P. L., Banwart S. A., Jakobsen R., Heron G., and Albrechtsen H.-J. (2000) Characterization of redox conditions in groundwater contaminant plumes. *J. Contam. Hydrol.* **45**, 165–241.
- Chu W. and Jafvert C. T. (1994) Photodechlorination of polychlorobenzene congeners in surfactant micelle solutions. *Environ. Sci. Technol.* **28**(13), 2415–2422.
- Cink J. H. and J. R. Coats (1993) Effect of concentration, temperature, and soil moisture on the degradation of chlorpyrifos in an urban Iowa soil. In *Pesticides in Urban Environments: Fate and Significance* (eds. K. D. Racke and A. R. Leslie), ACS Symp. Ser. American Chemical Society, Washington, DC, vol. 522, pp. 62–69.
- Clark G. M. and Goolsby D. A. (2000) Occurrence and load of selected herbicides and metabolites in the lower Mississippi river. Sci. Tot. Environ. 248(2–3), 101–113.
- Cline P. V. and Delfino J. J. (1989) Transformation kinetics of 1,1,1-trichloroethane to the stable product 1,1-dichloroethene. In *Biohazards of Drinking Water Treatment* (ed. R. A. Larson). Lewis Publishers, New York, pp. 47–56.
- Coats J. R. (1991) Pesticide degradation mechanisms and environmental activation. In *Pesticide Transformation Products: Fate and Significance in the Environment* (eds. L. Somasundaram and J. R. Coats), ACS Symp. Ser. American Chemical Society, Washington, DC, vol. 459, pp. 10–31.
- Colborn T. (2006) A case for revisiting the safety of pesticides: a closer look at neurodevelopment. *Environ. Health Perspect.* **114**(1), 10–17.
- Colborn T., Dumanoski D., and Myers J. P. (1996) *Our Stolen Future*. Penguin, New York, 306pp.
- Colborn T., vom Saal S., and Soto A. M. (1993) Developmental effects of endocrine-disrupting chemicals in wildlife and humans. *Environ. Health Perspect.* **101**(5), 378–384.
- Cooper W. J. and Zika R. G. (1983) Photochemical formation of hydrogen peroxide in surface and ground waters exposed to sunlight. Science 220, 711–712.
- Crosby D. G. and Leitis E. (1973) The photodecomposition of trifluralin in water. *Bull. Environ. Contam. Toxicol.* **10**, 237–241
- Curl C. L., Fenske R. A., and Elgethun K. (2003) Organophosphorus pesticide exposure of urban and suburban preschool children with organic and conventional diets. *Environ. Health Perspect.* 111(3), 377–382.
- Curtis G. P. and Reinhard M. (1994) Reductive dehalogenation of hexachloroethane, carbon tetrachloride, and bromoform by anthrahydroquinone disulfonate and humic acid. *Environ. Sci. Technol.* **28**(13), 2393–2401.
- Curtis G. P., Reinhard M., and Roberts P. V. (1986) Sorption of hydrophobic organic compounds by sediments. In *Geochemical Processes at Mineral Surfaces* (eds. J. A. Davis and K. F. Hayes), ACS Symp. Ser. American Chemical Society, Washington, DC, vol. 323, pp. 191–216.
- D'Adamo P. D., Rozich A. F., and Gaudy A. F., Jr. (1984) Analysis of growth data with inhibitory carbon sources. *Biotech. Bioeng.* **25**, 397–402.
- Dean J. A. (1985) *Lange's Handbook of Chemistry*, 13th edn. McGraw-Hill, San Francisco, CA, 1792pp.
- Deeley G. M., Reinhard M., and Stearns S. M. (1991) Transformation and sorption of 1,2-dibromo-3-chloropropane

- in subsurface samples collected at Fresno, California. *J. Environ. Qual.* **20**(3), 547–556.
- Dilling W. L., Lickly L. C., Lickly T. D., Murphy P. G., and McKellar R. L. (1984) Organic photochemistry. 19: Quantum yields for *O,O*-diethyl-*O*-(3,5,6-trichloro-2-pyridinyl) phosphorothioate (chlorpyrifos) and 3,5,6-trichloro-2-pyridinol in dilute aqueous solutions and their environmental phototransformation rates. *Environ. Sci. Technol.* **18**(7), 540–543.
- Dinelli G., Accinelli C., Vicari A., and Catizone P. (2000) Comparison of the persistence of atrazine and metolachlor under field and laboratory conditions. *J. Agric. Food Chem.* 48(7), 3037–3043.
- Dinelli G., Di Martino E., and Vicari A. (1998) Influence of soil moisture and temperature on degradation of three sulfonylurea herbicides in soil. *Agrochimica* **42**(1–2), 50–58.
- Dinelli G., Vicari A., Bonetti A., and Catizone P. (1997)
   Hydrolytic dissipation of four sulfonylurea herbicides.
   J. Agric. Food Chem. 45(5), 1940–1945.
- Donaldson D., Kiely T., and Grube A. (2002) *Pesticide Industry Sales and Usage: 1998 and 1999 Market Estimates.* US Environmental Protection Agency, Office of Pesticide Programs, Washington, DC, 33pp. (http://www.epa.gov/oppbead1/pestsales/99pestsales/market\_estimates 1999.pdf).
- Dragun J. and Helling C. S. (1985) Physicochemical and structural relationships of organic chemicals undergoing soil- and clay-catalyzed free-radical oxidation. *Soil Sci.* **139**(2), 100–111.
- Egli C., Tschan T., Scholtz R., Cook A. M., and Leisinger T. (1988) Transformation of tetrachloromethane to dichloromethane and carbon dioxide by Aceto-bacterium woodii. *Appl. Environ. Microb.* 54(11), 2819–2824.
- Ehrenberg L., Osterman-Golkar S., Singh D., and Lundqvist U. (1974) On the reaction kinetics and mutagenic activity of methylating and  $\beta$ -halogenoethylating gasoline additives. *Radiat. Bot.* **15**, 185–194.
- Erickson L. E. and Lee K. H. (1989) Degradation of atrazine and related *s*-triazines. *Crit. Rev. Environ. Contam.* **19**(1), 1–14.
- Eskenazi B., Marks A. R., Bradman A., Fenster L., Johnson C., Barr D. B., and Jewell N. P. (2006) *In utero* exposure to dichlorodiphenyltrichlorethane (DDT) and dichlorodiphenyldichloroethylene (DDE) and neurodevelopment among young Mexican American children. *Pediatrics* 118(1), 233–241.
- Ewald G., Larsson P., Linge H., Okla L., and Szarzi N. (1998) Biotransport of organic pollutants to an inland Alaska lake by migrating sockeye salmon (*Oncorhynchus nerka*). *Arctic* **51**(1), 40–47.
- Falconer R. L., Bidleman T. F., Gregor D. J., Semkin R., and Teixeira C. (1995) Enantioselective breakdown of α-hexachlorocyclohexane in a small Arctic lake and its watershed. *Environ. Sci. Technol.* **29**(5), 1297–1302.
- Fendler J. H. and Fendler E. J. (1975) Catalysis in Micellar and Macromolecular Systems. Academic Press, San Francisco, CA, 545pp.
- Field J. A. and Thurman E. M. (1996) Glutathione conjugation and contaminant transformation. *Environ. Sci. Technol.* **30**(5), 1413–1417.
- Fleming I. (1976) Frontier Orbitals and Organic Chemical Reactions. Wiley, New York, 249pp.
- Flury M. (1996) Experimental evidence of transport of pesticides through field soils—a review. *J. Environ. Qual.* **25**, 25–45.
- Gan J., Papiernik S. K., Yates S. R., and Jury W. A. (1999) Temperature and moisture effects on fumigant degradation in soil. *J. Environ. Qual.* 28(5), 1436–1441.
- Gan J., Yates S. R., Knuteson J. A., and Becker J. O. (2000) Transformation of 1,3-dichloropropene in soil by thiosulfate fertilizers. *J. Environ. Qual.* 29, 1476–1481.

- Gantzer C. J. and Wackett L. P. (1991) Reductive dechlorination catalyzed by bacterial transition-metal coenzymes. *Environ. Sci. Technol.* 25(4), 715–722.
- Garrison A. W., Nzengung V. A., Avants J. K., Ellington J. J., Jones W. J., Rennels D., and Wolfe N. L. (2000) Phytodegradation of p, p'-DDT and the enantiomers of o, p'-DDT. Environ. Sci. Technol. 34(9), 1663–1670.
- Garry V. F., Harkins M. E., Erickson L. L., Long-Simpson L. K., Holland S. E., and Burroughs B. L. (2002) Birth defects, season of conception, and sex of children born to pesticide applicators living in the Red River Valley of Minnesota, USA. *Environ. Health Perspect.* 110(3), 441–449.
- Gibson S. A. and Suflita J. M. (1986) Extrapolation of biodegradation results to groundwater aquifers: reductive dehalogenation of aromatic compounds. *Appl. Environ. Microb.* 52(4), 681–688.
- Gilliom R. J., Barbash J. E., Crawford C. G., Hamilton P. A., Martin J. D., Nakagaki N., Nowell L. H., Scott J. C., Stackelberg P. E., Thelin G. P., and Wolock D. M. (2006) Pesticides in the Nation's Streams and Ground Water, 1992–2001. US Geological Survey Circular 1291, 173np.
- Glass B. L. (1972) Relation between the degradation of DDT and the iron redox system in soils. *J. Agric. Food Chem.* 20(2), 324–327.
- Gottesbüren B. (1991) Concept, development and validation of the knowledge-based herbicide advisory system HERBASYS. PhD Dissertation, University of Hannover, FRG.
- Graetz D. A., Chesters G., Daniel T. C., Newland L. W., and Lee G. B. (1970) Parathion degradation in lake sediments. J. Water Pollut. Contam. Fed. 42(2), R76–R94.
- Guha S. and Jaffé P. R. (1996) Biodegradation kinetics of phenanthrene partitioned into the micellar phase of nonionic surfactants. *Environ. Sci. Technol.* 30(2), 605–611.
- Guillette E. A., Conard C., Lares F., Aguilar M. A., McLachlan J., and Guillette L. J., Jr. (2006) Altered breast development in young girls from an agricultural environment. *Environ. Health Perspect.* 114(3), 471–475.
- Guillette E. A., Meza M. M., Aquilar M. G., Soto A. D., and Garcia I. E. (1998) An anthropological approach to the evaluation of preschool children exposed to pesticides in Mexico. *Environ. Health Perspect.* 106(6), 347–353.
- Gunasekara A. S. (2005) Environmental Fate of Pyrethrins. California Department of Pesticide Regulation, Environmental Monitoring Branch, Sacramento, CA, 19pp. (Available online at http://www.cdpr.ca.gov/docs/empm/pubs/fatememo/pyrethrin\_efate2.pdf.)
- Haag W. R. and Hoigné J. (1985) Photo-sensitized oxidation in natural water via OH radicals. *Chemosphere* 14, 1659–1671.
- Haag W. R. and Mill T. (1988a) Effect of a subsurface sediment on hydrolysis of haloalkanes and epoxides. *Environ. Sci. Technol.* 22(6), 658–663.
- Haag W. R. and Mill T. (1988b) Some reactions of naturally occurring muclephiles with haloalkanes in water. *Environ. Toxicol. Chem.* 7, 917–924.
- Haderlein S. B. and Schwarzenbach R. P. (1993) Adsorption of substituted nitrobenzenes and nitrophenols to mineral surfaces. *Environ. Sci. Technol.* **27**(2), 316–326.
- Hainly R. A. and Kahn J. M. (1996) Factors affecting herbicide yields in the Chesapeake Bay watershed, June 1994. J. Am. Water Resour. Assoc. 32(5), 965–984.
- Hamaker J. W. and Thompson J. M. (1972) Adsorption. In Organic Chemicals in the Soil Environment (eds. C. A. I. Goring and J. W. Hamaker). Dekker, New York, vol. 1, pp. 49–143.
- Hardell L. and Eriksson M. (1999) A case-control study of non-Hodgkin lymphoma and exposure to pesticides. *Cancer* 85, 1353–1360.

- Harner T., Kylin H., Bidleman T. F., and Strachan W. M. (1999) Removal of  $\alpha$  and  $\gamma$ -hexachlorocyclohexane and enantiomers of  $\alpha$ -hexachlorocyclohexane in the eastern Arctic Ocean. *Environ. Sci. Technol.* **33**(8), 1157–1164.
- Harner T., Wiberg K., and Norstrom R. (2000) Enantiomer fractions are preferred to enantiomer ratios for describing chiral signatures in environmental analyses. *Environ. Sci. Technol.* **34**(1), 218–220.
- Harris C. I. (1967) Fate of 2-chloro-s-triazine herbicides in soil. *J. Agric. Food Chem.* **15**(1), 157–162.
- Harris J. C. (1990a) Rate of hydrolysis. In *Handbook of Chemical Property Estimation Methods* (eds. W. J. Lyman, W. F. Reehl, and D. H. Rosenblatt). American Chemical Society, Washington, DC, pp. 7(1)–7(48).
- Harris J. C. (1990b) Rate of aqueous photolysis. In *Hand-book of Chemical Property Estimation Methods* (eds. W. J. Lyman, W. F. Reehl, and D. H. Rosenblatt). American Chemical Society, Washington, DC, pp. 8(1)–8(43).
- Hayes T. B. (2004) There is no denying this: defusing the confusion about atrazine. *Bioscience* **54**(12), 1138–1149.
- Hayes T. B., Case P., Chui S., Chung D., Haefele C., Haston K., Lee M., Mai V. P., Marjuoa Y., Parker J., and Tsui M. (2006). Pesticide mixtures, endocrine disruption, and amphibian declines: are we underestimating the impact? *Environ. Health Perspect.*, doi:10.1289/ehp.8051. (Available via http://dx.doi.org/ (online 1/24/06).)
- Hayes T. B., Collins A., Lee M., Mendoza M., Noriega N., Stuart A. A., and Vonk A. (2002) Hermaphroditic, demasculinized frogs after exposure to the herbicide, atrazine, at low ecologically relevant doses. *Proc. Natl.* Acad. Sci. USA 99(8), 5476–5480.
- Hemmamda S., Calmon M., and Calmon J. P. (1994) Kinetics and hydrolysis mechanism of chlorsulfuron and metsulfuron-methyl. *Pestic. Sci.* 40, 71–76.
- Hermanson M. H., Isaksson E., Teixeira C., Muir D. C. G., Compher K. M., Li Y.-F., Igarashi M., and Kamiyama K. (2005) Current-use and legacy pesticide history in the Austfonna Ice Cap, Svalbard, Norway. *Environ. Sci. Technol.* **39**(21), 8163–8169.
- Hippelein M. and McLachlan M. S. (1998) Soil–air partitioning of semivolatile organic compounds. 1: Method development and influence of physical–chemical properties. *Environ. Sci. Technol.* **32**(2), 310–316.
- Hladik M. L., Hsiao J. J., and Roberts A. L. (2005) Are neutral chloracetamide herbicide degradates of potential environmental concern? Analysis and occurrence in the upper Chesapeake Bay. *Environ. Sci. Technol.* 39(17), 6561–6574.
- Hong F., Win K. Y., and Pehkonen S. O. (2001) Hydrolysis of terbufos using simulated environmental conditions: rates, mechanisms, and product analysis. *J. Agric. Food Chem.* 49(12), 5866–5873.
- Howe C. M., Berrill M., Pauli B. D., Helbing C. C., Werry K., and Veldhoen N. (2005) Toxicity of glyphosate-based pesticides to four North American frog species. *Environ. Contam. Toxicol.* 23(8), 1928–1938.
- Howe G. E., Gillis R., and Mowbray R. C. (1998) Effect of chemical synergy and larval stage on the toxicity of atrazine and alachlor to amphibian larvae. *Environ. Contam. Toxicol.* **17**(3), 519–525.
- Howell D. L., Miller K. V., Bush P. B., and Taylor J. W. (1996) Herbicides and Wildlife Habitat (1954–1996): An Annotated Bibliography on the Effects of Herbicides on Wildlife Habitat and Their Uses in Habitat Management. US Department of Agriculture Forest Service Technical Publication R8-TP 13, 118pp.
- Huang C.-H. and Stone A. T. (2000) Synergistic catalysis of dimetilan hydrolysis by metal ions and organic ligands. *Environ. Sci. Technol.* 34(19), 4117–4122.
- Huber R. and Otto S. (1994) Environmental behavior of bentazon herbicide. Rev. Environ. Contam. Toxicol. 137, 111–134.

Ivahnenko T. and Barbash J. E. (2004) Chloroform in the Hydrologic System—Sources, Transport, Fate, Occurrence, and Effects on Human Health and Aquatic Organisms. US Geological Survey Scientific Investigations Report 2004-5137, 34pp.

- Iwata H., Tanabe S., Sakal N., and Tatsukawa R. (1993) Distribution of persistent organochlorines in the oceanic air and surface seawater and the role of ocean on their global transport and fate. *Environ. Sci. Technol.* 27(6), 1080–1098.
- Jafvert C. T. and Wolfe N. L. (1987) Degradation of selected halogenated ethanes in anoxic sediment-water systems. *Environ. Toxicol. Chem.* 6, 827–837.
- Jeffers P. M., Ward L. M., Woytowitch L. M., and Wolfe N. L. (1989) Homogeneous hydrolysis rate constants for selected chlorinated methanes, ethanes, ethenes, and propanes. *Environ. Sci. Technol.* 23(8), 965–969.
- Jeffers P. M. and Wolfe N. L. (1996) On the degradation of methyl bromide in sea water. *Geophys. Res. Lett.* 23(14), 1773–1776.
- Kamiya M., Nakamura K., and Sasaki C. (1994) Inclusion effects of cyclodextrins on photodegradation rates of parathion and paraoxon in aquatic medium. *Chemosphere* 28(11), 1961–1966.
- Kamrin M. A. (1997) Pesticide Profiles: Toxicity, Environmental Impact, and Fate. CRC Press, Boca Raton, FL.
- Katagi T. (1992) Quantum chemical estimation of environmental and metabolic fates of pesticides. *J. Pestic. Sci.* **17**(3), S221–S230 (in Japanese).
- Katz B. G. (1993) Biogeochemical and Hydrological Processes Controlling the Transport and Fate of 1,2-Dibromoethane (EDB) in Soil and Ground Water, Central Florida.
   US Geological Survey, Water-Supply Paper 2402, Tallahassee, FL, 35pp.
- Kearney P. C. and Kaufman D. D. (1972) Microbial degradation of some chlorinated pesticides. In *Degradation of Synthetic Organic Molecules in the Biosphere:* Natural, Pesticidal, and Various Other Man-Made Compounds. National Academy of Sciences, pp. 166–189
- Kegley S., Neumeister L., and Martin T. (1999) Disrupting the Balance: Ecological Impacts of Pesticides in California. Pesticide Action Network North America Regional Center, San Francisco, CA.
- Kenaga E. E. (1980) Predicted bioconcentration factors and soil sorption coefficients of pesticides and other chemicals. *Ecotoxicol. Environ. Saf.* 4, 26–38.
- Kenneke J. F. and Weber E. J. (2003) Reductive dehalogenation of halomethanes in iron- and sulfate-reducing sediments. 1: Reactivity pattern analysis. *Environ. Sci. Technol.* 37(4), 713–720.
- Khan S. U. (1978) Kinetics of hydrolysis of atrazine in aqueous fulvic acid solution. *Pestic. Sci.* **9**, 39–43.
- Klecka G. M. and Gonsior S. J. (1984) Reductive dechlorination of chlorinated methanes and ethanes by reduced iron(II) porphyrins. *Chemosphere* **13**(3), 391–402.
- Klecka G. M., Gonsior S. J., and Markham D. A. (1990) Biological transformations of 1,1,1-trichloroethane in subsurface soils and ground water. *Environ. Toxicol. Chem.* 9, 1437–1451.
- Klopman G. (1968) Chemical reactivity and the concept of charge- and frontier-controlled reactions. J. Am. Chem. Soc. 90(2), 223–234.
- Kochany J. and Maguire R. J. (1994) Sunlight photodegradation of metolachlor in water. J. Agric. Food Chem. 42, 406–412.
- Kochi J. K. and Powers J. W. (1970) The mechanism of reduction of alkyl halides by chromium (II) complexes: alkylchromium species as intermediates. *J. Am. Chem. Soc.* **92**(1), 137–146.
- Kolpin D. W., Barbash J. E., and Gilliom R. J. (2000) Pesticides in ground water of the US, 1992–1996. Ground Water 38(6), 858–863.

- Konrad J. G., Armstrong D. E., and Chesters G. (1967) Soil degradation of diazinon, a phosphorothioate insecticide. *Agron. J.* 59, 591–594.
- Konrad J. G. and Chesters G. (1969) Degradation in soils of ciodrin, an organophosphate insecticide. *J. Agric. Food Chem.* **17**(2), 226–230.
- Konrad J. G., Chesters G., and Armstrong D. E. (1969) Soil degradation of malathion, a phosphorothioate insecticide. *Proc. Soil Sci. Soc. Am.* 33, 259–262.
- Kray W. C., Jr. and Castro C. E. (1964) The cleavage of bonds by low-valent transition metal ions: the homogeneous dehalogenation of vicinal dihalides by chromous sulfate. *J. Am. Chem. Soc.* **86**, 4603–4608.
- Kriegman-King M. and Reinhard M. (1992) Transformation of carbon tetrachloride in the presence of sulfide, biotite and vermiculite. *Environ. Sci. Technol.* 26(11), 2198–2206.
- Kriegman-King M. and Reinhard M. (1994) Transformation of carbon tetrachloride by pyrite in aqueous solution. *Environ. Sci. Technol.* **28**(4), 692–700.
- Kuhn E. P. and Suflita J. M. (1989) Dehalogenation of pesticides by anaerobic microorganisms in soils and groundwater—a review. In *Reactions and Movement of Organic Chemicals in Soils* (eds. B. L. Sawhney and K. Brown), Spl. Publ. No. 22. Soil Science Society of America, Madison, WI, pp. 111–180.
- Lam M. W., Tantuco K., and Mabury S. A. (2003) PhotoFate: a new approach in accounting for the contribution of indirect photolysis of pesticides and pharmaceuticals in surface waters. *Environ. Sci. Technol.* 37(5), 899–907.
- Larson S. J., Capel P. D., Goolsby D. A., Zaugg S. D., and Sandstrom M. W. (1995) Relations between pesticide use and riverine flux in the Mississippi River Basin. *Chemosphere* 31(5), 3305–3321.
- Larson S. J., Capel P. D., and Majewski M. S. (1997) Pesticides in Surface Waters—Distribution, Trends and Governing Factors. CRC Press, Boca Raton, FL, 373pp.
- Larson S. J., Gilliom R. J., and Capel P. D. (1999) Pesticides in Streams of the US-Initial Results from the National Water-Quality Assessment Program. US Geol. Surv. Water Resour. Inv. Report. 98-4222, 92pp.
- Lartiges S. B. and Garrigues P. P. (1995) Degradation kinetics of organophosphorus and organonitrogen pesticides in different waters under various environmental conditions. *Environ. Sci. Technol.* 29(5), 1246–1254.
- Lasaga A. C. (1981) Transition state theory. In Kinetics of Geochemical Processes (eds. A. C. Lasaga and R. J. Kirkpatrick). Rev. Mineral., Mineralogical Society of America, Washington, DC, vol. 8, pp. 135–169.
- Laskowski D. A. (2002) Physical and chemical properties of pyrethroids. Rev. Environ. Contam. Toxicol. 174, 49–170.
- Lee P. W., Fukoto J. M., Hernandez H., and Stearns S. M. (1990) Fate of monocrotophos in the environment. J. Agric. Food Chem. 38(2), 567–573.
- Li G.-C. and Felbeck G. T., Jr. (1972) Atrazine hydrolysis as catalyzed by humic acids. *Soil Sci.* **114**(3), 201–209.
- Lightfoot E. N., Thorne P. S., Jones R. L., Hansen J. L., and Romine R. R. (1987) Laboratory studies on mechanisms for the degradation of aldicarb, aldicarb sulfoxide and aldicarb sulfone. *Environ. Toxicol. Chem.* 6, 377–394.
- Lin N. and Garry V. F. (2000) In vitro studies of cellular and molecular developmental toxicity of adjuvants, herbicides and fungicides commonly used in Red River Valley, Minnesota. J. Toxicol. Environ. Health 60, 423–439.
- Lippa K. A. and Roberts A. L. (2002) Nucleophilic aromatic substitution reactions of chloroazines with bisulfide (HS $^-$ ) and polysulfides ( $S_n^{2-}$ ). *Environ. Sci. Technol.* **36**(9), 2008–2018.
- Liqiang J., Shukui H., Liansheng W., Chao L., and DebenD. (1994) The influential factors of hydrolysis of organic

- pollutants in environment. Chemosphere **28**(10), 1749–1756.
- Little C. D., Palumbo A. V., Herbes S. E., Lidstrom M. E., Tyndall R. L., and Gilmer P. J. (1988) Trichloroethylene biodegradation by a methane-oxidizing bacterium. *Appl. Environ. Microb.* 54, 951–956.
- Liu W., Gan J., Schlenk D., and Jury W. A. (2005) Enantioselectivity in environmental safety of current chiral insecticides. *Proc. Natl. Acad. Sci.* 102(3), 701–706.
- Loch A. R., Lippa K. A., Carlson D. L., Chin Y. P., Traina S. J., and Roberts A. L. (2002) Nucleophilic aliphatic substitution reactions of propachlor, alachlor, and metolachlor with bisulfide (HS $^-$ ) and polysulfides ( $S_n^{2-}$ ). *Environ. Sci. Technol.* **36**(19), 4065–4073.
- Loh J. (2002) *Living Planet Report 2002*. World Wildlife Fund, Gland, Switzerland, 37pp. (Available on the World Wide Web at http://assets.panda.org/downloads/lpr2002.pdf.)
- Lovley D. R., Chapelle F. H., and Woodward J. C. (1994) Use of dissolved hydrogen (H<sub>2</sub>) concentrations to determine distribution of microbially catalyzed redox reactions in anoxic groundwater. *Environ. Sci. Technol.* **28**(7), 1205–1210.
- Lu C., Toepel K., Irish R., Fenske R. A., Barr D. B., and Bravo R. (2005) Organic diets significantly lower children's dietary exposure to organophosphorus pesticides. *Environ. Health Perspect.* 114(2), 260–263.
- Mabey W. R., Barich V., and Mill T. (1983) Hydrolysis of polychlorinated alkanes. *Prepr. Ext. Abstr. Am. Chem. Soc., Div. Environ. Chem. (American Chemical Society)* **23**(2), 359–361.
- Mabey W. R. and Mill T. (1978) Critical review of hydrolysis of organic compounds in water under environmental conditions. *J. Phys. Chem. Ref. Data* 7(2), 383–425.
- Macalady D. L. and Wolfe N. L. (1985) Effects of sediment sorption and abiotic hydrolyses. 1: Organophosphorothioate esters. J. Agric. Food Chem. 33(2), 167–173
- Macalady D. L. and Wolfe N. L. (1987) Influences of aquatic humic substances on the abiotic hydrolysis of organic contaminants: a critical review. *Prepr. Ext. Abstr. Am. Chem. Soc., Div. Environ. Chem* 27(1), 12–15.
- Mackay D. (1979) Finding fugacity feasible. *Environ. Sci. Technol.* **13**(10), 1218–1223.
- Mackay D., Shiu W.-Y., and Ma K.-C. (1997) Illustrated Handbook of Physical-Chemical Properties and Environmental Fate for Organic Chemicals, Volume V. Pesticide Chemicals. Lewis Publishers, New York, 812pp.
- Majewski M. S. and Capel P. D. (1995) Pesticides in the Atmosphere—Distribution, Trends and Governing Factors. CRC Press, Boca Raton, FL, 214pp.
- Majewski M. S., Desjardins R., Rochette P., Pattey E., Seiber J., and Glotfelty D. (1993) Field comparison of an eddy accumulation and an aerodynamic-gradient system for measuring pesticide volatilization fluxes. *Environ. Sci. Technol.* 27(1), 121–128.
- Majewski M. S., Foreman W. T., Goolsby D. A., and Nakagaki N. (1998) Airborne pesticide residues along the Mississippi River. *Environ. Sci. Technol.* 32(23), 3689–3698.
- Mallat E. and Barceló D. (1998) Analysis and degradation study of glyphosate and of aminomethylphosphonic acid in natural waters by means of polymeric and ion-exchange solid-phase extraction columns followed by ion chromatography-post-column derivatization with fluorescence detection. *J. Chromatogr. Acta* 823, 129–136.
- Mandelbaum R. T., Wackett L. P., and Allan D. L. (1993) Rapid hydrolysis of atrazine to hydroxyatrazine by soil bacteria. *Environ. Sci. Technol.* 27(9), 1943–1946.
- Mansour M. and Feicht E. A. (1994) Transformation of chemical contaminants by biotic and abiotic processes in water and soil. *Chemosphere* **28**(2), 323–332.

- March J. (1985) Advanced Organic Chemistry: Reactions, Mechanisms and Structure, 3rd edn. Wiley, New York, 1346pp.
- Marquardt S., Cox C., and Knight H. (1998) *Toxic Secrets:* "*Inert*" *Ingredients in Pesticides 1987–1997.* Northwest Coalition for Alternatives to Pesticides, Eugene, OR, 19pp. (Available online at <a href="http://www.pesticide.org/inertsreport.pdf">http://www.pesticide.org/inertsreport.pdf</a>.)
- Matheron M. (2001) Modes of action for plant disease management chemistries. *Presented at the 11th Annual Desert Vegetable Crop Workshop*, December 6, 2001, Yuma, AZ. (Available online at http://ag.arizona.edu/crops/diseases/papers/dischemistry.html (accessed on 9/22/021).)
- Matsumura F. (1985) *Toxicology of Insecticides*, 2nd edn. Plenum, New York.
- McCall P. J. (1987) Hydrolysis of 1,3-dichloropropene in dilute aqueous solution. *Pestic. Sci.* **19**, 235–242.
- McCarty P. L. (1972) Energetics of organic matter degradation. In *Water Pollution Microbiology* (ed. R. Mitchell). Wiley-Interscience, New York, pp. 91–118.
- McCarty P. L., Reinhard M., and Rittmann B. E. (1981) Trace organics in groundwater. *Environ. Sci. Technol.* **15**(1), 40–51.
- Meijer S. N., Shoeib M., Jantunen L. M. M., Jones K. C., and Harner T. (2003) Air–soil exchange of organochlorine pesticides in agricultural soils. 1: Field measurements using a novel in situ sampling device. *Environ. Sci. Technol.* 37(7), 1292–1299.
- Meister T. (2000) Farm Chemicals Handbook, 2000. Meister Publishing Company, Willoughby, OH, vol. 86, variously paged.
- Miah H. M. and Jans U. (2001) Reactions of phosphorothionate triesters with reduced sulfur species. Abstract Presented at the 22nd Annual Meeting of the Society for Environmental Toxicology and Chemistry, November 2001, Baltimore, MD.
- Miles C. J. and Delfino J. J. (1985) Fate of aldicarb, aldicarb sulfoxide, and aldicarb sulfone in Floridan groundwater. *J. Agric. Food Chem.* **33**(3), 455–460.
- Mill T. and Mabey W. R. (1985) Photochemical transformations. In *Environmental Exposure From Chemicals* (eds. W. B. Neely and G. Blau). CRC Press, Boca Raton, FL, vol. I, pp. 175–216.
- Miller G. C. and Zepp R. G. (1979) Effects of suspended sediments on photolysis rates of dissolved pollutants. *Water Res.* **13**, 453–459.
- Milligan P. W. and Häggblom M. M. (1999) Biodegradation and biotransformation of dicamba under different reducing conditions. *Environ. Sci. Technol.* 33(8), 1224–1229.
- Mochida I., Noguchi H., Fujitsu H., Seiyama T., and Takeshita K. (1977) Reactivity and selectivity in the reductive elimination of halogen from haloalkanes by chromous, cuprous, and stannous ions. *Can. J. Chem.* 55, 2420–2425.
- Monkiedje A., Spiteller M., and Bester K. (2003) Degradation of racemic and enantiopure metalaxyl in tropical and temperate soils. *Environ. Sci. Technol.* 37(4), 707–712.
- Moore J. W. and Pearson R. G. (1981) *Kinetics and Mechanism*, 3rd edn. Wiley, New York, NY.
- Moreau C. and Mouvet C. (1997) Sorption and desorption of atrazine, deethylatrazine, and hydroxyatrazine by soil and aquifer solids. J. Environ. Qual. 26, 416–424.
- Mortland M. M. and Raman K. V. (1967) Catalytic hydrolysis of some organic phosphate pesticides by copper(II). *J. Agric. Food Chem.* **15**(1), 163–167.
- Moye H. A. and Miles C. J. (1988) Addicarb contamination of groundwater. Rev. Environ. Contam. Toxicol. 105, 99–145.
- Murphy S. D. (1986) Toxic effects of pesticides. In Casarett and Doull's Toxicology: The Basic Science of Poisons

(eds. C. D. Klaassen, M. O. Amdur, and J. Doull). Macmillan, New York, pp. 519–581.

- Nair D. R. and Schnoor J. L. (1992) Effect of two electron acceptors on atrazine mineralization rates in soil. *Environ. Sci. Technol.* 26(11), 2298–2300.
- Nash R. G. (1988) Dissipation from soil. In *Environmental Chemistry of Herbicides* (ed. R. Grover). CRC Press, Boca Raton, FL, vol. 1, pp. 132–169.
- National Research Council (1993) Pesticides in the Diets of Infants and Children. National Academy Press, Washington, DC, 408pp. (Available online at http://books.nap.edu/catalog/2126.html.)
- Newland L. W., Chesters G., and Lee G. B. (1969) Degradation of γ-BHC in simulated lake impoundments as affected by aeration. *J. Water Pollut. Contam. Fed.* **41**(5), R174–R188.
- Ngabe B., Bidleman T. F., and Falconer R. L. (1993) Base hydrolysis of α- and γ-hexachlorocyclohexanes. *Environ. Sci. Technol.* **27**(9), 1930–1933.
- Nicollier G. and Donzel B. (1994) Release of bound <sup>14</sup>Cresidues from plants and soil using microwave extraction. *Poster presented at the 8th International Congress of Pesticide Chemistry*, July 4–9, 1994. American Chemical Society, Washington, DC.
- Noblet J. A., Smith L. A., and Suffet I. H. (1996) Influence of natural dissolved organic matter, temperature, and mixing on the abiotic hydrolysis of triazine and organophosphate pesticides. J. Agric. Food Chem. 44(11), 3685–3693.
- Novak P. J., Christ S. J., and Parkin G. F. (1997) Kinetics of alachlor transformation and identification of metabolites under anaerobic conditions. *Water Res.* 31(12), 3107–3115.
- Nowell L. H., Capel P. D., and Dileanis P. D. (1999) Pesticides in Stream Sediment and Aquatic Biota—Distribution, Trends and Governing Factors. CRC Press, Boca Raton, FL, 1001pp.
- Oakes D. J. and Pollak J. K. (1999) Effects of a herbicide formulation, Tordon 75D(R), and its individual components on the oxidative functions of mitochondria. *Toxicology* **136**, 41–52.
- Ogram A. V., Jessup R. E., Ou L. T., and Rao P. S. C. (1985) Effects of sorption on biological degradation rates of (2,4-dichlorophenoxy) acetic acid in soils. *Appl. Environ. Microb.* 49(3), 582–587.
- O'Neill R. V. (1968) Population energetics of the millipede, *Narcus americanus* (beauvois). *Ecology* **49**(5), 803–809.
- Oremland R. S., Miller L. G., and Strohnaier F. E. (1994) Degradation of methyl bromide in anaerobic sediments. *Environ. Sci. Technol.* **28**(3), 514–520.
- Padilla F., LaFrance P., Robert C., and Villeneuve J. (1988) Modeling the transport and the fate of pesticides in the unsaturated zone considering temperature effects. *Ecol. Model.* 44, 73–88.
- Pape-Lindstrom P. A. and Lydy M. J. (1997) Synergistic toxicity of atrazine and organophosphate insecticides contravenes the response addition mixture model. *Environ. Toxicol. Chem.* 16(11), 2415–2420.
- Papiernik S. K. and Spalding R. F. (1998) Atrazine, deethylatrazine, and deisopropylatrazine persistence measured in groundwater in situ under low-oxygen conditions. J. Agric. Food Chem. 46(2), 749–754.
- Paris D. F., Steen W. C., Baughman G. L., and Barnett J. T., Jr. (1981) Second-order model to predict microbial degradation of organic compounds in natural waters. *Appl. Environ. Microb.* 41(3), 603–609.
- Parker L. W. and Doxtader K. G. (1983) Kinetics of the microbial degradation of 2,4-D in soil: effects of temperature and moisture. J. Environ. Qual. 12(4), 553–558.
- Parsons T. R. and Takahashi M. (1973) *Biological Oceanographic Processes*. Pergamon, New York, NY, 186pp.

- Parsons F., Wood P. R., and DeMarco J. (1984) Transformations of tetrachloroethene and trichloroethene in microcosms and groundwater. J. Am. Water Works Assoc. 76, 56–59.
- Patlak M. (1996) Estrogens may link pesticides, breast cancer. *Environ. Sci. Technol.* **30**(5), 210A–211A.
- Pearson R. G. (1972) The influence of the reagent on organic reactivity. In *Advances in Linear Free Energy Relationships* (eds. N. B. Chapman and J. Shorter). Plenum, New York, pp. 281–319.
- Pehkonen S. O. and Zhang Q. (2002) The degradation of organophosphorus pesticides in natural waters: a critical review. *Crit. Rev. Environ. Sci. Technol.* **32**(1), 17–72.
- Peijnenburg W. J. G. M., de Beer K. G. M., Haan M. W. A., den Hollander H. A., Stegeman M. H. L., and Verboom H. (1992b) Development of a structure–reactivity relationship for the photohydrolysis of substituted aromatic halides. *Environ. Sci. Technol.* **26**(11), 2116–2121.
- Peijnenburg W. J. G. M., Hart M. J., den Hollander H. A., van de Meent D., Verboom H. H., and Wolfe N. L. (1992a) QSARs for predicting reductive transformation rate constants of halogenated aromatic hydrocarbons in anoxic sediment systems. *Environ. Toxicol. Chem.* 11, 301–314.
- Perdue E. J. and Wolfe N. L. (1982) Modification of pollutant hydrolysis kinetics in the presence of humic substances. *Environ. Sci. Technol.* **16**(12), 847–852.
- Perdue E. M. and Wolfe N. L. (1983) Prediction of buffer catalysis in field and laboratory studies of pollutant hydrolysis reactions. *Environ. Sci. Technol.* 17(11), 635–642.
- Pereira W. E., Rostad C. E., and Leiker T. J. (1990) Distribution of agrochemicals in the lower Mississippi River and its tributaries. Sci. Tot. Environ. 97/98, 41–53.
- Picardal F., Arnold R. G., and Huey B. B. (1995) Effects of electron donor and acceptor conditions on reductive dehalogenation of tetrachloromethane by Shewanella putrefaciens 200. *Appl. Environ. Microb.* **61**(1), 8–12.
- Relyea R. A. (2005a) The lethal impacts of roundup and predatory stress on six species of North American tadpoles. Arch. Environ. Contam. Toxicol. 48, 351–357.
- Relyea R. A. (2005b) The impact of insecticides and herbicides on the biodiversity and productivity of aquatic communities. *Ecol. Appl.* **15**(2), 618–627.
- Relyea R. A. (2005c) The lethal impact of roundup on aquatic and terrestrial amphibians. *Ecol. Appl.* **15**(4), 1118–1124.
- Relyea R. A., Schoeppner N. M., and Hoverman J. T. (2005) Pesticides and amphibians: the importance of community context. *Ecol. Appl.* **15**(4), 1125–1134.
- Renner R. (2005) Are pesticide "inerts" an unrecognized environmental danger? *Environ. Sci. Technol.* **39**(20), 417A–418A.
- Repetto R. and Baliga S. (1996) *Pesticides and the Immune System: The Public Health Risks*. World Resources Institute, Washington, DC, 100pp.
- Roberts A. L., Jeffers P. M., Wolfe N. L., and Gschwend P. M. (1993) Structure-reactivity relationships in dehydrohalogenation reactions of polychlorinated and polybrominated alkanes. *Crit. Rev. Environ. Sci. Technol.* **23**(1), 1–39.
- Roberts A. L., Sanborn P. N., and Gschwend P. M. (1992) Nucleophilic substitution reactions of dihalomethanes with hydrogen sulfide species. *Environ. Sci. Technol.* 26(11), 2263–2274.
- Roberts T. R. and Stoydin G. (1976) The degradation of (*Z*)- and (*E*)-1,3-dichloropropenes and 1,2-dichloropropane in soil. *Pestic. Sci.* **7**, 325–335.
- Rocha F. and Walker A. (1995) Simulation of the persistence of atrazine in soil at different sites in Portugal. *Weed Res.* **35**(3), 179–186.

- Roeth F. W., Lavy T. L., and Burnside O. C. (1969) Atrazine degradation in two soil profiles. Weed Sci. 17, 202–205.
- Rohr J. R. and Crumrine P. W. (2005) Effects of an herbicide and an insecticide on pond community structure and processes. *Ecol. Appl.* 15(4), 1135–1147.
- Rügge K., Bjerg P. L., Mosbaek H., and Christensen T. H. (1999) Fate of MCPP and atrazine in an anaerobic land-fill leachate plume (Grindsted, Denmark). *Water Res.* **33**(10), 2455–2458.
- Russell J. D., Cruz M., White J. L., Bailey G. W., Payne W. R., Jr., Pope J. D., Jr., and Teasley J. I. (1968) Mode of chemical degradation of *s*-triazines by montmorillonite. *Science* **160**, 1340–1342.
- Sakata S., Mikami N., Matsuda T., and Miyamoto J. (1986) Degradation and leaching behavior of the pyrethroid insecticide cypermethrin in soils. *J. Pestic. Sci.* 11(1), 71–79.
- Salmon A. G., Jones R. B., and Mackrodt W. C. (1981) Microsomal dechlorination of chloroethanes: structure– reactivity relationships. *Xenobiotica* 11(11), 723–734.
- Sanborn M., Cole D., Kerr K., Vakil C., Sanin L. H., and Bassil K. (2004). *Pesticides Literature Review: Systematic Review of Pesticide Human Health Effects.* The Ontario College of Family Physicians, Toronto, ON. (Downloaded from the web at http://www.ocfp.on.ca/English/OCFP/Communications/Publications/default.asp?s = 1# EnvironmentHealth on April 26, 2004.)
- Scarponi L., Perucci P., and Martinetti L. (1991) Conjugation of 2-chloroacetanilide herbicides with glutathione: role of molecular structures and of glutathione *s*-transferase enzymes. *J. Agric. Food Chem.* **39**(11), 2010–2013.
- Schellenberg K., Leuenberger C., and Schwarzenbach R. P. (1984) Sorption of chlorinated phenols by natural sediments and aquifer materials. *Environ. Sci. Technol.* 18(9), 652–657.
- Scholz N. L., Truelove N. K., French B. L., Berejikian B. A., Quinn T. P., Casillas E., and Collier T. K. (2000) Diazinon disrupts antipredator and homing behaviors in chinook salmon (*Oncorhynchus tsawytscha*). Can. J. Fish. Aquat. Sci. 57, 1911–1918.
- Schowanek D. and Verstraete W. (1991) Hydrolysis and free radial mediated degradation of phosphonates. *J. Environ. Qual.* **20**(4), 769–776.
- Schreinemachers D. M. (2000) Cancer mortality in four northern wheat-producing states. *Environ. Health Per*spect. 108(9), 873–881.
- Schwarzenbach R. P., Gschwend P. M., and Imboden D. M. (1993) *Environmental Organic Chemistry*. Wiley, New York.
- Schwarzenbach R. P., Stierli R., Lanz K., and Zeyer J. (1990) Quinone and iron porphyrin mediated reduction of nitroaromatic compounds in homogeneous aqueous solution. *Environ. Sci. Technol.* 24(10), 1566–1574.
- Schwarzenbach R. P. and Westall J. (1981) Transport of nonpolar organic compounds from surface water to groundwater: laboratory sorption studies. *Environ. Sci. Technol.* **15**(11), 1360–1367.
- Scow K. M. (1990) Rate of biodegradation. In *Handbook of Chemical Property Estimation Methods* (eds. W. J. Lyman, W. F. Reehl, and D. H. Rosenblatt). American Chemical Society, Washington, DC, pp. 9(1)–9(85).
- Shin Y.-O., Chodan J. J., and Wolcott A. R. (1970) Adsorption of DDT by soils, soil fractions, and biological materials. J. Agric. Food Chem. 18(6), 1129–1133.
- Singleton D. M. and Kochi J. K. (1967) The mechanism of reductive elimination of vic–dihalides by chromium (II). *J. Am. Chem. Soc.* **89**(25), 6547–6555.
- Sirons G. J., Frank R., and Sawyer T. (1973) Residues of atrazine, cyanazine, and their phytotoxic metabolites in a clay loam soil. *J. Agric. Food Chem.* **21**(6), 1016–1020.

- Skipper H. D., Gilmour C. M., and Furtick W. R. (1967) Microbial versus chemical degradation of atrazine in soils. Soil Sci. Soc. Am. Proc. 31(5), 653–656.
- Smith A. E. and Aubin A. J. (1993) Degradation of [14-C]amidosulfuron in aqueous buffers and in an acidic soil. *J. Agric. Food Chem.* **41**(12), 2400–2403.
- Smith G. J. (1987) Pesticide use and toxicology in relation to wildlife: organophosphorus and carbamate compounds. *US Fish Wildlife Serv. Resour. Publ.* **170**, 171.
- Smolen J. M. and Stone A. T. (1997) Divalent metal ion-catalyzed hydrolysis of phosphorothionate ester pesticides and their corresponding oxonates. *Environ. Sci. Technol.* **31**(6), 1664–1673.
- Solomon G., Ogunseitan O. A., and Kirsch J. (2000). Pesticides and Human Health: A Resource for Health Care Professionals. Physicians for Social Responsibility and Californians for Pesticide Reform. (Available online at <a href="http://www.psrla.org/documents/pesticides\_and\_human\_health.pdf">http://www.psrla.org/documents/pesticides\_and\_human\_health.pdf</a>.)
- Song L., Seeger A., and Santos-Sacchi J. (2005) On membrane motor activity and chloride flux in the outer hair cell: lessons learned from the environmental toxin tributyltin. *Biophys. J.* **88**, 2350–2362.
- Sparling D. W., Fellers G. M., and McConnell L. L. (2001) Pesticides and amphibian population declines in California, USA. *Environ. Toxicol. Chem.* 20(7), 1591–1595.
- Squillace P. J., Moran M. J., and Price C. V. (2004) VOCs in shallow groundwater in new residential/commercial areas of the United States. *Environ. Sci. Technol.* 38(20), 5327–5338.
- Squillace P. J., Scott J. C., Moran M. J., Nolan B. T., and Kolpin D. W. (2002) VOCs, pesticides, nitrate, and their mixtures in groundwater used for drinking water in the United States. *Environ. Sci. Technol.* 36(9), 1923–1930.
- Stamper D. M., Traina S. J., and Tuovinen O. H. (1997) Anaerobic transformation of alachlor, propachlor, and metolachlor with sulfide. J. Environ. Qual. 26, 488–494.
- Stamper D. M. and Tuovinen O. H. (1998) Biodegradation of the acetanilide herbicides alachlor, metolachlor, and propachlor. Crit. Rev. Microbiol. 24(1), 1–22.
- Stinson E. R. and Bromley P. T. (1991) Pesticides and Wildlife: A Guide to Reducing Impacts on Animals and their Habitat. Virginia Cooperative Extension Communications, Blaksburg, VA, 44pp.
- Strathmann T. J. and Stone A. T. (2001) Reduction of the carbamate pesticides oxamyl and methomyl by dissolved Fe<sup>II</sup> and Cu<sup>I</sup>. *Environ. Sci. Technol.* **35**(12), 2461–2469.
- Strathmann T. J. and Stone A. T. (2002a) Reduction of the pesticides oxamyl and methomyl by Fe<sup>II</sup>: effect of pH and inorganic ligands. *Environ. Sci. Technol.* **36**(4), 653–661.
- Strathmann T. J. and Stone A. T. (2002b) Reduction of oxamyl and related pesticides by Fe<sup>II</sup>: influence of organic ligands and natural organic matter. *Environ.* Sci. Technol. 36(23), 5172–5183.
- Stumm W. and Morgan J. J. (1981) Aquatic Chemistry: An Introduction Emphasizing Chemical Equilibria in Natural Waters, 2nd edn. Wiley, New York, 780pp.
- Subramaniam V. and Hoggard P. E. (1988) Metal complexes of glyphosate. *J. Agric. Food Chem.* **36**(6), 1326–1329
- Sumpter J. P. and Johnson A. C. (2005) Lessons from endocrine disruption and their application to other issues concerning trace organics in the aquatic environment. *Environ. Sci. Technol.* 39(12), 4321–4332.
- Suntio L. R., Shiu W. Y., Mackay D., Seiber J. N., and Glotfelty D. (1988) Critical review of Henry's law constants for pesticides. *Rev. Environ. Contam. Toxicol.* 103, 1–59.
- Syracuse Research Corporation (1988) *Environmental Fate Database*. Available on the World Wide Web at http://esc.syrres.com/scripts/CHFcgi.exe (accessed on 4/11/03).

Teplitsky C., Piha H., Laurila A., and Merilä J. (2005) Common pesticide increases costs of antipredator defenses in *Rana temporaria* tadpoles. *Environ. Sci. Technol.* **39**(16), 6079–6085.

- Tesoriero A. J., Löffler F. E., and Liebscher H. (2001) Fate and origin of 1,2-dichloropropane in an unconfined shallow aquifer. *Environ. Sci. Technol.* **35**(3), 455–461.
- Thelin G. P. and Gianessi L. P. (2000) Method for estimating pesticide use for county areas of the conterminous United States. *US Geol. Surv.* Open-File Report 00-250, 62pp.
- Thomas R. G. (1990a) Volatilization from water. In *Handbook of Chemical Property Estimation Methods* (eds. W. J. Lyman, W. F. Reehl, and D. H. Rosenblatt).
  American Chemical Society, Washington, DC, pp. 15(1)–15(34).
- Thomas R. G. (1990b) Volatilization from soil. In *Handbook of Chemical Property Estimation Methods* (eds. W. J. Lyman, W. F. Reehl, and D. H. Rosenblatt). American Chemical Society, Washington, DC, pp. 16(1)–16(50).
- Thompson H. M. (1996) Interactions between pesticides: a review of reported effects and their implications for wild-life risk assessment. *Ecotoxicology* **5**, 59–81.
- Thurman E. M. (1985) Organic Geochemistry of Natural Waters. Martinus Nijhoff/Dr. W. Junk, Boston, MA, 497pp.
- Tominack R. L. (2000) Herbicide formulations. *Clin. Toxicol.* **38**(2), 129–135.
- Torrents A. and Stone A. T. (1991) Hydrolysis of phenyl picolinate at the mineral/water interface. *Environ. Sci. Technol.* **25**(1), 143–149.
- Tratnyek P. G. and Macalady D. L. (1989) Abiotic reduction of nitro aromatic pesticides in anaerobic laboratory systems. *J. Agric. Food Chem.* **37**(1), 248–254.
- Unsworth J. B., Wauchope R. D., Klein A. W., Dorn E., Zeeh B., Yeh S. M., Akerblom M., Racke K. D., and Rubin B. (1999) Significance of the long range transport of pesticides in the atmosphere. *Pure Appl. Chem.* **71**(7), 1359–1383.
- United Nations Food and Agriculture Organization (2003) Database on Pesticides Consumption. United Nations Food and Agriculture Organization, Statistics Division. (Available on the world wide web at http://www.fao.org/waicent/FAOINFO/economic/pesticid.htm (accessed 4/14/03).)
- US Department of Agriculture-Agricultural Research Service (USDA/ARS) (1995) *Pesticide Properties Database.* (Available online at http://www.ars.usda.gov/Services/docs.html?docid=6433 (last update May, 1995).)
- US Environmental Protection Agency (USEPA) (1992)

  Another Look: National Survey of Pesticides in Drinking
  Water Wells, Phase II Report. USEPA, EPA 579/09-91020. Washington, DC, 166 pp. (+Appendices.)
- US Environmental Protection Agency (2002) List of inert ingredients contained in products registered for use in the United States. (Downloaded from <a href="http://www.epa.gov/opprd001/inerts/list.html">http://www.epa.gov/opprd001/inerts/list.html</a> on May 10, 2002.)
- US General Accounting Office (2001) Agricultural Pesticides: Management Improvements Needed to Further Promote Integrated Pest Management. US General Accounting Office, GAO-01-815, 31pp. (Available online at http://www.gao.gov/new.items/d01815.pdf.)
- US Geological Survey (1998) USGS Pesticide National Synthesis Project—Annual use maps. Available on the World Wide Web at URL http://ca.water.usgs.gov/pnsp/pesticide\_use\_maps/, last update March 20, 1998 (accessed November 11, 2002).
- Van Metre P. C. and Mahler B. J. (2005) Trends in hydrophobic organic contaminants in urban and reference lake sediments across the United States, 1970–2001. *Environ. Sci. Technol.* 39(15), 5567–5574.

- Van Metre P. C., Wilson J. T., Callender E., and Fuller C. C. (1998) Similar rates of decrease of persistent, hydrophobic and particle-reactive contaminants in riverine systems. *Environ. Sci. Technol.* 32(21), 3312–3317.
- Veeh R. H., Inskeep W. P., and Camper A. K. (1996) Soil depth and temperature effects on microbial degradation of 2,4-D. J. Environ. Qual. 25, 5-12.
- Vink J. P. M., Nörtershäuser P., Richter O., Diekkrüger B., and Groen K. P. (1994) Modelling the microbial breakdown of pesticides in soil using a parameter estimation technique. *Pestic. Sci.* **40**, 285–292.
- Vogel T. M., Criddle C. S., and McCarty P. L. (1987) Transformations of halogenated aliphatic compounds. *Environ. Sci. Technol.* 21(8), 722–736.
- Vogel T. M. and McCarty P. L. (1987) Abiotic and biotic transformations of 1,1,1-trichloroethane under methanogenic conditions. *Environ. Sci. Technol.* 21(12), 1208–1213.
- Vogel T. M. and Reinhard M. (1986) Reaction products and rates of disappearance of simple bromoalkanes, 1, 2-dibromopropane, and 1,2-dibromoethane in water. *Environ. Sci. Technol.* 20(10), 992–997.
- Voudrias E. A. and Reinhard M. (1986) Abiotic organic reactions at mineral surfaces. In *Geochemical Processes* at *Mineral Surfaces* (eds. J. A. Davis and K. F. Hayes), ACS Symp. Ser. American Chemical Society, Washington, DC, vol. 323, pp. 462–486.
- Wade R. S. and Castro C. E. (1973) Oxidation of iron(II) porphyrins by alkyl halides. J. Am. Chem. Soc. 95(1), 226–230.
- Walker A. (1974) A simulation model for prediction of herbicide persistence. J. Environ. Qual. 3(4), 396–401.
- Walker A. (1987) Herbicide persistence in soil. *Rev. Weed Sci.* 3, 1–17.
- Walraevens R., Trouillet P., and Devos A. (1974) Basic elimination of HCl from chlorinated ethanes. *Int. J. Chem. Kinet.* VI, 777–786.
- Walse S. S., Morgan S. L., Kong L., and Ferry J. L. (2004) Role of dissolved organic matter, nitrate, and bicarbonate in the photolysis of aqueous fipronil. *Environ. Sci. Technol.* **38**(14), 3908–3915.
- Walse S. S., Shimizu K. D., and Ferry J. L. (2002) Surfacecatalyzed transformations of aqueous endosulfan. *Environ. Sci. Technol.* 36(22), 4846–4853.
- Wan H. B., Wong M. K., and Mok C. Y. (1994) Mercury (II) ion-promoted hydrolysis of some organophosphorus pesticides. *Pestic. Sci.* **42**, 93–99.
- Wang S. and Arnold W. A. (2003) Abiotic reduction of dinitroaniline herbicides. Water Res. 37, 4191–4201.
- Wang Q., Gan J., Papiernik S. K., and Yates S. R. (2000) Transformation and detoxification of halogenated fumigants by ammonium thiosulfate. *Environ. Sci. Technol.* 34(17), 3717–3721.
- Wang W., Liszewski M., Buchmiller R., and Cherryholmes K. (1995) Occurrence of active and inactive herbicide ingredients at selected sites in Iowa. Water Air Soil Pollut. 83, 21–35.
- Wania F. (2003) Assessing the potential of persistent organic chemicals for long-range transport and accumulation in polar regions. *Environ. Sci. Technol.* 37(7), 1344–1351.
- Washington J. W. (1995) Hydrolysis rates of dissolved volatile organic compounds: principles, temperature effects, and literature review. *Ground Water* **33**(3), 415–424.
- Watson J. R. (1977) Seasonal variation in the biodegradation of 2,4-D in river water. *Water Res.* 11, 153–157.
- Wauchope R. D. (1978) The pesticide content of surface water draining from agricultural fields—a review. J. Environ. Qual. 7(4), 459–472.

- Weber J. B. (1990) Behavior of dinitroaniline herbicides in soils. *Weed Technol.* **4**, 394–406.
- Wei J., Furrer G., Kaufmann S., and Schulin R. (2001) Influence of clay minerals on the hydrolysis of carbamate pesticides. *Environ. Sci. Technol.* **35**(11), 2226–2232.
- Wei J., Furrer G., and Schulin R. (2000) Kinetics of carbosulfan degradation in the aqueous phase in the presence of a cosolvent. *J. Environ. Qual.* **29**, 1481–1487.
- Weintraub R. A., Jex G. W., and Moye H. A. (1986) Chemical and microbial degradation of 1,2-dibromoethane (EDB) in Florida ground water, soil, and sludge. In *Evaluation of Pesticides in Ground Water* (eds. W. Y. Garner, R. C. Honeycutt, and H. N. Nigg), ACS Symp. Ser. American Chemical Society, Washington, DC, vol. 315, pp. 294–310.
- Widmer S. K. and Spalding R. F. (1996) Assessment of herbicide transport and persistence in groundwater: a review. In *Herbicide Metabolites in Surface Water and Groundwater* (eds. M. T. Meyer and E. M. Thurman), ACS Symp. Ser. American Chemical Society, Washington, DC, vol. 630, pp. 271–287.
- William R. D., Burrill L. C., Ball D., Miller T. L., Parker R., Al-Khatib K., Callihan R. H., Eberlein C., and Morishita D. W. (1995) Pacific Northwest Weed Control Handbook 1995. Oregon State University Extension Service, Corvallis, OR, 358pp.
- Winrow C. J., Hemming M. L., Allen D. M., Quistad G. B., Casida J. E., and Barlow C. (2003) Loss of neuropathy target esterase in mice links organophosphate exposure to hyperactivity. *Nat. Genet.* 33, 477–485.
- Wolfe N. L., Kitchens B. E., Macalady D. L., and Grundl T. J. (1986) Physical and chemical factors that influence the anaerobic degradation of methyl parathion in sediment systems. *Environ. Toxicol. Chem.* 5, 1019–1026.
- Wolfe N. L. and Macalady D. L. (1992) New perspectives in aquatic redox chemistry: abiotic transformations of pollutants in groundwater and sediments. *J. Contam. Hydrol.* **9**(1–2), 17–34.
- Wolfe N. L., Paris D. F., Steen W. C., and Baughman G. L. (1980) Correlation of microbial degradation rates with chemical structure. *Environ. Sci. Technol.* 14(9), 1143–1144.
- Wolfe N. L., Zepp R. G., and Paris D. F. (1978) Use of structure–reactivity relationships to estimate hydrolytic persistence of carbamate pesticides. *Water Res.* 12, 561–563.
- Wong C. S., Capel P. D., and Nowell L. H. (2001) National-scale, field-based evaluation of the biota-sediment accumulation factor model. *Environ. Sci. Technol.* 35(9), 1709–1715.
- Wong C. S., Lau F., Clark M., Mabury S. A., and Muir D. C. G. (2002) Rainbow trout (*Oncorhynchus mykiss*) can eliminate chiral organochlorine compounds enantioselectively. *Environ. Sci. Technol.* 36(6), 1257–1262.
- Woodrow J. E., Seiber J. N., and Baker L. W. (1997) Correlation techniques for estimating pesticide volatilization flux and downwind concentrations. *Environ. Sci. Technol.* 31(2), 523–529.
- Wu J. and Nofziger D. L. (1999) Incorporating temperature effects on pesticide degradation into a management model. *J. Environ. Qual.* **28**, 92–100.
- Xu J. M., Gan J., Papiernik S. K., Becker J. O., and Yates S. R. (2003) Incorporation of fumigants into soil organic matter. *Environ. Sci. Technol.* 37(7), 1288–1291.
- Zepp R. G. (1988) Sunlight-Induced Oxidation and Reduction of Organic Xenobiotics in Water. EPA/600/ D-88/033. US Environmental Protection Agency Office of Research and Development, Athens, GA, 26pp.

- Zepp R. G., Schlotzhauer P. F., Simmons M. S., Miller G.
  C., Baughman G. L., and Wolfe N. L. (1984) Dynamics of pollutant photoreactions in the hydrosphere. *Fresenius Z. Anal. Chem.* 319, 119–125.
- Zepp R. G. and Wolfe N. L. (1987) Abiotic transformation of organic chemicals at the particle-water interface. In *Aquatic Surface Chemistry: Chemical Processes at the Particle-Water Interface* (ed. W. Stumm). Wiley, New York, pp. 423–455.
- Zepp R. G., Wolfe N. L., Gordon J. A., and Baughman G. L. (1975) Dynamics of 2,4-D esters in surface waters—hydrolysis, photolysis, and vaporization. *Environ. Sci. Technol.* **9**(13), 1144–1149.
- Zhang W., Bouwer E. J., and Ball W. P. (1998) Bioavailability of hydrophobic organic contaminants: effects and implications of sorption-related mass transfer on bioremediation. *Ground Water Mon. Remed.* **18**(1), 126–138.